

P

# Draft Annual Accounts 2024/25

www.orkney.gov.uk

# Contents

Management Commentary	1
Statement of Responsibilities for the Annual Accounts	19
Annual Governance Statement	21
Remuneration Report	37
Statements	
Movement in Reserves Statement	44
Comprehensive Income and Expenditure Statement	45
Balance Sheet as at 31 March 2025	46
Cash Flow Statement	47
Notes	49
Notes to the Core Financial Statements	49
Note 1 Summary of Significant Accounting Policies	49
Note 2 Accounting Standards Issued but not yet adopted	61
Note 3 Critical Judgements in Applying Accounting Policies	61
Note 4 Assumptions made about the Future	61
Note 5 Material Items of Income and Expenditure	63
Note 6 Events after the Balance Sheet Date	63
Note 7 Expenditure and Funding Analysis	63
Note 8 Adjustment between Accounting Basis and Funding Basis	68
Note 9 Transfer to or from General Fund Earmarked Balances and Other Reserves	70
Note 10 Other Operating Expenditure	72
Note 11 Financing and Investment Income and Expenditure	72
Note 12 Taxation and Non-specific Grant Income	72
Note 13 Property, Plant and Equipment	74
Note 14 Investment Properties	77
Note 15 Financial Instruments	77
Note 16 Inventories	81
Note 17 Short-term Debtors	82
Note 18 Cash and Cash Equivalents	82

Note 19 Assets Held for Sale	82
Note 20 Short-term Creditors	82
Note 21 Provisions	83
Note 22 Reserves	83
Note 23 Trading Operations	87
Note 24 Agency Services	
Note 25 External Audit Costs	87
Note 26 Capital Grant Receipts in Advance	87
Note 27 Related Parties	
Note 28 Capital Expenditure and Capital Financing	
Note 29 Leases	91
Note 30 Impairment Losses	
Note 31 Capitalisation of Borrowing Costs	
Note 32 Pension Schemes Accounted as Defined Contribution Schemes	
Note 33 Defined Benefit Pension Schemes	
Note 34 Contingent Liabilities	
Note 35 Nature and Extent of Risks Arising from Financial Instruments	
Note 36 Charitable and Non-Charitable Trust Funds	102
Note 37 Common Good Fund	
Housing Revenue Account	
Council Tax Income Account	
Non-Domestic Rates Account	110
Harbour Authority Account	111
UHI Orkney Account	114
Group Accounts	116
Glossary of Terms	130

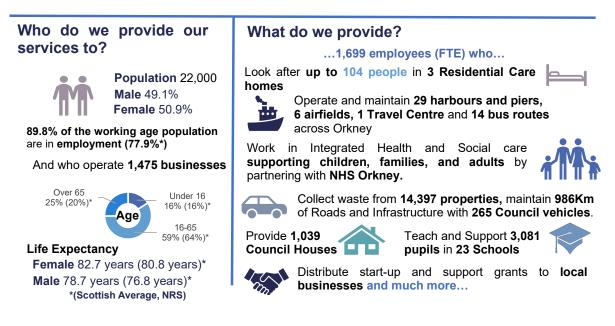
Orkney Islands

# **Management Commentary**

The Management Commentary is intended to assist users in understanding the objectives and strategy of Orkney Islands Council, whilst demonstrating the stewardship of the public funds that support its mission and strategic priorities. It also provides a review of its business and financial performance throughout the year, summarising the position of the Council at the end of March 2025. It outlines the principal risks and uncertainties facing the Council and assesses the potential impact of those risks on future developments and performance. The financial position of the wider Council group is also presented, with the format and content of the Accounts prepared in accordance with the Code of Practice on Local Authority Accounting in the United Kingdom.

# **Orkney Islands Council**

Orkney Islands Council is the smallest local authority in Scotland. Established in 1975, the Council was one of the 3 original all-purpose island local authorities in Scotland. Around half of the population live in the main towns of Kirkwall and Stromness, with the remainder in largely rural and islands situations, giving rise to further cost implications associated with the provision of public services.



# **Council Structure**

During 2024/25, the Council was structured into 5 main Directorates led by Chief Executive, Oliver Reid, who is responsible for ensuring the Council delivers its services efficiently and effectively to the residents of Orkney. The Corporate Director of Strategy, Performance and Business Solutions left Orkney Islands Council on 11 March 2025 and was not replaced. The teams working within this Service were managed across the other directorates on an interim basis.



# **Council Mission and Strategic Priorities**

#### What are we aiming to achieve for Orkney?

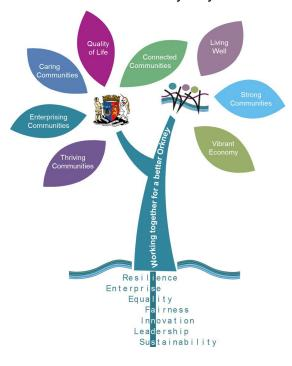
#### The Orkney Partnership

The Council works alongside four other lead agencies in Orkney to maintain and deliver Orkney's Community Plan. The Council, NHS



The Orkney Partnership Working together for a better Orkney

Orkney, Highlands and Islands Enterprise (HIE), Police Scotland and Scottish Fire and Rescue Service all have a statutory duty to facilitate community planning. This group works in partnership with



a network of other public, private and third sector agencies across Orkney with the shared mission of "Working together for a better Orkney".

The aim of Community Planning is to achieve better outcomes than would otherwise be achieved if they each worked separately. The Council supports the long-term ambitions of the Partnership by sharing both its mission and values, and by aligning the Council's five priorities in the Council Plan with those of the Partnership's three priorities.

The Community Plan, incorporating the Local Outcomes Improvement Plan, can be found at the following link: <u>Orkney Community Plan 2023-2030</u> incorporating the LOIP (orkneycommunities.co.uk)

#### The Council Plan

Our strategic plan for 2023 to 2028 focuses on growing Orkney's economy, strengthening its communities and developing local infrastructure over the next five years.

The 'Council Plan 2023 – 2028' sets out the key priorities for the Council over the next five years as well as the actions and projects that will need to be completed to meet those.

The priorities were developed following feedback from the public, as well as reflecting national priorities set by both the Scottish and UK Governments, the core services which the Council provides day to day and new duties arising from recent legislation.

Progress on the approved plan is reported to Councillors every six months, with the actions attached to each priority subject to review depending on the changing political and financial landscapes affecting the work and resources of the Council.

The Strategic Priorities of the current Council plan are shown below:

Growing our economy	<ul> <li>Reduce poverty and disadvantage and minimise the effects of the cost- of-living crisis.</li> <li>Create favourable conditions for sustainable economic growth.</li> <li>Work towards becoming net zero.</li> </ul>
Strengthening our communities	<ul> <li>Support communities to develop local solutions and deliver what is important to them.</li> <li>Establish the highest standards of public support and protection.</li> <li>Widen access to opportunities for better learning, achievement and wellbeing.</li> </ul>
Developing our infrastructure	<ul> <li>Invest in homes, supporting choice, inclusion and economic growth.</li> <li>Remove barriers to digital connectivity and vital transport.</li> <li>Invest in projects that further our economic ambitions.</li> </ul>
Transforming our council	<ul> <li>Develop ways of working that put people at the heart of what we do.</li> <li>Establish a culture that motivates staff to do the right things at the right time.</li> <li>Develop business approaches that are fit for purpose and give people direct access to services whereever possible.</li> </ul>

The full Council Plan which details the Council's top priorities and projects to achieve them can be found at the following link: <u>Council Plan 2023-2028 (orkney.gov.uk)</u>.

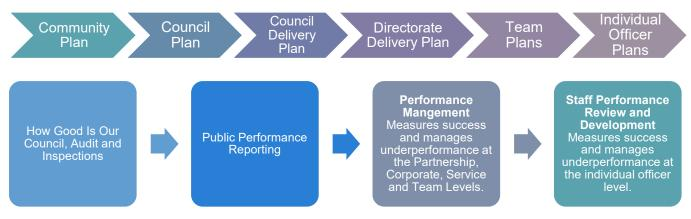
Underpinning all of our plans is the Council's commitment to combat climate change, having joined other councils in declaring a climate emergency in 2019. The opportunity to grow our green and blue economies with land and sea-based renewable energy projects will give Orkney a head-start in the race to net zero, reducing energy use whilst simultaneously boosting employment. We will update the Council's own estate to reduce our carbon footprint, improve the energy efficiency of our social housing and facilitate affordable measures to upgrade cold homes and combat fuel poverty.

Reflecting this priority focus, Climate Change was included as a core underlying principle in The Council's 5-year plan, released for public consultation in 2023. The Council is also continuing to manage and report on its own carbon emissions. Along with other Councils, our annual returns in line with the Scottish Government's guidelines, will be made publicly available on the appropriate web page: <a href="https://sustainablescotlandnetwork.org/reports/orkney-islands-council">https://sustainablescotlandnetwork.org/reports/orkney-islands-council</a>

#### How do we achieve the objectives?

The Council has an integrated Strategic Planning and Performance Framework which specifies the roles, responsibilities, systems and processes that enable the Council to meet its strategic priorities as described above. The Framework helps to ensure that the planned outcomes in the Council Plan are directly aligned to the performance measures that monitor its progress.

The following diagram illustrates how the Council's objectives are met, in respect of both the Community and Council Plan, through integrating plans, strategies and performance measures down to individual officer level.



The Council Delivery Plan is the mechanism which acts to guide the work of services responsible for the delivery of the Council's priorities over the remaining years of the Council Plan. The Delivery Plan includes key actions and projects supporting the 25 priorities under the Council's four strategic priority themes.

## Looking back over 2024/25

Financial year 2024/25 has continued to be challenging for Orkney with the Cost-of-Living Crisis continuing to affect many in our local community and the budget settlement failing to deliver real terms growth. Council Tax levels for 2024/25 were frozen at 2023/24 levels following a last-minute agreement from the Scottish Government to provide increased funding to cover the resultant reduction in income. Work to identify, progress and develop future budget savings and efficiencies continued during 2024/25 following the budget setting process in February 2024, where it was agreed to fund the gap between the cost of delivering services and available resources by utilising a £20M draw from the Strategic Reserve Fund.

The Council received a further award of £218,000 from the Islands Cost Crisis Emergency Fund and this was distributed by the Orkney Partnership's Cost of Living Taskforce to meet the needs of those who need it most. The funding award was fully spent during 2024/25 and some of the activities to benefit from this funding including, amongst other things, Age Scotland for winter fuel payments to older people, food vouchers and debt relief administered through the third sector, contributions towards the "every child deserves a Christmas" grant scheme and holiday provision of free school meals.

Recruitment continues to be an issue across Orkney with firms, sectors and services competing for the same staff. As a result, the Council has been reliant on agency staff, particularly in Social Services. The agency staff are critical to the continued delivery of safe services, but costs associated with agency staff outstrip the budgets and have significantly contributed to the Council's financial over spend position, with agency costs for social care costing in the region of £5.8M. During 2024/25 the Council introduced an initiative to recruit to the care workforce by launching the "Golden Hello" scheme which offered those taking on social care roles in specific settings a one-off financial payment of £2,000 and the "refer a friend" scheme to encourage existing employees of the Council to recommend a career in social care, with the referrer receiving £750 if that person successfully applied and remained in the role for three months.

After 23 years with Orkney Islands Council, Karen Greaves, Corporate Director of Strategy, Performance and Business Solutions left to take up the post of Chief Executive at Moray Council in March 2025. Following consideration, a decision was taken to not replace this post and for the Council to move to a 4-directorate structure, rather than 5. The details of the proposed new structure required consideration, consultation and approval by the Members, so an interim organisational arrangement was put in place until April 2025.

# **Highlights**

Ferry replacement funding remains at the forefront of the Council's ambitions and the Ferries Taskforce, established in December 2022, continued to meet during 2024/25. The Council was pleased to receive £3M of additional funding from the Scottish Government during the year to support the continued development of a business case for ferry fleet replacement and towards the cost of the ZEVI electric ferry trial. This shows a firm commitment from the Scottish Government and Transport Scotland to work with the Council to develop plans for ferry replacement.

On 20 February 2025, the Council approved a capital project to develop and operate their first Community Wind Farm at Quanterness in St Ola. This project will see the development of 6 turbines at Quanterness at a cost of £50.4M, is estimated to generate average annual profit of £3.3M over 25 years, generating a new sustainable income stream for the Council. The Council's commitment to developing Community Wind Farms was a trigger for the new interconnector from Orkney to Caithness which will enable Orkney to harness its renewable energy potential, contributing to the UK's broader goals of increasing renewable energy production and reducing carbon emissions, furthering wider economic benefits for Orkney as a whole.

During financial year 2024/25 Orkney Islands Council's Housing Service took ownership of 14 newly completed houses at Carness and 4 at Moar Drive, developed by the Council through its capital programme. In addition to that, the Council purchased further 14 houses from the open market, enabling a total of 32 new local authority houses to become tenanted over the last 12 months.

In March 2024 Orkney was awarded £20M over 10 years through the Long-term Plan for Towns, by the Westminster Government. The General Election took place in May 2024, and Labour became the new party in power at Westminster, meaning there was some uncertainty on the funding Orkney had been awarded and a pause was required while the outcome of the Autumn budget statement was known. It was therefore very good, to receive notification from the UK Government in December 2024, that the £20M funding would be retained and reformed into a new regeneration programme, with confirmation the funding allocation can be used for the whole of Orkney, not just Kirkwall. The Orkney Towns Board are continuing work to identify the projects for development using this funding award, with the first delivery grant funding becoming available in financial year 2026/27.

### **Finance and Performance**

Financial information is a key part of the Council's Strategic Planning and Performance Framework with Council Services' financial performance regularly reported to members and the respective Committees. In reviewing the financial performance of the Council, the trading activities including the Housing Revenue Account, Harbour Authority including Strategic Reserve Fund, and UHI Orkney all need to be recognised in addition to that of General Fund Services.

The Strategic Reserve Fund, held as part of the Harbour Authority Account, has been applied to supplement the General Fund services as part of an agreed medium-term financial strategy. For the financial year 2024/25 it was agreed that £20.000M from the Strategic Reserve Fund be used as a funding source to supplement the General Fund Services revenue budget. The purpose and strategy of the Strategic Reserve Fund is detailed under the Harbour Authority Account section.

## **Revenue Expenditure**

#### **General Fund**

Day-to-day income and expenditure on service provision is accounted for in the Comprehensive Income and Expenditure Statement (CIES) which includes all activities associated with the General Fund Services, the Housing Revenue Account and Harbour Authority.

The revenue outturn position will be reported to the Policy & Resources Committee on 23 September 2025.

The following table shows the linkage between the budget figures reported to committee and the figures in the Annual Accounts.

Note 7 provides a reconciliation of the £5.160M of accounting adjustments that are made to the net expenditure chargeable to the Fund Balances to arrive at the amounts in the CIES.

	General Fund Outturn				Annual A	Accounts	
2024-2025	Approved Budget £000	Budget movements throughout the financial year £000	Revised Budget £000	Actual Net Expenditure £000	Variance £000	Accounting Adjustments £000	Net Expenditure per the Annual Accounts £000
Education	46,463	1,984	48,448	48,888	440	6,769	55,657
Cultural and Recreation	4,993	326	5,319	5,190	(129)	2,425	7,615
Orkney Health & Care	28,698	665	29,363	32,919	3,556	2,465	35,384
Roads and Transportation	11,242	186	11,428	12,748	1,320	1,364	14,112
Environmental Services	4,309	88	4,397	4,740	343	678	5,418
Other Services	16,598	(365)	16,232	11,707	(4,525)	4,432	16,139
Housing Revenue Account	(560)	560	0	221	221	818	1,039
Harbour Authority	(1,921)	1,921	0	(2,077)	(2,077)	(921)	(2,998)
Non-Distributed Cost	0	0	0	0	0	308	308
Net Cost of Service	109,822	5,365	115,187	114,336	(851)	18,338	132,674
Other Income and Expenditure	(129,522)	15,075	(114,448)	(99,264)	15,184	(13,924)	(113,188)
Deficit/(Surplus) For Year	(19,700)	20,440	739	(15,072)	(14,333)	4,414	19,486

#### Explanations of major spend and variances throughout the year

**Orkney Health & Care** – The continuation of recruitment pressures has resulted in the ongoing requirement to use agency staff to cover essential posts, which costs a premium.

**Roads and Transport –** Winter maintenance costs, surface treatment and patching for 2024/25 were high. Annual costs of maintaining airfield runways and general infrastructure are also high.

**Other Services –** Underspend on loan charges due to slippage on the planned delivery of the capital programme and the current programme of approved projects nearing completion. Increased interest on revenue balances.

#### Principal sources of finance

Savings



As government funding continues to reduce in real terms, the Council recognises the financial challenges that come with the ongoing reduction in resources. The graph below shows the level of savings that Orkney Islands Council has delivered over the last five years and also the contributions taken from the Strategic Reserve Fund over the same period.



Within the 2023/24 budget setting process there was un-committed balances of £9.2M which was utilised for one year only, however as these balances were fully utilised in 2023/24, this has led to an increase in the draw on the Strategic Reserve Fund for 2024/25.

In 2024/25 each service was allocated savings targets which it was recommended would form part of their budget, and budget monitoring. Each Directorate has a Directorate Delivery Plan (DDP), within which the efficiency savings identified by services during the 2024/25 budget setting process which should form the starting point for the detailed operational service plans, recommended by the Accounts Commission Best Value report, to put finances on a more sustainable footing. The implementation of the financial action plans will assist services in meeting their savings targets. Services will be required to build on and develop full recovery plans to meet savings targets which amount to £9.0M over the three-year period 2025/26 to 2027/28. Where Directorates have not achieved their 2025/26 savings targets, service budget savings and/or income targets require to be reviewed for 2026/27 and 2027/28.

The 2025/26 budget includes a contribution from reserves of £18.431M to ensure a balanced budget. The medium-term financial strategy for the period 2025/26 to 2029/30 highlights that a growing contribution from reserves to meet in-year service costs is no longer sustainable, and baseline budgets need to return closer to funding levels. The indicative budget forecasts estimate a funding gap of £29.4M by 2030/31 without corrective action. Within the Council's Long Term Financial Plan for the period 2018 to 2030 it stated that the Council would face a best-case scenario cumulative funding gap of £23.6M over this period, with a worst-case scenario of £145.6M, with the most likely scenario at £65.7M. This included a planning assumption that the financial contributions from the Strategic Reserve Fund will be maintained over this period.

However, these, now already historical, projections only serve to illustrate that the Council faces a significant challenge over the next five years in matching the level of expenditure to the available resources. The Council's Long-Term Financial Plan require updating to reflect recent performance, current assumptions, efficiency targets, and Strategic Reserve Fund draws.

### Reserves

Use of the Council's Reserves is an important component in assessing the Council's ability to deliver effective services, as they support financial stability and provide flexibility to assist in the delivery of change and transformation. Within the Council's useable reserves, there are both uncommitted and earmarked reserves, with uncommitted reserves held to ensure the Council can manage any

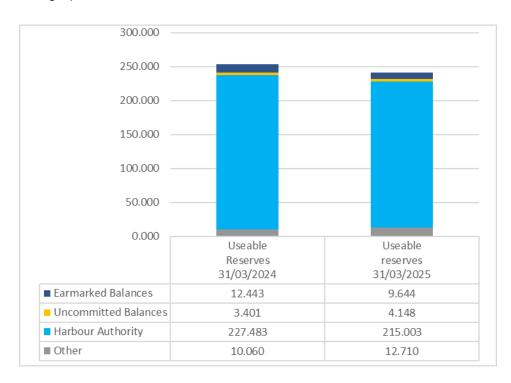
unexpected financial demands without disrupting delivery of Council services. The existing policy is to make a substantial financial contribution from the Strategic Reserve Fund each year to maintain the level of Council services currently provide, while keeping the Council Tax on or below the national average for all Scottish local authorities.

The Movement in Reserves statement shows an overall net decrease of £11.882M in usable reserves.

The Council's Reserves Strategy review set a target for the unearmarked General Fund balances at 2% of budgeted expenditure for 2025/26.

As inflationary pressures built up throughout financial year 2024/25, it was felt prudent to continue to put on hold the practice of accelerating debt repayments, with no additional funds available to provide the additional flexibility needed to manage these recurring pressures going forward. This also in part recognised the effect that recurring slippage on the capital programme has had on the Council's capital financing requirement.

Full details of the Council's Movement in Reserves are shown in Note 22 Reserves.



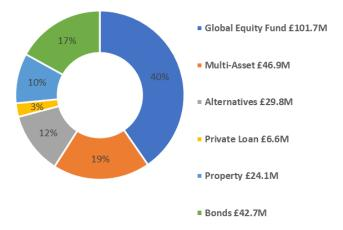
The graph below summarises the Movements on the Reserves for 2024/25:

#### Harbour Authority Account

The Harbour Authority Account is made up of three separate ring-fenced operations under Miscellaneous Pier and Harbours, Scapa Flow Oil Port and the Strategic Reserve Fund. Overall, the Harbour Authority generated a gain of  $\pounds 2.999M$ , from various harbour activities due to an increase in ship to ship transfers and increased fees. Investment activities through the Strategic Reserve Fund returned a gain of  $\pounds 2.400M$  for the year and after netting off grants and other investment expenditure there was an overall gain on the Harbour Authority Account of  $\pounds 5.541M$ .

Investment activities include externally managed fund investments plus a range of local investments in the form of property, direct investment and loans to businesses.

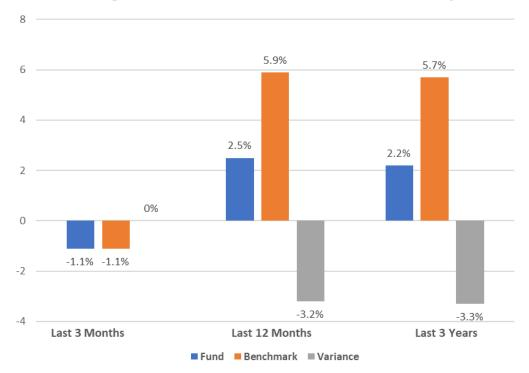
Financial assets include the following externally managed investments, held as part of the Strategic Reserve Fund on the Harbour Authority Account:



The Council aims to achieve the optimum return on its investments commensurate with proper levels of security and liquidity. The risk appetite of this Council is low in order to give priority to security of its investments. This is in keeping with the nature of the Council's Strategic Reserve Fund, which is to provide for the benefit of Orkney and its inhabitants, whilst having regard to the Fund's long-term commitments in terms of the decline and decommissioning of the Flotta Oil Terminal in the future.

The prime objective for the managed fund investments is to maintain or increase their value in real terms over time, after allowing for disbursements or spending commitments on the Strategic Reserve Fund. To achieve this, external fund managers are incentivised to outperform the benchmarks for their respective mandates, in order to meet the targets, set by the Council.

The performance of the Strategic Reserve Fund externally managed fund investments is measured against a range of indices reflecting the weighting or concentration of individual asset classes within the approved investment strategy with a target to outperform the aggregate benchmark over a rolling 3-year period. The following table indicates how managed fund investments have collectively performed relative to benchmark as at 31 March 2025:



#### Managed Funds Investment - Performance summary

Strategic Reserve Fund managed fund investments decreased to a total of £251.894M, which after allowing for transfer or cash outflows, represented a gain of 2.5% on the year, with further analysis provided at Note 15.

After allowing for amounts required by statute and non-statutory proper accounting practice, including the use of reserves during the year, which included net contributions of £20.635M to support General Fund services, the net effect has been a decrease of £12.480M on the Harbour Authority Account Reserves for the year.

#### Housing Revenue Account (HRA)

The HRA returned a loss on its operations of £1.039M which can largely be attributed to the depreciation of housing stock during the current year of £2.325M (£2.477M for 2023/24). After allowing for accounting for fixed assets and employee pension benefits, accelerated debt repayment and transfers to/from Reserves, the HRA achieved a deficit position of £0.220M for the year resulting in a reserve balance of £0.583M as at 31 March 2025 (£0.803M as at 31 March 2024).

#### **UHI Orkney**

The range of higher and further educational activities provided by UHI Orkney returned a deficit of  $\pm 1.472$ M for the year (deficit of  $\pm 0.832$ M for 2023/24). A large proportion of this accounting deficit can be attributed directly to being unable to achieve external funding to supplement core Scottish Funding Council support. On a funding basis, the net effect of UHI Orkney's activities resulted in a deficit of  $\pm 0.860$ M for the year resulting in a fund liability of  $\pm 1.415$ M as at 31 March 2025 ( $\pm 0.555$ M as at 31 March 2024).

#### **Orkney Integration Joint Board**

The Orkney Integration Joint Board (OIJB) was established as a body corporate by order of Scottish Ministers with effect from 6 February 2016. The main purpose of the OIJB is to plan, resource and oversee the delivery of high-quality health and social care services for and with the people of Orkney. The Council and the NHS are jointly accountable for the delivery of services by the OIJB.

The OIJB is included as a joint venture within the Group Accounts on the basis that the parties have joint equal rights to the net assets. A comprehensive review of the Integration Scheme was undertaken which was approved by NHS Orkney and Orkney Islands Council. The revised Integration Scheme was approved by Scottish Government in May 2022.

# **Capital Expenditure**

Capital expenditure represents money spent by the Council for buying, upgrading or improving assets such as buildings and roads. The Council receives the benefit from capital expenditure over a period exceeding one year, and the expenditure is financed and accounted for over the useful life of the assets. Further details, including the comparative figures are provided in Note 28.

#### £17.179M Actual capital expenditure incurred in 2024/25

# **£0.296M** Underspend due to expenditure not meeting the profile assumed in the capital programme

#### Projects with the largest capital spend in 2024/25:

	Investing in Education £2.066	M	Investing in Roads, Transport and Infrastructure £5.265M		
	Investing in Housing £2.994M	ŕŤŧ	Investing in Social Care £3.807M		
	Investing in Plant and Vehicle £1.356M		Investing in IT £0.481M		
	Investing in Community and Recreation £1.070M		Other £0.140M		
Funding of t	he Capital Programme:				
£4.900M Ger	neral Capital Grant	£5.127M Borrowing	l i i i i i i i i i i i i i i i i i i i		
£3.882M Specific Grants		£2.013M Funded from Revenue Contributions			
£1.013M Oth	er Capital Grants	£0.244M Capital Receipts			

It has been recognised that in setting an ambitious capital programme in previous years, it was not deliverable due to weaknesses in the forward planning process, which resulted in a significant amount of capital programme slippage. Slippage is defined as capital projects which have not progressed in accordance with provisions made within the capital programme, which has been further compounded during the last few financial years by reduced capacity within the construction industry, material shortages and delays with the delivery of plant and vehicles. Although there can be positive consequences of slippage this is recognised as a weakness on the basis that these delays are likely to result in higher costs for the Council to deliver the approved capital programme.

The position as at 31 March 2025 has been greatly improved due to the decision taken at Policy and Resources Committee on 18 June 2024 to remove projects which were not progressing and where no contractual commitment existed.

# Performance against Prudential Framework Indicators

The Prudential Code for Capital Finance in Local Authorities allows greater local flexibility for investment decisions that are informed and supported by a suite of performance indicators. The indicators for 2024/25 were approved by Council on 11 March 2024. The Council's overall performance against these indicators provides a firm basis for the monitoring and control of capital investment and borrowing and for determining that it is prudent, affordable, and financially sustainable.

The key performance indicators are:

Prudential Indicator	Original	Actuals	Commentary
	Limit		
Approved limit for capital expenditure	£19.254M	£17.179M	The maximum that the Council may spend on capital investments during the year.
Capital financing requirement	(£1.612M)	£3.458M	The Council's aggregate capital expenditure that is yet to be financed.
Aggregate external debt as at 31 March 2025		£50.000M	
Operational boundary	£75.000M		The upper limit for the aggregate external borrowing need.
Authorised limit	£85.000M		The upper limit of aggregate external borrowing that is affordable and prudent.

### **Treasury Management**

The borrowing strategy is prepared in accordance with the Code of Practice on Treasury Management in Local Authorities and with the Council utilising a borrowing facility from the Public Works Loan Board (PWLB).

Following on from the PWLB Consultation in July 2020, HM Treasury has published revised lending terms which restricts the use of PWLB funds, by disallowing councils use of the funds as a means to purchase investment assets primarily for yield. These new restrictions also extend further to ensure that no lending to councils will be approved if there is the intent to buy assets for yield in the capital plans. As a result of these changes to lending terms, the Council may face additional challenges in securing borrowing for future capital projects.

The Council's Treasury Management Strategy is recommended by the Policy and Resources Committee and ensures that decisions are scrutinised sufficiently to mitigate potential risk. This can be found at the following link: <u>Treasury Management Strategy</u>

# **Balance Sheet**

The Balance Sheet represents a snapshot of Orkney Islands Council's overall financial position as at 31 March 2025. It brings together the year-end balances of all the Council's accounts and presents money owed to and by the Council, assets owned and the reserves at the Council's disposal.



In financial terms, the Council remains in good health, with its net worth increasing from £825.766M to £865.580M for the financial year to 31 March 2025, being an increase of £39.814M or 4.82%.

#### Explanation of the main changes to the Council's Balance Sheet

**Long term assets –** The increase reflects the reduction in the long-term pension fund liabilities and revaluation of fixed assets

**Current assets –** The decrease is mainly due to a reduction in the value of the externally managed investments of the Strategic Reserve Fund.

**Long term liabilities –** The increase in long term liabilities reflects the inflationary increase applied to the Flotta decommissioning provision.

**Current liabilities –** The increase in current liabilities reflects debt due to be repaid in the next twelve months.

**Usable Reserves –** The decreases on usable reserves can be attributed to the losses on the Strategic Reserve Fund, and a reduction on earmarked reserves.

**Unusable Reserves –** The increase on unusable reserves can be attributed to the revaluation gain on the pension asset and the revaluation gains on fixed assets.

# **Details of Assets and Liabilities**

#### Assets: £809.339M



## **Key Financial Ratios**

The Chartered Institute of Public Finance and Accountancy (CIPFA) Directors of Finance Section recommends that certain "financial ratios" are included in the Management Commentary to assist the reader to assess the performance of the Council over the financial year and the affordability of its ongoing commitments. The following table provides details of those indicators with an explanation of each, grouped into CIPFA categories for the various areas of financial activity.

Financial Indicator	2023-24	2024-25	Commentary
Reserves			
Uncommitted General Fund reserve as a proportion of Annual Budgeted Net Expenditure	3.2%	3.7%	This reflects the level of funding available to manage financial risk/unplanned expenditure and 2024/25 budget requirements and is considered sufficient.
Increase/(Decrease) in the Uncommitted General Fund Balance	(8.055M)	0.746M	Reflects the review of the Councils Uncommitted General Fund Reserve.

Financial Indicator	2023-24	2024-25	Commentary
Council Tax			
In-year Collection Rate	98.4%	95.9%	Reflects the Council's effectiveness in collection of Council Tax debt and financial management.
Ratio of Council Tax Income to Overall Level of Funding	11.3%	10.7%	Reflects the Council's capacity to vary expenditure by raising Council Tax income, a principle source of finance within the Local Authority control.
Financial Management			
Actual Outturn Compared to Budgeted Expenditure	101.2%	100.9%	How closely expenditure compares to the budget is a reflection of the effectiveness of
Actual Contribution to/(from) Unallocated General Fund Balance compared to Budget	7.7%	(0.4)	financial management. The indicator is based on the format of budget monitoring as reported throughout the year.
Debt/Long-term Borrowing			
Ratio of Financing Cost to Net Revenue Stream: General Fund HRA	0.5% 19.9%	3.6% 55.2%	These two ratios indicate the scale of financing costs compared with the level of funding available to the Council.

## **Group Accounts**

In accordance with the Code of Practice on Local Authority Accounting in the United Kingdom the Council has prepared Group Accounts to reflect its interests in subsidiaries, associates and joint ventures. The Council has identified 2 "subsidiary" entities where the Council has a "controlling interest", as follows: Orkney Ferries Limited and the Pickaquoy Centre Trust.

The Council has also included the results of Hammars Hill Energy Limited as an "associate", as the Council holds 28% of voting rights which is considered a "significant influence".

The Orkney Integration Joint Board is included as a "joint venture". The Council's interest in the Orkney Research and Innovation Campus was sold during the financial year, and so is no longer included. The effect of recognising the Council's interests in subsidiaries and associates on a group basis is an increase in net worth of £9.491M to £875.071M.

## **Council Plan Targets, Outcomes and Planned Actions**

The table below summarises the status of the 36 action points contained within the Council's Delivery Plan 2023-2028 as at 31 March 2025, under the key themes of the Council Plan 2023-2028:

Council Plan Themes	Red	Amber	Green	Total
Growing our Economy	2	3	2	7
Strengthening our communities	3	8	1	12
Developing our Infrastructure	5	1	1	7
Transforming our Council	5	2	3	10
Total	15	14	7	36

#### Action point progress

#### Net-zero and de-carbonisation

Education, Leisure and Housing Services (ELH) are working with colleagues in Neighbourhood Services and Infrastructure to identify opportunities to decarbonise heating systems across the ELH estate. In addition to this, the Orkney Local Heat and Energy Efficiency Strategy (OLHEES) and the Delivery Plan were presented at Policy and Resources Committee in February 2025 and subsequently approved by Council. Work continues to monitor market technology and take advantage of opportunities to bring zero carbon vehicles into the Council fleet, and the project to trial an electric HGV, through grant funding being managed by teams from Enterprise and Sustainable Regeneration, is now underway.

#### Support for local business

The Enterprise and Sustainable Regeneration Service continues to support local businesses through advice provided by the Business Gateway service and with direct support through development grants.

#### Living independently

The new three-year Strategic Plan, developed by the Strategic Planning Group, was approved by the Integration Joint Board on 30 April 2025. To go alongside the Strategic Plan, a Strategic Plan Delivery Plan 2025/26 has been developed by the Strategic Planning Group and was approved by the Integration Joint Board on 30 April 2025. Regular meetings with the Isles and the Mainland Community Council Chairs/Vice Chairs or their identified health and care representatives have been scheduled.

#### Improve education standards (Scottish attainment challenge)

Stretch aims (primary) met or exceeded in all but three areas and in those three areas there was improvement on previous performance, as follows –

- Significant improvement for children and young people who are care-experienced or authorised for free school meals.
- Improvement in ranking when compared to other local authority areas.
- Secondary participator rates higher than national average, number of leavers going into employment is significantly higher than national average and the focus remains on securing optimum pathway for each young person.

Additionally, tracking in the primary sector allows analysis (and support) at cohort, class and individual level to be activated. Further improvement will likely be achieved by focusing on where marginal gains can be achieved.

#### Childcare

The new nursery remains in the final stages of completion. The process of securing a provider to operate the service is underway and the outcome will be reported to members once this is complete.

Further expansion of childcare has been placed on hold as this is dependent on an extension of the (funded) statutory offer.

#### Improve Isles transport links

The Council continues to liaise with Transport Scotland around a way ahead for funding and proposals in respect of developing integrated, effective, sustainable and reliable inter-islands connectivity through the development and maintenance of transport infrastructure and links with modernisation considered through the lens of net zero. Funding has now been supplied to conduct design work on both potential future ferries and port infrastructure. Furthermore, free ferry travel for island young people has been approved and funded by the Scottish Government.

#### Supporting Economic Growth through Harbours Infrastructure

Awaiting consenting process to complete. A pre–Contract Service Agreement has been signed with Acciona & Jones consortium to continue with design and build contract, requiring additional ground and marine investigation. Potential financial structures are being investigated.

#### **Social Housing**

The Strategic Housing Investment Plan was approved by Council in December 2024. Plans to develop affordable housing are progressing through the Housing Market Partnership, with relevant partners, accordingly and subject to Scottish Government grant being available.

#### Capital Programme

A progress update on the Capital Strategy was presented to the Corporate Leadership Team on 30 April 2024, and it was agreed to move this forward in line with the recommended report. On 18 June 2024 Policy and Resources Committee recommended an uplift on the annual improvement programme budgets for the 3 years starting 1 April 2025 and were presented with an update on capital slippage.

A revised Capital Project Appraisal process has been developed alongside the Capital Strategy.

## Local and National Statutory Performance Indicators 2023-24

The Council is an active participant in the Local Government Benchmarking Framework (LGBF) despite being identified as a significant outlier, along with our counterparts in the other island authorities, in a number of indicators including cost per pupil; self-directed support; residential care and democratic core costs.

The Council has mapped the LGBF indicators against the OIC target outcomes and priorities in the Council Plan. The most recent LGBF performance data is for the year ending 31 March 2024.

The most recent LGBF data for the Council is available at the following link: <u>Local Government</u> <u>Benchmarking Framework</u>

#### Looking ahead

The Council's revenue budgets, and capital programme continues to come under significantly increasing budgetary pressures. The Accounts Commission published it annual high-level independent analysis of Scottish local authorities' financial position at 31 March 2024, in January 2025, which included the following four key messages:

- In 2023/24, councils' total revenue and income fell, including another real term decrease in revenue funding from the Scottish Government. Councils are increasingly reliant on identifying savings, which becomes progressively more difficult year-on-year, and again used reserves to remain within their agreed budgets.
- In 2023/24, capital funding remained constrained, with councils borrowing more and managing a range of complex funding models. Capital funding from the Scottish Government reduced slightly in real terms, continuing a longer-term trend. Capital expenditure was lower than planned. Councils continue to borrow more to enable investment in their estates and council debt, and annual interest costs, continue to increase.
- In 2023/24, usable reserves, which are those that can be used to support service delivery, reduced and most are already committed for specific purposes. This presents an ongoing challenge for councils reliant on reserves to balance their budgets, as well as to longer-term financial sustainability. Using reserves to routinely balance budgets is not sustainable.
- Councils need to intensify transformation activity, progressing at scale and pace to ensure their financial sustainability. How councils plan to use their reserves, make savings and transform their services needs to become more transparent. The need to consult local communities and clearly communicate the implications for local services of the budget decisions taken has never been more important.

Despite the Council continuing to lobby the Scottish Government for a fairer settlement some difficult decisions are likely to be required to deliver a financially sustainable budget over the coming years with the new Medium Term Financial Strategy for 2025/26 to 2029/30 containing the following obligations:

- To maintain Council Tax at national average.
- To maximise fee income generation.
- To maximise external funding streams.
- To continue lobbying for fairer a settlement from the Scottish Government.
- To continue to search for efficiencies.
- To continue to look at the way we deliver our services, including innovative service redesign.
- To continue to build capacity through effective partnership working.
- To continue to ensure that the draw on reserves is sustainable.
- To limit any service pressures to cases where very exceptional circumstances arise.

Two major capital projects are due to reach completion in financial year 2025/26 including the new nursery located next to the UHI Orkney Campus, costing £3.2M. This project was part funded through the Scottish Government's Islands Programme, which will have a significant impact locally to how nursery and childcare services will be delivered. The second one is the new Kirkwall Care home costing £14.1M. The new care home will replace St Rognvald's House and will be a modern facility that can accommodate 40 residents.

The Orkney 2025 International Island Games will take place from 12 to 18 July 2025. This will be the 20<sup>th</sup> international island games and the 40<sup>th</sup> year since it all began. The week-long event will see athletes from up to 24 island groups across the world compete in 12 different sports. Much planning and preparations have gone into this event, which will be the largest international sporting event planned in Europe for 2025. The Council will play a key role in supporting the delivery of the games.

The proposed project to construct a deep-water quay facility in Scapa Flow to service the offshore wind industry continues with Orkney Islands Council being awarded up to £5.0M of funding from Highlands and Islands Enterprise to contribute towards the completion of the works to Pre-Construction Services Agreement stage. This will allow a report to come before Members in 2025, alongside other relevant options within the Offshore Energy Development Strategy and enable them to make an investment decision on which projects should proceed.

In December 2024, the Scottish Government announced as part of their budget for 2025/26 they were allocating £20.8M revenue funding and one-off £10M capital funding to Orkney Islands Council for ferries and island connectivity. Following negotiations between the Council and the Scottish Government, it was agreed to provide most of the additional one-off funding as revenue rather than capital. This brings revenue funding up to £28.8M and £2M of capital funding. This provides a significant uplift in funding and provides the Council with extra flexibility on how the money will be spent and represents the most progress made to date on addressing the aging ferry fleet and improvements to island connectivity.

In April 2025, the outcome of the review of the corporate management structure at the Council was approved by Members. The review recommended changes to senior management roles and Directorate structures aimed at improving resilience and capacity to deliver key Council priorities and objectives and to deliver effective and efficient services for the community. The most significant proposal was to reduce the structure by one directorate with the removal of the Strategy, Performance and Business Solutions service.

The new structure contains 4 directorates as follows -

- Enterprise and Resources
- Infrastructure and Organisational Development
- Communities, Education and Housing
- Orkney Health and Care

In addition, some teams will report directly to the Chief Executive to ensure a tight focus on corporate governance and democratic processes under direct leadership from the Chief Executive and allows the creation of a Communication and Policy team to drive the improvements required to support the Elected Members and senior officers around briefings, lobbying and external and internal communications to enable them to fully undertake their roles.

# Conclusion

Overall, the Management Commentary reflects well on both the efforts and professionalism of officers and on the Council's financial management, scrutiny and monitoring procedures.

We would wish to take this opportunity to acknowledge the team effort required to produce the accounts and to record our thanks to both the Enterprise and Sustainable Regeneration Service and colleagues in other services for their continued hard work and support. Further information on the Annual Accounts or on the Council's general finances can be obtained at the Council Offices, School Place, Kirkwall, Orkney, KW15 1NY, or by telephone on 01856 873535.

Councillor Heather Woodbridge	Oliver D Reid	Gareth Waterson, BAcc., CA
Leader	Chief Executive	Corporate Director of Enterprise and Sustainable Regeneration
30 June 2025	30 June 2025	30 June 2025

# Statement of Responsibilities for the Annual Accounts

# The Authority's Responsibilities

The authority is required to:

- Make arrangements for the proper administration of its financial affairs and to secure that the proper officer of the authority has responsibility for the administration of those affairs (section 95 of the Local Government (Scotland) Act 1973). In this authority, that officer is the Corporate Director of Enterprise and Sustainable Regeneration.
- Manage its affairs to secure economic, efficient, and effective use of resources and safeguard its assets.
- Ensure the Annual Accounts are prepared in accordance with legislation (The Local Authority Accounts (Scotland) Regulations 2014), and so far, as is compatible with that legislation, in accordance with proper accounting practices (section 12 of the Local Government in Scotland Act 2003).
- Approve the Annual Accounts for signature.

Signed on behalf of Orkney Islands Council.

**Councillor Heather Woodbridge** Leader 30 June 2025

# The Chief Finance Officer's Responsibilities

The Corporate Director of Enterprise and Sustainable Regeneration is responsible for the preparation of the authority's Annual Accounts in accordance with proper practices as required by legislation and as set out in the CIPFA/LASAAC Code of Practice on Local Authority Accounting in the United Kingdom 2024/25 (the Accounting Code).

In preparing the Annual Accounts, the Chief Finance Officer, has:

- Selected suitable accounting policies and then applied them consistently
- Made judgements and estimates that were reasonable and prudent
- Complied with legislation
- Complied with the local authority Accounting Code (in so far as it is compatible with legislation).

The Chief Finance Officer has also:

- Kept adequate accounting records which were up to date
- Taken reasonable steps for the prevention and detection of fraud and other irregularities.

I certify that the financial statements give a true and fair view of the financial position of the local authority and its group at the reporting date and the transactions of the local authority and its group for the year ended 31 March 2025.

**Gareth Waterson, BAcc., CA** Corporate Director of Enterprise and Sustainable Regeneration

30 June 2025

# **Annual Governance Statement**

### Scope of Responsibility

Orkney Islands Council is responsible for ensuring that its business is conducted in accordance with the law and appropriate standards, and that public money is safeguarded, properly accounted for, and used ethically, economically, efficiently and effectively. We have a statutory duty to plan to secure Best Value under the Local Government in Scotland Act 2003.

In discharging these responsibilities, the Council is committed to ensuring effective arrangements for the governance of the Council's affairs and the stewardship of the resources at its disposal, including arrangements for the management of risk.

The Council's corporate governance is underpinned by the CIPFA/Solace Framework 'Delivering Good Governance in Local Government'. A revised edition of the Framework was published in early 2016 and the Local Code of Corporate Governance was updated to reflect the 2016 edition of the Framework in 2017, and again in 2022. The Council adopted the revised Local Code of Corporate Governance in October 2022.

In addition, the Council is responsible for confirming effective corporate governance arrangements exist within the group entities over which it has control.

However, it should be noted that a sound system of corporate governance and internal control provides only reasonable, but not absolute, assurance that the Council will not be hindered in achieving its objectives or in the orderly and legitimate conduct of its business by circumstances which may reasonably be foreseen. A system of corporate governance and internal control cannot provide protection with certainty against an organisation failing to meet its objectives or material errors, losses, fraud, or breaches of laws or regulations.

#### **Purpose of the Governance Framework**

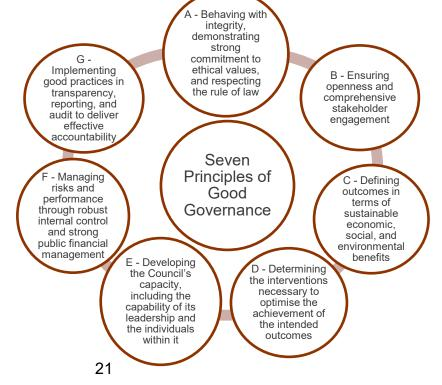
The governance framework comprises the systems and processes, and culture and values by which the authority is directed and controlled. It enables the authority to monitor the achievement of its strategic objectives and to consider whether those objectives have led to the delivery of appropriate, cost-effective services and the achievement of key outcomes.

The system of internal control is a significant part of that framework and is designed to manage risk to a reasonable level. The system of internal control is based on an ongoing process designed to

identify and prioritise the risks to the achievement of the Council's objectives, to evaluate the likelihood of those risks being realised and the impact should they be realised, and to manage them effectively.

#### The Governance Framework

The key elements of the Council's governance arrangements are described in terms of the seven principles of good governance defined in the Framework, summarised as follows:



# Governance Principle A - Behaving with integrity, demonstrating strong commitment to ethical values, and respecting the rule of law

The foundation of the Council's integrity is its culture. The Council's culture is demonstrated through the leadership, behaviour, openness and mutual respect of its Elected Members and Chief Officers. It is evidenced by its adoption of a range of robust structures, systems and procedures including:

- OIC Standing Orders, Scheme of Delegation & Scheme of Administration
- Equality impact assessments
- A Corporate <u>Anti-fraud Policy</u>
- Codes of conduct for Councillors and senior officers
- Elected Members preparation for regular meetings; active participation in decision making; registering and declaring their interests.

# Governance Principle B - Ensuring openness and comprehensive stakeholder engagement

The Council is committed to openness and transparency, with the following strategies and policies in place to support this:

- Open community consultation provides service users with the opportunities to give their views about their needs and the needs of their communities.
- The Council has adopted consultation and engagement guidelines which were developed by the Orkney Community Planning Partnership in February 2019. The guidelines can be found at the following link: <u>Community Consultation and Engagement Guide</u>
- A comprehensive "Orkney Matters" consultation, a collaboration between the Community Learning and Development, and Planning teams, was run during winter 2021/22 and was subsequently used to inform the new Council Plan, Community Plan, and other developments during 2022/23. A second round 'Orkney Matters 2' took place in 2024/2025 to follow up with communities. Orkney Matters 2 is part of a project to develop a modernised suite of tools and protocols for community consultation and engagement.
- An Annual Performance report, its Annual Accounts and, on behalf of The Orkney Partnership, an annual report on the Local Outcomes Improvement Plan to communicate the Council's activities, achievements, financial position and performance.
- Council committee and sub-committee meetings are held in public and only where there is a legal requirement to do so will a particular agenda item be considered in private.
- Audio casting of meetings has been implemented to improve access to the Council decision making process.
- Council Committees, Agendas, Minutes and Reports available on the Council website.
- Staff surveys and employee engagement sessions are used to enable employee feedback and input on a range of workforce issues. Examples in recent years include recruitment policies, and hybrid and flexible working. Feedback is used to help shape future policy and initiatives. Employee engagement sessions around the review of the Council's People Plan are being scheduled for 2025/26.
- An updated Communications and Engagement Strategy was approved in 2024. It provides an overall strategic direction for managing the Council's communications activities with a member/officer consultative working group that continues to assist with reviewing the Strategy.
- Protocols are in place to meet requests made under the Freedom of Information Act, and to publicise the nature of those requests.

# Governance Principle C - Defining outcomes in terms of sustainable economic, social, and environmental benefits

Orkney Islands Council shares its missions and values with The Orkney Partnership, which maintains the <u>Orkney Community Plan</u>, as detailed in the Management Commentary.

- The <u>Council Plan 2023-2028</u> sets out the strategic priorities and aims of the Council elected in 2022, and the <u>Council Delivery Plan</u> describes some of the projects, services and policies which will progress those priorities and achieve tangible outcomes for Orkney.
- The Islands (Scotland) Act 2018 (the Act) introduced a statutory requirement for Island Communities Impact Assessments (ICIA) under Section 8 of the Act. A relevant authority must prepare an island communities impact assessment in relation to a policy, strategy or service which, in the authority's opinion, is likely to influence an island community which is significantly different from its effect on other communities (including other island communities) in the area in which the authority exercises its functions.
- <u>Performance Monitoring Reports</u>, with progress on the actions contained within the Delivery Plan, are reported to the Council every six months, in accordance with the Council's performance management framework.
- The Council's <u>Sustainable Procurement Policy</u> is detailed in the Procurement Strategy and Council's Contract Standing Orders. Before undertaking a tendering exercise, the Relevant Council Officer is required to consider the social, economic and environmental impacts of the proposed contract and whether the contract will contribute to the achievement of sustainable development in accordance with the Sustainable Procurement Duty.

# Governance Principle D - Determining the interventions necessary to optimise the achievement of the intended outcomes

The Council recognises the financial challenges it faces and ensures that all officers and Elected Members are fully aware of the on-going issues that remain as government funding continues to reduce in real terms. The following governance arrangements are in place to optimise the achievement of the outcomes in the Council Plan.

- The budget setting process continues to play a pivotal role in supporting progress towards the key outcomes.
- An updated Medium-Term Financial Strategy was approved by the Council in June 2025, covering the period 2025-2030, it draws on the framework established by the 2023-2028 strategy and includes an assessment of that strategy's progress towards financial sustainability. The revised strategy includes the continued general recognition that either new sources of income will need to be identified, or further consideration will have to be given to delivering spending reductions over the medium-to-long term given the requirement for continued and significant budget realignment to ensure the sustainable use of reserves to balance the budget over the term of the strategy.
- A Long-Term Financial Plan for the years 2018-2019 to 2029-2030 was approved by the Council in February 2019 and addresses the financial sustainability of the Council in the longer term considering the difficult financial climate and continuing economic uncertainty.
- The Improvement and Performance team support a portfolio of approved projects. In addition, during 2024/25, the team supported the coordination of the Corporate Leadership Team's transformation portfolio as part of budget setting. The work of the Improvement and Performance Service is included through relevant actions and milestones in the Strategy, Performance and Business Solutions' Directorate Delivery Plan which is presented to Policy and Resources Committee twice a year.
- Our performance principles have informed the development of the Council Plan 2023-2028 and form part of the Directorate Delivery Plans. There is a significant focus on KPIs and reporting.

- Established committee structures, Members' Seminars and briefings from the Corporate Leadership Team furnish Elected Members with an extensive volume of information on both the availability of resources and options for future service delivery, enabling informed decisions to be made.
- A sustainable procurement policy which demonstrates social value and refers to modern slavery.
- Directorate Delivery Plans which detail the projects and activities through which the Council Plan key strategic priorities are to be actioned.

All these plans are kept on the Council's online performance management system, Ideagen, with progress monitoring reports presented twice a year to Elected Members.

# Governance Principle E - Developing the Council's capacity, including the capability of its leadership and the individuals within it

This element of governance is designed to ensure that both Elected Members and officers have the knowledge, skills and capacity to enable them to fulfil their respective roles effectively:

- Elected Members and senior officers are provided with a range of support services to ensure that they have the necessary knowledge and skills to be fully effective.
- Access to complementary support services provided by the Improvement Service, the Scottish Government and other agencies.
- A range of seminars and training events are organised on an on-going basis for Elected Members to attend.
- Briefing notes are routinely prepared and distributed to provide the Members with up-to-date information on key strategic and operational issues.
- Comprehensive Induction Programme for Elected Members covering all service areas.
- The introduction of hybrid meetings allowing Elected Members the opportunity to attend meetings and training events via Microsoft Teams.
- A <u>Communication and Engagement Strategy</u> is in place which provides an overall strategic direction for managing the Council's communications activities.
- A report recommending use of the Political Skills framework for Elected members was approved at Committee in April 2023 and will be used to further support Elected member development, however, participation is voluntary.
- Leading on from the Our People Our Plan initiative in 2021/22, the Council agreed a new People Plan 2022-26 in June 2022 which outlined the organisation's priorities in terms of developing and supporting its workforce. A progress update was presented to committee in November 2023.
- In January 2023, OIC achieved an Investors in People award for the first time. An improvement plan was created to address areas where we could be doing better, with most of the recommendations wholly covered by other actions including the People Plan.
- The use of an Employee Review and Development Framework has re-branded as "Good Conversations". This is to ensure performance of staff in a consistent way across all services, building a culture where everyone should know what is expected of them and are aware of the competencies and the behaviours required.
- A review of the Council's provision across Learning and Development has been undertaken and presented to the Corporate Leadership Team for approval. This includes provision of management and leadership development training and programmes. Work is underway to further shape the detail on this with a view to implementation in 2025/26.
- Access to training for employees through professional bodies to which employees belong and through external training opportunities.
- The development and implementation of an online modular training facility called iLearn, which staff can access both at work and home.

- The 2022/23 Best Value Assurance Report recognised the stable, effective leadership strongly focussed on doing what is right for Orkney's communities.
- A Political Engagement Strategy is in place with the purpose of enhancing and integrating the Council's political engagement in respect of its key strategic priorities.

# Governance Principle F - Managing risks and performance through robust internal control and strong public financial management

Through its Scheme of Administration and Scheme of Delegation to Officers the Council has the following arrangements in place covering risk, performance management, internal control and financial management:

- The system of internal control is based on financial regulations, regular management information, administrative procedures, management supervision and a scheme of delegation and accountability.
- A Corporate Risk Register which is reviewed and updated every six months, following evaluation by the Corporate Leadership Team. It is also reported to the Council bi-annually.
- A risk management policy and strategy, which is reviewed biennially, and is designed to support the identification, evaluation and mitigation of risks which may impact on its ability to meet its objectives.
- A policy to combat fraud, theft, bribery and corruption as an integral part of protecting public finances.
- Participation in the National Fraud Initiative, a data matching programme involving other public bodies, to provide assurances on the robustness of information held by the Council as well as highlighting data anomalies that require to be addressed.
- The Council's Information Governance Officer guiding and monitoring best practice in the security of personal data.
- The oversight of risk and financial monitoring is delegated as the responsibility of the Chief Executive, the Corporate Directors and the Heads of Service, as chief officers.
- The Council has made appointments to the statutory roles of Chief Finance Officer, Monitoring Officer, Chief Social Work Officer, Chief Planning Officer and Data Protection Officer.

The Chief Finance Officer role, appointed in terms of section 95 of the Local Government (Scotland) Act 1973, is held by the Corporate Director of Enterprise and Sustainable Regeneration, reporting directly to the Chief Executive. Strong financial management procedures are secured through the work of the Chief Finance Officer who:

- Provides advice to the Council on all financial matters and the effective system of internal financial control under the terms of the Financial Regulations
- Ensures the timely production and reporting of budget estimates, budget monitoring and annual accounts.

The Monitoring and Audit Committee provide:

- Independent assurance on the adequacy of the Council's Corporate Governance, performance, risk management and internal control frameworks.
- Further independent assurance of this Committee is achieved by restricting membership those who are ineligible for membership are the Convener, Council Leader, Depute Leader, and Chairs of Service committees.
- An Internal Audit Annual Strategy prepared by the Chief Internal Auditor which takes account of considerations including the <u>Council Risk Register</u>.

# Governance Principle G - Implementing good practices in transparency, reporting, and audit to deliver effective accountability

Information is disseminated in many forms targeted at different audiences for different purposes to deliver effective accountability:

- Council business is conducted through an established cycle of committee meetings held in public, unless exempt under statutory provision.
- All committee and sub-committee meetings are audio-cast live, where these meetings are held in the Council Chamber, with recordings available thereafter for download from the Council's public website.
- Agendas and associated reports are issued to the relevant Elected Members and chief officers, and to the public via the Council's website.
- Committee reports are consistent with a corporate style including an overview of the report, information relevant to the matter under consideration, and recommendations proposed.
- Minutes of meeting are prepared, and once approved are also published on the Council website.
- Statutory returns that follow prescribed layouts.
- Newsletters which target specific groups.
- Consultation documents which contain basic information designed to prompt initial interest in particular services and projects.
- The adoption of the Scottish Public Services Ombudsman Model Complaints Handling Procedure, with <u>Council compliments and complaints</u> reported to the Corporate Leadership Team on a quarterly basis, Service Committees on a 6-monthly basis and an annual report submitted to the Monitoring and Audit Committee.
- Adoption of the Consultation and Engagement Guidelines issued by the Orkney Partnership, which includes recommendations on feedback in accordance with national guidelines.

#### **Review of Effectiveness of Governance Arrangements**

In line with best practice the Council is responsible for conducting, at least annually, a review of the effectiveness of its governance framework, including the system of internal financial control. This annual review is supported by a process of self-assessment against the Local Code of Corporate Governance, and is informed by various means:

- The Council and its committees monitor governance arrangements throughout the year.
- The Corporate Leadership Team overall responsibility for the development and maintenance of the governance environment.
- The Extended Corporate Leadership Team Finance and Performance assist the Corporate Leadership Team in keeping the governance under review whilst acting with the wider objectives of the Council in mind to ensure resources are effectively deployed to achieve local and national outcomes.
- The Corporate Director of Enterprise and Sustainable Regeneration the Council's most senior adviser on all financial matters.
- The Chief Social Work Officer required to, in the discharge of the Council's statutory social work duties, produce an annual report on all statutory, governance and leadership functions of the role.
- Internal Audit a professional and objective internal audit service in accordance with the Local Authority Accounts (Scotland) Regulations 2014. The service conforms to the standards and practices set out in the Public Sector Internal Audit Standards.
- External Auditors, review bodies, agencies and inspectorates who come together as a Local Area Network to determine any scrutiny activity required which feeds into the National Scrutiny Plan.

The 2024/25 self-assessment of the Council's Local Code of Corporate Governance was reviewed by the Corporate Leadership Team on 9 May 2025 and reported to the Monitoring and Audit Committee on 5 June 2025. The Council's degree of compliance with each principle in the Local Code was graded in accordance with the CIPFA Framework as "3 – fully compliant with the requirement".

#### Internal Audit and Monitoring and Audit Committee

The work of managers within the Council, of internal audit as described above and by the external auditors in their annual audit letter and in other reports, informs the effectiveness of the financial control environment as an element of the Council's governance arrangements.

The internal audit plan for financial year 2024/25 included core financial systems testing, other systems operating within services, annual audits, corporate reviews and follow up on a quarterly basis of all recommended improvement actions.

The Chief Internal Auditor provides an annual internal audit opinion based on an objective assessment of the framework of governance, risk management and control. It is the opinion of the Chief Internal Auditor, based on the audit work performed in 2024/25, that the Council has a framework of controls in place that provides adequate assurance regarding the organisation's governance framework, related internal controls, and the management of key risks. The actions identified during the audit work carried out did not impact on the overall governance arrangements of the Council.

The Chief Internal Auditor confirmed that there was one fraud issues reported to the Council's external auditors in financial year 2024/25, and this has been referred to the National Fraud Intelligence Bureau and investigations are ongoing.

The Monitoring and Audit Committee provides independent assurance on the adequacy of the Council's corporate governance, performance, risk management and internal control frameworks. They also oversee financial reporting, the annual governance processes, and the Council's internal and external audit arrangements.

#### Integration Joint Board

The Chief Internal Auditor for Orkney Islands Council (OIC) has been appointed as the Chief Internal Auditor for the Orkney Integration Joint Board (IJB) for a period of five years starting from April 2021. It has been agreed that Azets, as the internal auditor of NHS Orkney (NHSO), will provide support to the IJB Chief Internal Auditor to deliver the Orkney IJB's internal audit plan.

### Significant Governance Issues

Securing good governance has been and remains of prime importance to Elected Members and senior officers of the Council; a considerable task at a time when budgets are reducing, services are being redesigned, and a range of national and local priorities require to be addressed.

Each Head of Service has reviewed the arrangements in their Service area and certified their effectiveness by providing individual Certificates of Assurance to their Corporate Director. The Corporate Directors have reviewed these submissions, considered the overall arrangements across their Directorate, reflected on their effectiveness or otherwise, before submitting their own Certificates of Assurance to the Head of Finance. These Certificates of Assurance provide the basis for the Annual Governance Statement which was circulated for final endorsement by the Corporate Leadership Team before being authorised by the Chief Executive and the Council Leader.

These reviews have identified the governance matters and concerns where actions will be taken forward to progress improvement, and in many cases are ongoing issues raised in previous years.

These reviews have identified the governance matters and concerns where actions will be taken forward to progress improvement, and in many cases are ongoing issues raised in previous years.

Significant Governance Issue	Potential Impact	Mitigating actions currently in place	Proposed Action				
Strategic Leadership a	Strategic Leadership and Communication						
Importance of consistent and unified messaging from senior leadership in reinforcing the financial realities facing the Council.	Without clear and persistent communication from both elected members and senior officers, the Council risks creating a culture that fails to recognise or adequately responds to the financial challenges faced, potentially leading to poor decision-making and reduced organisational resilience.	Communication and Engagement Policy	Establish regular, transparent communication between elected members and senior officers. Foster a culture of openness where concerns are raised about financial challenges. Develop and agree on unified messaging aligned with strategic financial priorities.				
Workforce Capacity							
Workforce Management, Planning and Resilience. Pressure on staff due to internal and external competing demands.	Difficulty recruiting to senior management and/or technical positions. Staff turnover results in loss of knowledge and experience, particularly where limited team capacity exists. This lack of resilience and capacity creates challenges dealing with business continuity, succession planning, and service transformation projects. Increased sickness absence.	A review of the existing People Plan is due to be completed during 2025/26. The Plan will seek to identify priority areas for improvement and development. Workforce planning will be required to work hand in hand with Service Transformation proposals as they seek to meet efficiency targets. Council hybrid working arrangements. Sickness and Absence Management processes.	Continue to deliver against workforce priorities outlined in the People Plan and the Council Plan. Explore methods to attract suitable candidates, for example, "golden handshake" or market supplements. Sickness absence management.				

Significant Governance Issue	Potential Impact	Mitigating actions currently in place	Proposed Action		
Financial Sustainability and Budget Discipline					
Ongoing pressures from unfunded spending in various service areas. Impact of corporate staff budget strategy on front line staffing budget areas. Increased demand for Council services. Concerns over the sustainability of significant drawdowns from reserves. Pace of implementing agreed efficiencies is not matching the scale of the financial challenge. Income assumptions are dependent on external factors beyond the Council's control.	Continued unsustainable draw on reserves. After years of budget constraints, finding additional efficiencies is difficult to achieve leading to reduction or removal of service. Increased charges to service users. Future income streams from strategic projects are unlikely to offset budget gaps to the degree originally anticipated.	The Medium-Term Financial Strategy (MTFS) has been brought up to date, covering the period 2025/26 to 2029/30. The MTFS re-sets the outlook and crystalises the challenge before the Council. Reserve Fund Investment Strategy was reviewed in 2024. Budget monitoring and reporting arrangements.	Position continues to be to be reviewed by Corporate Leadership Team. Work ongoing to close the 'gap' using tactics noted in MTFS. Ongoing dialogue with Scottish Government, Scottish Funding Council and other funding bodies, in pursuance of a fair settlement for Orkney. Stronger financial accountability and more accurate forecasting by budget holders at all levels. Culture shift towards disciplined resource use and away from growth-based expectations. UHI-Orkney 'task force' instigated to look at delivering sustainable operations. Agency worker engagement policies and procedures to be developed.		
Operational service costs (Roads, Fleet, Waste, Quarry) are not fully recovered through existing charging mechanisms.	Imbalanced cost recovery may lead to budget shortfalls, limiting the scope of planned and cyclical works, particularly in Roads services.	Roads charge-rates were increased in 2023/24 and again in 2025/26. Plant rates increased for 2025/26.	Continue to monitor the effectiveness of cost recovery mechanisms across all services to ensure financial sustainability and service delivery.		
		Cost recovery for support staff	Process review and replacement of 'New Horizon'.		

Significant Governance Issue	Potential Impact	Mitigating actions currently in place	Proposed Action
		streamlined, reducing admin burden. Quarry Business Plan (approved June 2024) included revised pricing and profit assessments. Waste and Fleet rates deemed appropriate but remain under review.	
Insufficient capital and revenue funding to maintain asset quality over time.	Deterioration of assets, i.e. roads. Delays in repairs, improvement or replacement programmes leading to increase in unavoidable costs. Unrealistic expectations place pressure on resources. Risk of cyber-attacks through preventing critical investments in technology, staff training, and security infrastructure.	Top-sliced capital programmes were reviewed during 2024 and budget increases made available for 3- years 2025/26 to 2027/28. A comprehensive fleet review is underway to manage whole-life costs and improve standardisation across assets.	Review top-sliced capital programme during 2027/28. Continue review of Quarry profit contribution Use fleet review outcomes to inform long-term investment planning and funding requirements. Disposal of surplus assets.
Ring fenced annual funding presents Services with difficulties spending the funding in the required time frame. This is magnified by funding awards being notified later in the financial year.	Not all funding can be spent, and funds potentially must be returned. Lack of continuity for Services.	Flexibility through accounting treatment in exceptional circumstances.	Continue to monitor the situation and liaise with the funding bodies for better flexibility in funding awards.
Limited local supplier market. Reluctance of local suppliers to tender for Council contracts.	Higher costs and reduced value for money. Procurement delays.	Contract Standing Orders. Procurement processes.	Review procurement strategy and thresholds to identify where local supplier engagement or

Significant Governance Issue	Potential Impact	Mitigating actions currently in place	Proposed Action		
	Over-reliance on a small number for suppliers.		flexibility could improve outcomes.		
Financial Controls					
Concerns remain regarding consistent adherence to financial processes, financial regulations and contract standing orders.	Risk of financial mismanagement, compliance breaches, and potential legal or reputational damage. Errors in budgeting or spending. Disciplinary processes actioned and dismissal.	Financial Regulations were updated in 2024. Officers have been reacquainted with them. Budget monitoring and reporting arrangements.	Strengthen awareness for all staff involved in financial management and contracting to ensure they understand policies, regulations, and their importance. Regular internal auditing to identify gaps or deviations early.		
Educational Need	I	<u> </u>	I		
The level of unmet educational need implies a resource greater than the allocated budget is required for statutory compliance.	Reliance on emergency (high cost) placements, or failure to meet need. Reduction in provision of other services redirecting resources to meet statutory provision.	Extra-ordinary packages of care (EPOC) review process.	Complete review of work practices. Report to members the impact of the support for learning strategy and associated actions.		
Transformation	I	I	I		
Delays to delivery of service transformation.	Costs overruns persist. Service efficiency targets missed. Change fatigue and uncertainty can affect staff morale.	Budget monitoring and reporting arrangements. MOWG set up to review Cultural Services. MOWG set up to review Sport and Leisure Services.	'Task-force' initiated to look at UHI Orkney sustainability. Member Officer Working Group (MOWG) to re- convene Cultural Service review post restructure. MOWG to re-convene Sport and Leisure Service review post restructure, including library and archives.		

Significant Governance Issue	Potential Impact	Mitigating actions currently in place	Proposed Action	
Housing				
Delays and challenges in the completion of regulatory compliance actions.	Regulatory risk and scrutiny from the Scottish Housing Regulator due to	Electrical Installation Condition Reports (EICR) programme restored to normal	Complete all outstanding EICR property visits.	
	safety compliance shortfalls.	operational status. A contract awarded and delivery plan	Implement the water safety delivery plan.	
	Significant financial pressures to cover the cost of remedial	underway for full water risk assessments.	Ensure timely delivery of heating system upgrades to fully	
	works.	Additional contractor capacity secured for heating system upgrades.	utilise Heat and Energy Efficient Scotland: Area Based Scheme (HEEPS:ABS)	
		Procurement in progress for an	funding.	
		external independent clerk of works.		

# Update on significant governance issues previously reported

In the prior year, the governance statement identified challenges around the delivery of strategic plans, including:

Prior Year Significant Governance Issue	Action Taken	Further Action Required
Workforce Capacity Workforce Management and Planning	Sickness absence levels have been reduced, and recruitment indicators such as number of job applications and numbers of posts still unfilled after 6 months have both improved. Progress has been made in recruiting to key professional roles such as social workers, and the gaps in terms of management roles across the organisation have reduced. The OIC Wellbeing Hub has been launched, increasing support and benefits provided to employees and progress has been made against a number of other People Plan priorities.	There remains considerable pressure on workforce capacity within social care. The People Plan is due to be reviewed in 2025/26, and further work undertaken on workforce planning in the context of the Council's financial position.
Financial Pressures		
Corporate Directors have highlighted several areas where service delivery is under considerable budgetary pressure. Increase of adverse and unfunded budget variances and overspends across several budget areas. Instances where financial regulations are not routinely being followed.	2024/25 budget setting set efficiency targets against each service. 2025/26 budget setting saw a favourable settlement, and 15% increase in Council Tax. Budget monitoring and reporting procedures. Updated Financial Regulations were approved in July 2024, circulated to relevant officers, and training provided where necessary.	Develop new income streams. Continue to pursue year 2 and year 3 of Service saving proposals, against 2024/25 efficiency targets. Service areas required to prepare detailed recovery plans, where necessary. Continue to monitor through financial controls and Internal Audit. Position to be reviewed by Corporate Leadership Team.

Prior Year Significant	Action Taken	Further Action Required
Governance Issue		
Service pressures and increasing demand for services has meant the	The Medium-Term Financial Strategy 2025/26 to 2029/30.	Continue to review MTFS assumptions, funding levels, and changes over its term.
Council had to make significant budget savings in response to	The Reserve Fund Investment Strategy was approved at the Investment	Performance levels should be kept under review.
real terms reductions in Government funding since 2011.	Sub-Committee on 18 September 2024.	Ongoing dialogue with Scottish Government to ensure a fair settlement for Orkney.
	Budget and Council Tax setting process.	
Capital Slippage		
Slippage on the capital programme continues to be a major concern.	Budget monitoring and reporting procedures.	Capital Programme Board and Corporate Leadership Team to keep the position under review.
	Capital programme was reviewed in June 2024 with projects removed.	
	A revised Capital Strategy and Capital Project Appraisal process was	
	approved at the Policy and Resources Committee on 27 November 2024.	
Neighbourhood Service	) 95	
The delay in replacing	Rather than replace the	For financial year 2025/26, charge-rates
the New Horizon costing system has delayed updates to the charge-out rates which has meant income has	system as an entity, it is intended to transfer various functions to other systems, ideally those which are already in use across the	for road operatives and for plant and vehicles have been updated. Following a review of the other cost centres, it is considered that charge-rates for waste and fleet staff do not need to be updated.
not met costs.	Council.	Most invoicing functions are being moved to Integra and the remainder are being reviewed with a view to making a similar transition.
		A new Fleet Management System is being installed during Quarter 1 2025/26 which will remove much of the recharge of plant and vehicle costs from New Horizons and instead put them directly into Integra.
		Work continues to identify alternative job costing software, with a solution for roads being finalised. This will potentially also be able to manage waste job costing.
		The new Fleet Management System may also be able to deal with stock

Prior Year Significant Governance Issue	Action Taken	Further Action Required
		management for Fleet, and this will be reviewed by Quarter 3 2025/26.
Educational Need		I
Educational Need The level of reported unmet educational need implies a resource greater than the allocated budget to achieve statutory compliance.	<ul> <li>The Council's Support for Learning Strategy highlighted 3 areas for action as follows – <ul> <li>Optimising efficiency and impact of available resources.</li> <li>Up-skilling and developing the workforce.</li> <li>Identifying gaps/needs that required new resources.</li> </ul> </li> <li>A collaborative review has taken place with Shetland Islands Council, Comhairle nan Eilean Siar and Education Scotland to consider service redesign to help mitigate against current issues.</li> <li>A programme of learning has been undertaken - offered by Council practitioners, sector leading expert and staff from Education Scotland.</li> <li>Some additional funding has been made available from the Scottish Government and targeted at additional support needs.</li> </ul>	Work is continuing in respect of the collaborative review but recognises that care needs to be taken not to introduce any new risks, if any changes are implemented. The programme of learning will continue to evolve and develop but to date has been well received by staff. A further funding gap analysis has been requested by Members and will be presented to Education, Leisure and Housing committee in September 2025.

# **Concluding Remarks**

In our respective roles as Leader of the Council and Chief Executive, we are committed to good governance and recognise the contribution it makes to securing delivery of service outcomes in an effective manner. We have been advised on the results of the annual review of the Local Code of Corporate Governance and that the Council's arrangements continue to be regarded as fit for purpose in accordance with the CIPFA governance framework. It is our opinion that reasonable assurance can be placed upon the adequacy and effectiveness of the systems of governance operated by the Council. This annual governance statement summarises the Council's current governance arrangements and affirms our commitment to ensuring they are regularly reviewed and remain fit for purpose.

While pressure on financial settlements is likely to continue during the coming period, we will continue to engage with our partners and the wider community to agree plans and outcome targets that are both sustainable and achievable. Good governance will remain essential in delivering services in a way that both meets the needs of communities and discharges statutory best value responsibilities.

#### **Councillor Heather Woodbridge**

Oliver D Reid Chief Executive

Leader

30 June 2025

30 June 2025

# **Remuneration Report**

The Local Authority Accounts (Scotland) Regulations 2014 require local authorities in Scotland to prepare a Remuneration Report as part of the annual statutory accounts.

All information disclosed in sections three to eight in this Remuneration Report will be audited by the Council's appointed auditor, KPMG. The other sections of the Remuneration Report will be reviewed by the appointed auditor to ensure that they are consistent with the financial statements.

# **1.** Remuneration policy for the Leader of the Council, the Civic Head and Senior Councillors

The remuneration of councillors is regulated by the Local Governance (Scotland) Act 2004 (Remuneration) Regulations 2007 (SSI No. 2007/183). The Regulations provide for the grading of Councillors for the purposes of remuneration arrangements, as either the Leader of the Council, the Civic Head, Senior Councillors or Councillors. The salary that is to be paid to the Leader of the Council is set out in the Regulations. The Regulations permit the Council to remunerate one Civic Head. The Regulations set out the maximum salary that may be paid to that Civic Head. Council policy is to pay at the national maximum.

The Regulations also set out the remuneration that may be paid to Senior Councillors and the total number of Senior Councillors the Council may have.



The Members' Remuneration Package which encompasses the salaries of all Elected Members including the Leader, Civic Head and Senior Councillors took effect from 3 May 2007. The policy for setting the detail of the remuneration package to Councillors is delegated to the Chief Executive.

In addition to the Senior Councillors of the Council the Regulations also set out the remuneration payable to Councillors with the responsibility of a Leader or a Civic Head of a Joint Board such as a Valuation Joint Board. The Regulations require the remuneration to be paid by the Council of which the Leader or Civic Head (as the case may be) is a member. The Council is also required to pay any pension contributions arising from the Leader or Civic Head being a member of the Local Government Pension Scheme.

The Council is reimbursed by the Joint Board for any additional remuneration paid to the member on account of their being a Convener or Vice/Depute Convener.

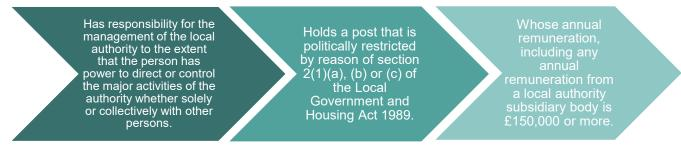
### 2. Remuneration Policy for Senior Employees

The salary of senior employees is set by reference to national arrangements. The Scottish Joint Negotiating Committee (SJNC) for Local Authority Services sets the salaries for the Chief Executives of Scottish local authorities. Circular CO-154 sets the amount of salary for the Chief Executive of Orkney Islands Council for the period 2024/25. Salaries of the Corporate Directors and Heads of Service are also based on Circular CO-154.

Other benefits received by senior employees include car mileage allowance.

#### 3. Remuneration of Senior Employees

The regulations define a senior employee as any employee who meets one or more of the following criteria:



The Council has interpreted the above criteria as including the Chief Executive, Corporate Directors and any senior person reporting directly to the Chief Executive.

The term "remuneration" means gross salary, fees and bonuses, allowances and expenses and compensation for loss of employment. The table below outlines the remuneration details for senior employees, including prior year figures. The table shows the relevant amounts, before tax and other deductions, due to, or receivable by, each of the persons named for the year to 31 March 2025, whether those amounts were actually paid to, or received by, those persons within that period.

2023-24		Senior Employees		2024-25	
Total	Name	Position held	Salary, Fees and Allowances	Election Payments	Total
£			£	£	£
126,270	Oliver Reid	Chief Executive	131,048	2,500	133,548
107,861	Gareth Waterson	Corporate Director - Enterprise & Sustainable Regeneration	111,917	1,510	113,427
107,861	Hayley Green	Corporate Director - Neighbourhood Services & Infrastructure	111,917	0	111,917
107,861	Karen Greaves	Corporate Director - Strategy, Performance and Business Solutions	112,219	1,633	113,852
107,861	James Wylie	Corporate Director - Education, Leisure & Housing Services	111,917	0	111,917
91,869	Gavin Mitchell	Head of Legal & Governance	95,333	316	95,649
50,206	Peter Thomas	Chief Finance Officer (from 17/04/2023 to 02/02/2024)	0	0	0
699,789	Total		674,351	5,959	680,310

### 4. Remuneration of Senior Councillors

Under the regulations, remuneration disclosures are to be made for the Leader, the Civic Head and any Councillor designated a Senior Councillor by the Council.

The table below shows the relevant amounts, before tax and other deductions, due to, or receivable by, each of the persons named for the year to 31 March 2025, whether or not those amounts were actually paid to, or received by, those persons within that period.

2023-24		Leader, Civic Head and Senior Councillors	2024-25
Salary, Fees and Allowances	Name	Position held	Salary, Fees and Allowances
£			£
25,100	Graham Bevan	Convener	28,917
22,212	Alexander Cowie	Depute Leader (from 20/02/2024)	24,759
23,593	David Dawson	Chair (Development & Infrastructure) (to 13/05/2024)	22,001
20,230	Lindsay Hall	Chair (Monitoring and Audit) (from 20/02/2024)	28,456
23,368	Rachael A King	Chair (IJB)	27,521
0	Kristopher Leask	Chair (Development & Infrastructure) (from 14/05/2024)	25,057
23,593	Gwenda Shearer	Chair (Education, Leisure & Housing)	25,103
28,543	James Stockan	Leader of the Council (to 05/02/2024)	0
22,787	Mellissa-Louise Thomson	Chair (Orkney Ferries Ltd)	29,408
23,593	Owen Tierney	Chair (Planning)	26,280
23,738	Duncan Tullock	Chair (Licensing)	25,322
24,303	Heather Woodbridge	Leader of the Council (from 20/02/2024)	45,609
261,060	Total	•	308,433

### **5. Pension Entitlement**

Pension benefits for both Councillors and local government employees are provided through the Local Government Pension Scheme (Scotland).

The Local Government Pension Scheme is a defined benefit pension scheme with pension benefits being based on Career Average Revalued Earnings (CARE). Members pensions accrue at a rate of 1/49th of the amount of pensionable pay received in a scheme year for those members contributing to the main section of the scheme or half of this rate for any period a member has elected to contribute to the 50/50 section of the scheme. The amount of pension accrued during the scheme year is then added to the member's pension account and is revalued at the end of each scheme year by reference to the Consumer Price Index.

The scheme's normal pension age for both Councillors and employees is State Pension Age, which is currently 66. If the State Pension Age changes in the future, then this change will also apply to a member's normal pension age in the Local Government Pension Scheme.

There is no automatic entitlement to a lump sum however members may opt to convert pension into lump sum subject to limits set by the Finance Act 2004.

The value of the accrued benefits has been calculated on the basis of the age at which the person will first become entitled to receive a pension on retirement without reduction on account of its payment at that age.

The pension figures shown relate to the benefits that the person has accrued as a consequence of their total local government service, together with any transfer from other pension schemes and not just their current appointment.

The pension entitlements for Senior Employees and Senior Councillors for the year to 31 March 2025 are shown in the following table, together with the contribution made by the Council to each individual's pension during the year:

		Senior Employees					
Pension contributions made by Orkney Islands	Name	Post held	Accrued benefits March	as at 31	pension b	in accrued enefits since rch 2024	Pension contributions made by Orkney Islands
Council during 2023-2024			Pension	Lump Sum	Pension	Lump Sum	Council during 2024-2025
£			£	£	£	£	£
21,464	Oliver Reid	Chief Executive *	63,235	85,443	3,105	3,011	19,650
18,336	Gareth Waterson	Corporate Director - Enterprise & Sustainable Regeneration	54,003	63,958	4,638	2,259	16,788
18,336	Hayley Green	Corporate Director - Neighbourhood Services & Infrastructure *	57,424	0	4,389	0	16,788
18,336	Karen Greaves	Corporate Director - Strategy, Per, Business Solutions *	47,541	56,897	4,261	1,930	16,833
18,336	James Wylie	Corporate Director - Education, Leisure & Housing Services	13,593	0	2,995	0	16,788
15,617	Gavin Mitchell	Head of Legal & Governance	17,653	0	2,932	0	14,230
8,523	Peter Thomas	Chief Finance Officer (from 17/04/2023 to 02/02/2024)	0	0	0	0	0
118,948	Total	1	253,449	206,298	22,320	7,200	101,077

Note 1 \* includes a transfer in of pension benefits from other pension funds or schemes.

		Leader, Civic Head and Senior Coun	cillors				
Pension contributions made by			benefit	d pension s as at 31 h 2025	Change ir pension be 31 Mare	Pension contributions made by	
Orkney Islands Council during 2023-2024	Name	Post held	Pension	Lump Sum	Pension	Lump Sum	Orkney Islands Council during 2024-2025
£			£	£	£	£	£
4,266	Graham Bevan	Convener	1,673	0	695	0	3,993
3,776	Alexander Cowie	Depute Leader (from 20/02/2024)	4,228	0	1,262	0	3,534
4,010	David Dawson	Chair (Development & Infrastructure) (to 13/05/2024)	3,986	0	883	0	3,283
3,439	Lindsay Hall	Chair (Monitoring and Audit) (from 20/02/2024)	1,763	0	976	0	3,534
3,972	Rachael A King	Chair (IJB) * **	9,966	0	1,105	0	3,753
0	Kristopher Leask	Chair (Development & Infrastructure) (from 14/05/2024)	1,336	0	551	0	3,664
4,010	Gwenda Shearer	Chair (Education, Leisure & Housing)	6,160	0	826	0	3,753
4,852	James Stockan	Leader of the Council (to 05/02/2024)	0	0	0	0	0
3,776	Mellissa- Louise Thomson	Chair (Orkney Ferries Ltd)	1,406	0	539	0	3,534
4,035	Duncan Tullock	Chair (Licensing) *	9,544	0	2,298	0	3,534
4,131	Heather Woodbridge	Depute Leader of the Council (to 19/02/2024). Leader of the Council (from 20/02/2024)	2,451	0	833	0	5,324
40,267	Total		42,513	0	9,968	0	37,906

Note 1 \* includes transfers in of pension benefits from other pension funds or schemes

Note 2 \*\* the Orkney Health and Care Committee was disestablished by Council on 07/12/2021 - it was also agreed that the Chair or Vice Chair of the Integration Joint Board, whichever was the Council appointment, should, from a Council perspective, act as spokesperson on all health, social care and social work matters, including attendance at the Health and Social Care Board of the Convention of Scottish Local Authorities.

All senior employees and Councillors shown in the tables above (below the age of 75) are members or can become members of the Local Government Pension Scheme (LGPS).

In accordance with guidance provided by the Scottish Government, the above figures reflect any transfer of pension benefits from another pension fund or scheme to their current employment and pension scheme. Para 5 of the schedule requires the remuneration report to include certain remuneration information of local authority subsidiary bodies. No remuneration is paid directly by these companies to the manager, or Elected Members.

# 6. Councillors' remuneration

The Council paid the following amounts to its Elected Members (Councillors) during the year:

	2023-2024	2024-2025
	£000	£000
Salaries	463	494
Mileage	13	12
Conferences and Courses	0	0
Travel Costs	30	27
Subsistence	18	16
Other Allowances and Expenses	3	1
Telephone and ICT Expenses	2	2
Reimbursed Costs	(20)	(21)
Total	509	531

The annual return of Councillors' salaries and expenses for 2024/25 is available for any member of the public to view at all Council libraries and public offices during normal working hours and is also available on the Council's website at www.orkney.gov.uk. Please follow the links on the Council's website as follows: <u>Councillors Record of Claims</u>

# 7. Remuneration of Employees

The following table gives a statement of the number of employees whose remuneration, excluding pension contributions, was in excess of £50,000 during 2024/25, in bands of £5,000. This information includes those senior employees who are subject to the fuller disclosure requirements in the tables above.

Remuneration Band	2023-2024 Number of employees	2024-2025 Number of employees
£165,000 to £169,999	0	0
£160,000 to £164,999	0	0
£155,000 to £159,999	0	0
£150,000 to £154,999	0	0
£145,000 to £149,999	0	0
£140,000 to £144,999	0	0
£135,000 to £139,999	0	0
£130,000 to £134,999	0	2
£125,000 to £129,999	3	0
£120,000 to £124,999	1	2
£115,000 to £119,999	0	3
£110,000 to £114,999	2	4
£105,000 to £109,999	5	0
£100,000 to £104,999	0	0
£95,000 to £99,999	2	2
£90,000 to £94,999	2	9
£85,000 to £89,999	10	7
£80,000 to £84,999	4	7
£75,000 to £79,999	9	10
£70,000 to £74,999	15	17
£65,000 to £69,999	16	16
£60,000 to £64,999	24	47
£55,000 to £59,999	64	80
£50,000 to £54,999	106	134
Total	263	340

# 8. Exit Packages

The regulations require the Remuneration Report to provide information on the number of exit packages awarded, in bandings of £20,000 up to £100,000 and thereafter in bandings of £50,000, along with the total cost of the exit packages within each band. The regulations also require disclosure of the number of compulsory redundancies and other agreed departures.

Exit Package Cost Band		per of ulsory dancies		of Other es Agreed		ber of Exit y Cost Band	Total Cost of Exit Packages in each Band		
Danu	2023- 2024	2024- 2025	2023- 2024	2024- 2025	2023- 2024	2024- 2025	2023- 2024 £000	2024- 2025 £000	
£0 - £19,999	0	0	0	0	0	0	0	0	
£20,000 - £39,999	0	0	0	1	0	1	0	18	
£40,000 - £59,999	0	0	0	0	0	0	0	0	
£60,000 - £79,999	0	0	0	0	0	0	0	0	
£80,000 - £99,999	0	0	0	0	0	0	0	0	
£100,000 - £149,999	0	0	0	0	0	0	0	0	
£150,000 - £199,999	0	0	0	1	0	1	0	196	
£200,000 - £299,999	0	0	0	0	0	0	0	0	
Total	0	0	0	2	0	2	0	214	

# 9. Trade Union (Facility Time Publication Requirements) Regulations 2017

The Council is required to report from 1 April 2017 a range of information on facility time made available to its employees who are trade union representatives.

For the reporting year 2024/25, the equivalent of 0.8 FTE (across 18 individuals) of paid facility time was made available, with an associated cost of  $\pounds$ 0.043M. This sum equates to 0.05% of the Council's overall staff costs.

Of the total time made available, 18 individuals spent between 1 - 50% of their time during the year on trade union-related activities.

Councillor Heather Woodbridge	Oliver D Reid
Leader	Chief Executive
30 June 2025	30 June 2025

# **Statements**

# **Movement in Reserves Statement**

This statement shows the movement in the year on the different reserves held by the Council, analysed into usable reserves (those reserves that can be applied to fund expenditure or to reduce local taxation) and unusable reserves. The surplus or deficit on the provision of services line shows the true economic cost of providing the Council's services, more details of which are shown in the comprehensive income and expenditure statement. These are different from the statutory amounts required to be charged to the General Fund Balance and the Housing Revenue Account for Council Tax-setting and dwellings rent-setting purposes. The net increase or (decrease) before transfers to other statutory reserves line shows the statutory General Fund Balance and the Housing Revenue Account Balance before any discretionary transfers to or from the other statutory reserves of the Council. Additional information to support these movements can be found in Note 22 to these accounts:

	General Fund Balance	HRA Balance	Harbour Reserve	Capital Fund	Capital Receipts Reserve	Capital Grants Unapplied	Renewals & Repairs Fund	Total Usable Reserves	Total Unusable Reserves	Total Reserves of the Authority
	£000	£000	£000	£000	£000	£000	£000	£000	£000	£000
Balances as at 1 April 2023	(28,491)	(503)	(211,678)	(1,219)	(2,046)	(20)	(6,804)	(250,761)	(561,550)	(812,311)
Movement in reserves during the year										
(Surplus) or deficit on the provision of services	123,023	1,105	997	0	0	0	0	125,125	0	125,125
Other Comprehensive Income and Expenditure	(101,607)	(1,612)	(26,652)	0	0	0	0	(129,871)	(8,709)	(138,580)
Total Comprehensive Income and Expenditure	21,416	(507)	(25 <i>,</i> 655)	0	0	0	0	(4,746)	(8,709)	(13,455)
Adjustments between accounting basis & funding basis under regulations (Note 8)	(2,385)	383	4,156	0	(34)	0	0	2,120	(2,120)	0
Net (Increase)/Decrease before Transfers to Earmarked Reserves Statutory and	19,031	(124)	(21 <i>,</i> 499)	0	(34)	0	0	(2,626)	(10,829)	(13,455)
Other Reserves										
Transfer (to) or from earmarked reserves Statutory and Other Reserves	(6,384)	(176)	5,694	81	0	0	785	0	0	0
(Increase)/Decrease in Year	12,647	(300)	(15,805)	81	(34)	0	785	(2,626)	(10,829)	(13,455)
Balance as at 31 March 2024	(15,844)	(803)	(227,483)	(1,138)	(2,080)	(20)	(6,019)	(253,387)	(572,379)	(825,766)
Movement in reserves during the year										
(Surplus) or deficit on provision of services	134,634	1,039	(2,999)	0	0	0	0	132,674		132,674
Other Comprehensive Income and Expenditure	(109,279)	(1,367)	(2,542)	0	0	0	0	(113,188)	(59,300)	(172,488)
Total Comprehensive Income and Expenditure	25,355	(328)	(5,541)	0	0	0	0	19,486	(59,300)	(39,814)
Adjustments between accounting basis & funding basis under regulations (Note 8)	(5,598)	790	(2,614)	0	(183)	0	0	(7,605)	7,605	0
Net (Increase)/Decrease before Transfers to Earmarked Reserves Statutory and	19,757	462	(8,155)	0	(183)	0	0	11,881	(51,695)	(39,814)
Other Reserves										
Transfer (to) or from earmarked reserves Statutory and Other Reserves	(17,705)	(242)	20,635	146	0	0	(2,833)	1	(1)	0
(Increase)/Decrease in Year	2,052	220	12,480	146	(183)	0	(2,833)	11,882	(51,696)	(39,814)
Balance as at 31 March 2025	(13,792)	(583)	(215,003)	(992)	(2,263)	(20)	(8,852)	(241,505)	(624,075)	(865,580)

# **Comprehensive Income and Expenditure Statement**

This statement shows the accounting cost of providing services and managing the Council during the year. It includes, on an accruals basis, all of the Council's day-to-day expenses and related income. It also includes transactions measuring the value of non-current assets actually consumed during the year and the real projected value of retirement benefits earned by employees during the year. The statement shows the accounting cost in accordance with generally accepted accounting practices, rather than the cost according to the statutory regulations that specify the net expenditure that councils need to take into account when setting the annual Council Tax charge. The required adjustments between accounting basis and funding basis under regulations are shown in the movement in reserves statement.

		2023-2024			2024-2025			
		£000	£000	£000	£000	£000	£000	
	Note	Expenditure	Income	Net	Expenditure	Income	Net	
Cultural and Recreation		9,143	(1,502)	7,641	9,492	(1,876)	7,616	
Education		53 <i>,</i> 860	(3,999)	49,861	57,365	(1,708)	55,657	
Roads and Transportation		29,782	(16,457)	13,325	30,926	(16,814)	14,112	
Housing Revenue Account		5,690	(4,585)	1,105	5 <i>,</i> 843	(4,804)	1,039	
Harbour Authority		20,665	(19,667)	998	23,494	(26,493)	(2,999)	
Housing Services		7,550	(5,030)	2,520	7,381	(5,336)	2,045	
Orkney Health & Care		71,836	(38,501)	33,335	76,148	(40,763)	35,385	
Planning and Development		6,436	(2,516)	3,920	9,227	(4,086)	5,141	
Environmental Services		6,718	(1,535)	5,183	7,214	(1,796)	5,418	
Other Services		11,294	(4,057)	7,237	13,362	(4,410)	8,952	
Non-Distributed Costs		0	0	0	308	0	308	
(Surplus)/Deficit on		222,974	(97,849)	125,125	240,760	(108,086)	132,674	
Continuing Operations								
Other Operating				73			150	
Expenditure	10							
Financing and Investment				(32,408)			(6,693)	
Income and Expenditure	11							
Taxation and Non-Specific				(97,536)			(106,645)	
Grant Income: Other	12							
(Surplus)/Deficit on				(4,746)			19,486	
Provision of Services								
Surplus on revaluation of				(726)			(29,756)	
non-current assets	13							
(Surplus)/Deficit on				(1,200)			700	
revaluation of financial								
assets at fair value through								
Other Comprehensive Income and Expenditure	22							
Remeasurement of the net	22			(6,783)			(30,242)	
Pension Fund				(0,703)			(30,242)	
Liability/(Assets)	33							
Other Comprehensive				(8,709)			(59,298)	
Income and Expenditure								
Total Comprehensive				(13,455)			(39,812)	
Income and Expenditure								
(Surplus)/Deficit								

# Balance Sheet as at 31 March 2025

The balance sheet shows the value as at 31 March 2025 of the assets and liabilities recognised by the Council. The net assets of the Council are matched by the reserves held by the Council. Reserves are reported in two categories. The first category comprises usable reserves, which are those reserves that the Council may use to provide services, subject to the need to maintain a prudent level of reserves and any statutory limitations on their use (for example the Capital Receipts Reserve, which may only be used to fund capital expenditure or to repay debt). The second category of reserves comprises that the Council is not able to use to provide services. This category includes reserves that hold unrealised gains and losses in the value of assets (for example the Revaluation Reserve), where amounts would only become available to provide services if the assets are sold, and reserves that hold timing differences shown as 'adjustments between accounting basis and funding basis under regulations' in the movement in reserves statement.

	Note	31 March 2024	31 March 2025
		£000	£000
Property, Plant & Equipment	13	467,474	491,083
Heritage Assets		957	970
Investment Property	14	24,690	23,008
Intangible Assets		355	258
Right of Use Assets	29	0	586
Long Term Investments	15	7,155	8,825
Long Term Debtors	15	5,776	4,108
Other Long Term Assets	33	141,853	174,258
Long Term Assets		648,260	703,096
Short Term Investments	15	259,979	251,894
Inventories	16	3,434	3,686
Short Term Debtors	17	12,042	12,463
Cash and Cash Equivalents	18	11,053	11,828
Assets held for sale	19	270	630
Current Assets		286,778	280,501
Short Term Borrowing	15	5,504	638
Short Term Creditors	20	23,791	25,405
Provisions	21	0	41,341
Right of Use Assets – Lease Liability	29	0	132
Current Liabilities		29,295	67,516
Provisions	21	39,977	0
Long Term Borrowing	15	40,000	50,000
Rights of Use Assets – Lease Liability	29	0	501
Long Term Liabilities		79,977	50,501
Net Assets		825,766	865,580
Usable Reserves	22	253,387	241,505
Unusable Reserves	22	572,379	624,075
		572,579	024,075
Total Reserves		825,766	865,580

The unaudited accounts were issued on 30 June 2025.

#### Gareth Waterson, BAcc., CA

**Corporate Director of Enterprise and Sustainable Regeneration 30 June 2025** 

# **Cash Flow Statement**

This statement shows the changes in cash and cash equivalents of the Council during the year. It shows how the Council generates and uses cash and cash equivalents by classifying cash flows as operating, investing and financing activities. The amount of net cash flows arising from operating activities is a key indicator of the extent to which the operations of the Council are funded by way of taxation and grant income or from the recipients of services provided by the Council. Investing activities represent the extent to which cash outflows have been made for resources that are intended to contribute to the Council's future service delivery. Cash flows arising from financing activities are useful in predicting claims on future cash flows by providers of capital (that is, borrowing) to the Council.

	2023-2024	2024-2025
	£000	£000
Net surplus or (deficit) on the provision of services	4,746	(19,486)
Adjustment to surplus or deficit on the provision of services for non-cash movements	(19,366)	14,760
Adjust for items included in the net surplus or deficit on the provision of services that	2,793	3,299
are investing and financing activities		
Net Cash flows from Operating activities	(11,827)	(1,427)
Net Cash flows from Investing Activities	1,370	588
Net Cash flows from Financing Activities	11,261	1,614
Net increase or decrease in cash and cash equivalents	804	775
Cash and cash equivalents at the beginning of the reporting period	10,249	11,053
Cash and cash equivalents at the end of the reporting period	11,053	11,828

#### **Cash Flow Statement: Operating activities**

	2023-2024	2024-2025
	£000	£000
Adjustment to surplus or deficit on the provision of services for non-cash movements		
Depreciation and Impairment losses	19,220	21,935
Revaluation (Gain)/Loss	(46)	(1,138)
Amortisation (included with depreciation above)	50	111
(Increase)/Decrease in Stock	(382)	(252)
(Increase)/Decrease in Debtors	(2,873)	1,854
(Increase)/Decrease in Creditors	(1,253)	1,753
Movements in the Pension Reserve not relating to actuarial changes	(3,569)	(2,163)
Carrying amount of non-current assets sold	343	558
Investment Income not involving movement of cash	(13,932)	4,491
Contributions to Other Reserves/Provisions	(11,570)	(14,240)
Movement in value of investment properties - included above in impairment & downward revaluations (& non-sale de-recognitions)	(5,354)	1,851
	(19,366)	14,760
Adjust for items included in the net surplus or deficit on the provision of services		
that are investing and financing activities		
Purchase of short-term (not considered to be cash equivalents) and long-term	15,894	6,890
investments (includes investments in associates, joint ventures and subsidiaries)		
Proceeds from short-term (not considered to be cash equivalents) and long-term	(13,101)	(3,591)
investments (includes investments in associates, joint ventures and subsidiaries)		
	2,793	3,299

# Cash Flow Statement: Investment Activities:

	2023-2024	2024-2025
	£000	£000
Purchase of PP&E, investment property and intangible assets	18,991	17,292
Purchase of Short-Term Investments (not considered to be cash equivalents)	(6,091)	(12,766)
Purchase of Long-Term Investments	0	0
Other Payments for Investing Activities	(338)	2,837
Proceeds from the sale of PP&E, investment property and intangible assets	(270)	(408)
Proceeds from Short Term Investments (not considered to be cash equivalents)	(5,346)	761
Proceeds from Long Term Investments	0	0
Capital Grants and Contribution Received	(8,528)	(9,872)
Other Receipts from Investing Activities	212	1,568
Net Cash flows from Investing Activities	(1,370)	(588)

# Cash Flow Statement: Financing Activities:

	2023-2024	2024-2025
	£000	£000
Cash receipts from Short- and Long-Term borrowing	0	0
Other Receipts from Financing Activities	(675)	(841)
Repayment of Short- and Long-Term borrowing	(14,972)	(4,971)
Other payments for Financing Activities	4,386	4,198
Net Cash flows from Financing Activities	(11,261)	(1,614)

# Notes to the Core Financial Statements

# **Note 1 Summary of Significant Accounting Policies**

The Financial Statements for the year ended 31 March 2025 have been prepared in accordance with proper accounting practice as per section 12 of the Local Government in Scotland Act 2003. Proper accounting practice comprises the Code of Practice on Local Authority Accounting in the United Kingdom (the Accounting Code), supported by International Financial Reporting Standards and recommendations made by the Local Authority (Scotland) Accounts Advisory Committee (LASAAC). The Annual Accounts have been prepared on a "going concern" basis. They are designed to give a true and fair view of the financial performance and position of the Council and comparative figures for the previous financial year are provided. There are no significant departures from these recommendations. The following accounting concepts have been considered in the application of accounting policies:

- **Going concern** the going concern concept assumes that the Council will continue in existence for the foreseeable future.
- **Relevance** the information in the financial statements is useful for assessing the Council's stewardship of public funds and for making economic decisions.
- **Materiality** information is included in the financial statements where the information is of such significance that it could influence the decisions or assessments of users of the information.
  - **Understandability** users of the financial statements are assumed to have a reasonable knowledge of accounting and local government.
  - Accruals basis the accruals concept requires the non-cash effects of transactions to be included in the financial statement for the year in which they occur, not in the period in which payment is made or income received.
  - **Reliability** information included in the financial statements faithfully represents the substance of transactions, is free from bias and material error, is complete within the bounds of materiality and cost, and has been prudently prepared.
  - **Primacy of legislative requirements** legislative requirements have priority over accounting principles in the event of conflict between legislation and the Accounting Code.

The accounts have been prepared under the historic cost convention, other than changes resulting from the revaluation of certain categories of non-current assets and financial instruments. The following accounting policies used in the preparation of the statements have been reviewed in line with changes made to the Accounting Code following the introduction of International Financial Reporting Standards.

# Changes in Accounting Practice and Estimates and Errors and Prior Period Adjustments

Changes in accounting policies are made only when required by proper accounting practices or the change provides more reliable or relevant information about the effect of transactions, other events and conditions on the authority's financial position or financial performance. A change in accounting policy requires a prior period adjustment.

Changes in accounting estimates are accounted for prospectively i.e.in the current and future years affected by the change, and do not give rise to a prior year adjustment.

Prior period adjustments arise as a result of a change in accounting policies or to correct a material error. Material errors discovered in prior period figures are corrected retrospectively by amending opening balances and comparative amounts for the prior period. Where a change in accounting policy is made, it is applied retrospectively (unless stated otherwise) by adjusting opening balances and comparative amounts for the new policy had always been applied.

# Accruals of Expenditure and Income

Activity is accounted for in the year that it takes place, not simply when cash payments are made or received. In particular:

- Revenue from the sale of goods is recognised when the Council transfers the significant risks and rewards of ownership to the purchaser, and it is probable that the economic benefits or service potential associated with the transaction will flow to the Council.
- Revenue from the provision of services is recognised when the Council can measure reliably the percentage of completion of the transaction and it is probable that the economic benefits or service potential associated with the transaction will flow to the Council.
- Supplies are recorded as expenditure when they are consumed. Where there is a gap between the date supplies are received and their consumption, they are carried as inventories on the Balance Sheet.
- Expenses in relation to services received (including those rendered by the Authority's officers) are recorded as expenditure when the services are received, rather than when payments are made.
- Interest payable on borrowings and receivable on investments is accounted for on the basis of the effective interest rate for the relevant financial instrument, rather than on the basis of the cash flows fixed or determined by the contract.
- Where income and expenditure have been recognised but cash has not been received or paid, a debtor or creditor for the relevant amount is recorded in the Balance Sheet. Where there is evidence that debts are unlikely to be settled, the balance of debtors is written down and a charge made to revenue for the income that might not be collected.

# **Cash and Cash Equivalents**

Cash is represented by cash in hand and deposits with financial institutions repayable without penalty on notice of not more than 24 hours. Cash equivalents are investments that mature in three months or less from the date of acquisition and that are readily convertible to known amounts of cash with insignificant risk of change in value.

In the Cash Flow Statement, cash and cash equivalents are shown net of bank overdrafts that are repayable on demand and form an integral part of the Authority's cash management.

### Charges for the Use of Assets

Services, support services and trading accounts are debited with the following amounts to record the cost of holding fixed assets during the year:

- · depreciation attributable to the assets used by the relevant service
- revaluation and impairment losses on assets used by the service where there are no accumulated gains in the Revaluation Reserve against which the losses can be written off
- amortisation of intangible fixed assets attributable to the service.

The Authority is not required to raise council tax to cover depreciation, revaluation and impairment losses or amortisations. However, it is required to make an annual provision from revenue to contribute towards the reduction in its overall borrowing requirement equal to loans fund principal charges. Depreciation, revaluation and impairment losses and amortisations are therefore replaced by loans fund principal in the General Fund Balance, by way of an adjusting transaction with the Capital Adjustment Account in the Movement in Reserves Statement for the difference between the two.

### Charities

Some of the charities or trust funds controlled by the Council are registered charities. The International Financial Reporting Standards (IFRS) based Code requires that where a trust fund is a registered charity, it should follow the reporting requirements of the Office of the Scottish Charity Regulator and should follow the Charities Statement of Recommended Practice (SORP). The financial statements for the Common Good Funds controlled by the Council have been produced in accordance with the Code of Practice for Local Government Accounting.

### **Employee Benefits**

### Benefits payable during employment

Short-term employee benefits (those that fall due wholly within 12 months of the year-end), such as wages and salaries, paid annual leave and paid sick leave, bonuses and non-monetary benefits (e.g., cars) for current employees, are recognised as an expense in the year in which employees render service to the Authority. An accrual is made against services in the Surplus or Deficit on the Provision of Services for the cost of holiday entitlements and other forms of leave earned by employees but not taken before the year-end and which employees can carry forward into the next financial year. The accrual is made at the remuneration rates applicable in the following financial year. Any accrual made is required under statute to be reversed out of the General Fund Balance by a credit to the Accumulating Compensated Absences Adjustment Account in the Movement in Reserves Statement.

#### **Termination benefits**

Termination benefits are amounts payable as a result of a decision by the Council to terminate an officer's employment before the normal retirement date or an officer's decision to accept voluntary redundancy. They are charged on an accruals basis to the Non-Distributed Costs line in the Comprehensive Income and Expenditure Statement when the Council is demonstrably committed to either terminating the employment of an officer or making an offer to encourage voluntary redundancy. The Council is only demonstrably committed to a termination when it has a detailed formal plan for the termination and it is without realistic possibility of withdrawal.

Where termination benefits involve the enhancement of pensions, statutory provisions require the General Fund balance to be charged with the amount payable by the Council to the pension fund or pensioner in the year, not the amount calculated according to the relevant accounting standards. In the Movement in Reserves Statement, appropriations are required to and from the Pensions Reserve to remove the notional debits and credits for pension enhancement termination benefits and to replace them with debits for the cash paid to the pension fund and pensioners and any such amounts payable but unpaid at the year-end.

#### Post-employment benefits

The Council participates in two formal pension schemes: The Local Government Pension Scheme which is administered by Orkney Islands Council; and the Scottish Teachers' Superannuation Scheme. Both schemes provide defined benefits to members. However, the liabilities for the teachers' scheme cannot be identified specifically to the Council, therefore the scheme is accounted for as if it were a defined contributions scheme – the Council does not recognise assets or liabilities related to the Teachers' Scheme as the liability for payment of pensions rests ultimately with the Scottish Government.

The Local Government Scheme is accounted for as a defined benefits scheme:

- The liabilities of the Orkney Islands Council pension fund attributable to the Authority are included in the Balance Sheet on an actuarial basis using the projected unit method i.e., an assessment of the future payments that will be made in relation to retirement benefits earned to date by employees, based on assumptions about mortality rates, employee turnover rates, etc, and projections of projected earnings for current employees.
- Liabilities are discounted to their value at current prices, using a discount rate of 2.4% based on the indicative rate of return on high quality corporate bonds.

Statutory provisions require the General Fund Balance to be charged with the amount payable by the Authority to the pension fund or directly to pensioners in the year, not the amount calculated according to the relevant accounting standards. In the Movement in Reserves Statement, this means that there are appropriations to and from the Pensions Reserve to remove the notional debits and credits for retirement benefits and replace them with debits for the cash paid to the pension fund and pensioners and any such amounts payable but unpaid at the year-end. The negative balance that arises on the Pensions Reserve thereby measures the beneficial impact on the General Fund of being required to account for retirement benefits on the basis of cash flows rather than as benefits are earned by employees.

The Notes to the Core Financial Statements provide further information.

### Events after the Balance Sheet date

Events after the Balance Sheet date are those events, both favourable and unfavourable, that occur between the end of the reporting period and the date when the Statements are authorised for issue. There are two types of events:

- Adjusting Event those that provide evidence of conditions that existed at the end of the reporting period, and the Statements are adjusted to reflect such events
- Non-adjusting events those that are indicative of conditions that arose after the reporting
  period, and the Statements are not adjusted. Where a category of events would have a material
  effect, disclosure is made in the notes of the nature of the event and its estimated financial
  effect.

Events taking place after the date of authorisation for issue are not reflected in the Statements.

#### **Financial Instruments**

#### **Financial Assets**

Financial assets are classified based on a classification and measurement approach that reflects the business model for holding the financial assets and their cashflow characteristics. There are three main classes of financial assets measured at:

- Amortised Cost
- Fair value through profit or loss (FVPL)
- Fair value through other comprehensive income (FVOCI)

The authority's business model is to hold investments to collect contractual cash flows. Financial assets are therefore classified as amortised cost, except those whose contractual payment are not solely payment of principal and interest (i.e., where the cash flows do not take the form of a basic debt instrument).

#### **Financial Assets Measured at Amortised Cost**

Loans and receivables are recognised on the Balance Sheet when the authority becomes a party to the contractual provisions of a financial instrument and are initially measured at fair value. They are then measured at their amortised cost. Annual credits to the Financing and Investment Income and Expenditure line in the Comprehensive Income and Expenditure Statement for interest receivable are based on the carrying amount of the asset multiplied by the effective rate of interest for the instrument. For most of the loans that the Authority has made, this means that the amount presented in the Balance Sheet is the outstanding principal receivable (plus accrued interest) and interest credited to the Comprehensive Income and Expenditure Statement is the amount receivable for the year in the loan agreement.

However, the Authority has made a number of loans to business and voluntary organisations at less than market rates (soft loans). When soft loans are made, a loss is recorded in the Comprehensive Income and Expenditure Statement (debited to the appropriate service) for the present value of the interest that will be foregone over the life of the instrument, resulting in a lower amortised cost than the outstanding principal. Interest is credited to the Financing and Investment Income and Expenditure line in the Comprehensive Income and Expenditure Statement at a marginally higher effective rate of interest than the rate receivable from the business and voluntary organisations, with the difference serving to increase the amortised cost of the loan in the Balance Sheet. Statutory provisions require that the impact of soft loans on the General Fund Balance is the interest receivable for the financial year – the reconciliation of amounts debited and credited to the Comprehensive Income and Expenditure Statement to the net gain required against the General Fund Balance is managed by a transfer to or from the Financial Instruments Adjustment Account in the Movement in Reserves Statement.

Any gains and losses that arise on the de-recognition of an asset are credited/debited to the Financing and Investment Income and Expenditure line in the Comprehensive Income and Expenditure Statement.

### Financial Assets at Fair Value through Other Comprehensive Income

Financial assets will be recognised at fair value through other comprehensive income classification if the following conditions are met:

- The entity's business model is to hold the financial asset to obtain benefits by collecting the contractual cash flows associated with the financial asset and selling the financial asst.
- The contractual cashflows arising from the financial asset are solely payments of principal and interest.

The Authority can also opt to classify any investment in equity instruments not held for trading purposes as a financial asset at Fair Value through Other Comprehensive Income.

### Expected Credit Loss Model

The authority recognises expected credit losses on all of its financial assets held at amortised cost or FVOCI, either on a 12-month or lifetime basis. The authority has adopted the simplified approach for the expected credit loss model which applies to lease receivables and contract assets. Only lifetime losses are recognised for trade receivables (debtors) held by the authority.

Impairment losses are calculated to reflect the expectation that the future cash flows might not take place because the borrower could default on their obligations. Credit risk plays a crucial part in assessing losses. Where risk has increased significantly since an instrument was initially recognised, losses are assessed on a lifetime basis. Where risk has not increased significantly or remains low, losses are assessed on the basis of 12-month expected losses.

The authority has used reasonable and supportable information available to support the measurement of lifetime expected losses on an individual instrument basis. It has therefore assessed losses for the portfolio on a collective basis.

The Authority has grouped the loans into two groups for assessing loss allowances:

- Group 1 these loans were made to local businesses as part of a Council initiative to provide economic development on the basis that systems were put in place to measure and monitor the risk of default for each of the businesses that was provided with a loan. Loss allowances for these loans can be assessed on an individual basis.
- Group 2 for the residual group of loans, including self-build housing loans, the Authority relies on past due information and calculates losses based on lifetime credit losses for all loans more than 30 days past due.

#### Financial Assets Measured at Fair Value through Profit or Loss

Financial assets that are measured at FVPL are recognised on the Balance Sheet when the Authority becomes a party to the contractual provisions of a financial instrument and are initially measured and carried at fair value. Fair value gains and losses are recognised as they arrive in the Surplus or Deficit on the Provision of Services.

The fair value measurements of the financial assets are based on the following techniques:

- instruments with quoted market prices the market price.
- other instruments with fixed and determinable payments discounted cash flow analysis.

All movements in the fair value are recognised in full through the Income and Expenditure Statement.

The inputs to the measurement techniques are categorised in accordance with the following three levels:

- Level 1 inputs quoted prices (unadjusted) in active markets for identical assets that the authority can access at the measurement date.
- Level 2 inputs inputs other than quoted prices included within Level 1 that are observable for the asset, either directly or indirectly.
- Level 3 inputs unobservable inputs for the asset.

Any gains and losses that arise on the derecognition of the asset are credited or debited to the Financing and Investment Income and Expenditure line in the Comprehensive Income and Expenditure Statement.

#### **Financial Liabilities**

Financial liabilities are recognised on the Balance Sheet when the Council becomes a party to the contractual provisions of a financial instrument and initially measured at fair value and carried at their amortised cost. Annual charges to the Financing and Investment Income and Expenditure line in the Comprehensive Income and Expenditure Statement for interest payable are based on the carrying amount of the liability, multiplied by the effective rate of interest for the instrument. The effective interest rate is the rate that exactly discounts estimated future cash payments over the life of the instrument to the amount at which it was originally recognised. For most of the borrowings that the Council has, this means that the amount presented in the Balance Sheet is the outstanding principal repayable (plus accrued interest) and interest charged to the Comprehensive Income and Expenditure Statement is the amount payable for the year according to the loan agreement.

Where premiums and discounts have been charged to the Comprehensive Income and Expenditure Statement, regulations allow the impact on the General Fund Balance to be spread over future years. The Council has a policy of spreading the gain/loss over the term that was remaining on the loan against which the premium was payable or discount receivable when it was repaid. The reconciliation of amounts charged to the Comprehensive Income and Expenditure Statement to the net charge required against the General Fund Balance is managed by a transfer to or from the Financial Instruments Adjustment Account in the Movement in Reserves Statement.

#### Loans Fund

Under the Local Authority (Capital Finance and Accounting) (Scotland) Regulation 2016, the Council operates a statutory Loans Fund which is administered with the 2016 Regulations, proper accounting practices and prudent financial management.

All loans raised are paid into the Fund and advances are made to Services to finance capital expenditure during the year.

Repayments to the Loans Fund are calculated on a prudential basis using the asset life method where the annual repayments of principal are calculated as equal instalments based on the initial life and value of the asset.

Interest on the Loans Fund advances has been calculated and allocated to the Comprehensive Income and Expenditure Statement.

#### Foreign Currency Translation

Where the Authority has entered into a transaction denominated in a foreign currency, the transaction is converted into sterling at the exchange rate applicable on the date the transaction was effective. Where amounts in foreign currency are outstanding at the year-end, they are reconverted at the spot exchange rate at 31 March. Resulting gains or losses are recognised in the Financing and Investment Income and Expenditure line in the Comprehensive Income and Expenditure Statement.

#### **Government Grants and other Contributions**

Whether paid on account, by instalments or in arrears, government grants and third-party contributions and donations are recognised as due to the Council when there is reasonable assurance that:

- the Council will comply with the conditions attached to the payments, and
- the grants or contributions will be received.

Amounts recognised as due to the Council are not credited to the Comprehensive Income and Expenditure Statement until conditions attaching to the grant or contribution have been satisfied. Conditions are stipulations that specify that the future economic benefits or service potential embodied in the asset acquired using the grant or contribution are required to be consumed by the recipient as specified or future economic benefits or service potential must be returned to the transferor.

Monies advanced as grants and contributions for which conditions have not been satisfied are carried in the Balance Sheet as creditors. When conditions are satisfied, the grant or contribution is credited to the relevant service line (attributable revenue grants/contributions) or Taxation and Non-Specific Grant Income (non-ring-fenced revenue grants and all capital grants) in the Comprehensive Income and Expenditure Statement. Where capital grants are credited to the Comprehensive Income and Expenditure Statement, they are reversed out of the General Fund Balance in the Movement in Reserves Statement. Where the grant has yet to be used to finance capital expenditure, it is posted to the Capital Grants Unapplied Account. Where it has been applied, it is posted to the Capital Adjustment Account. Amounts in the Capital Grants Unapplied Account are transferred to the Capital Adjustment Account once they have been applied.

#### Intangible Assets

Expenditure on non-monetary assets that do not have physical substance but are controlled by the Council as a result of past events (e.g., software licences) is capitalised when it is expected that future economic benefits or service potential will flow from the intangible asset to the Council.

Intangible assets are measured initially at cost. Amounts are not revalued, as the fair value of the assets held by the Council cannot be determined by reference to an active market. The depreciable amount of an intangible asset is amortised over its useful life to the relevant service line(s) in the Comprehensive Income and Expenditure Statement. Where expenditure on intangible assets qualifies as capital expenditure for statutory purposes, amortisation, impairment losses and disposal gains and losses are not permitted to have an impact on the General Fund Balance. The gains and losses are therefore reversed out of the General Fund Balance in the Movement in Reserves Statement and posted to the Capital Adjustment Account and the Capital Receipts Reserve.

#### Interests in Companies and Other Entities

The Authority has material interests in companies and other entities that have the nature of subsidiaries and associates and require it to prepare group accounts. In the Authority's own singleentity accounts, the interests in companies and other entities are recorded as financial assets at cost, less any provision for losses, or available-for-sale financial assets (i.e., at fair value).

#### Inventories

Inventories (generally consumable stock) are included in the Balance Sheet at the lower of cost and net realisable value.

#### **Investment Property**

Investment properties are those that are used solely to earn rentals and/or for capital appreciation. The definition is not met if the property is used in any way to facilitate the delivery of services or production of goods or is held for sale.

Investment properties are measured initially at cost and subsequently at fair value, based on the amount at which the asset could be exchanged between knowledgeable parties at arm's length. Properties are not depreciated but are revalued annually according to market conditions at the yearend. Gains and losses on revaluation are posted to the Financing and Investment Income and Expenditure line in the Comprehensive Income and Expenditure Statement. The same treatment is applied to gains and losses on disposal.

Rentals received in relation to investment properties are credited to the Financing and Investment Income line and result in a gain for the General Fund Balance. However, revaluation and disposal gains and losses are not permitted by statutory arrangements to have an impact on the Balance. The gains and losses are therefore reversed out of the General Fund Balance in the Movement in Reserves Statement and posted to the Capital Adjustment Account.

### Leases

Leases are classified as finance leases where the terms of the lease transfer substantially all the risks and rewards incidental to ownership of the property from the lessee to the lessor. All other leases are classified as operating leases. Where a lease covers both land and buildings, the land and buildings elements are considered separately for classification. Arrangements that do not have the legal status of a lease but convey a right to use an asset in return for payment are accounted for under this policy where fulfilment of the arrangement is dependent on the use of specific assets.

# **Operating Leases (Council as lessor)**

Where the Council grants lease over a property or an item of plant or equipment, the asset is retained in the Balance Sheet. Rental income is credited to the Comprehensive Income and Expenditure Statement. Credits are made on a straight-line basis over the life of the lease, even if this does not match the pattern of payments (e.g., there is a rent-free period at the commencement of the lease). Initial direct costs incurred in negotiating and arranging the lease are added to the carrying amount of the asset and charged as an expense over the lease term on the same basis as the rental income.

# **Operating Leases (Council as lessee)**

At the inception of a contract, the arrangement is assessed as to whether it contains a lease. If it contains a lease if it conveys the right to control the use of an identified asset for a period of time. If the contract is assessed to contain a lease, then the right of use asset is capitalised on the balance sheet, with a corresponding lease liability. The payment of the lease is split between an interest expense in the comprehensive income and expenditure statement and a write down of the lease liability in the balance sheet.

# **Overheads and Central Support Costs**

The costs of overheads and support services are charged to service segments in accordance with the Council's arrangements for accountability and financial performance. The total absorption costing principle is used – the full cost of overheads and support services are shared between users in proportion to the benefits received, except for:

- Corporate and Democratic Core costs relating to the Authority's status as a multi-functional, democratic organisation.
- Non-Distributed Costs the cost of discretionary benefits awarded to employees retiring early and any depreciation and impairment losses chargeable on surplus assets in Property, Plant and Equipment.

These two cost categories are accounted for as separate headings in the Comprehensive Income and Expenditure Statement, as part of Net Expenditure on Continuing Services.

### Property, Plant and Equipment

Assets that have physical substance and are held for use in the production or supply of goods or services, for rental to others or for administrative purposes and that are expected to be used during more than one financial year are classified as Property, Plant and Equipment.

### Recognition

Expenditure on the acquisition, creation or enhancement of Property, Plant and Equipment is capitalised on an accruals basis, provided that it is probable that the future economic benefits or service potential associated with the item will flow to the Council and the cost of the item can be measured reliably. Expenditure that maintains but does not add to an asset's potential to deliver future economic benefits or service potential (i.e., repairs and maintenance) is charged as an expense when it is incurred.

#### Measurement

Assets are initially measured at cost, comprising:

- the purchase price.
- any costs attributable to bringing the asset to the location and condition necessary for it to be capable of operating in the manner intended by management.

The cost of assets acquired other than by purchase is deemed to be its fair value, unless the acquisition will not increase the cash flows of the Council. In the latter case, the cost of the acquisition is the carrying amount of the asset given up by the Council. The valuation of work-in-progress is based on cost plus an appropriate proportion of overheads, together with attributable profits and allowances for foreseeable losses.

Plant, furniture and computer equipment costing less than £10,000 are not treated as fixed assets but are charged to the revenue account. This de minimis level does not apply where certain categories of these assets are grouped together and form part of the approved capital programme.

Donated assets are measured initially at fair value. The difference between fair value and any consideration paid is credited to the Taxation and Non-Specific Grant Income line of the Comprehensive Income and Expenditure Statement, unless the donation has been made conditionally. Until conditions are satisfied, the gain is held in the Donated Assets Account. Where gains are credited to the Comprehensive Income and Expenditure Statement, they are reversed out of the General Fund Balance to the Capital Adjustment Account in the Movement in Reserves Statement.

Assets are then carried in the Balance Sheet using the following measurement bases:

- infrastructure, community assets and assets under construction depreciated historical cost.
- council dwellings fair value, determined using the Beacon Principle of valuation which
  reduces the open market value (OMV) of a property by a percentage factor based on existing
  use value for social housing (EUV-SH).
- all other assets fair value, determined as the amount that would be paid for the asset in its existing use (existing use value – EUV). Operational assets are shown at the lower of net current replacement cost or net realisable value in existing use. Non-operational assets are shown at the lower of net current replacement cost or net realisable value.
- heritage assets premium market valuation.

Where there is no market-based evidence of fair value because of the specialist nature of an asset, depreciated replacement cost is used as an estimate of fair value.

Assets included in the Balance Sheet at fair value are revalued sufficiently regularly to ensure that their carrying amount is not materially different from their fair value at the year-end, but as a minimum every five years. Valuations are undertaken by Robert Eunson, Assessor to the Orkney and Shetland Valuation Joint Board, who is MRICS qualified. Increases in valuations are matched by credits to the Revaluation Reserve to recognise unrealised gains.

Where decreases in value are identified, the revaluation loss is accounted for as follows:

- where there is a balance of revaluation gains for the asset in the Revaluation Reserve, the carrying amount of the asset is written down against that balance (up to the amount of the accumulated gains).
- where there is no balance in the Revaluation Reserve or insufficient balance, the carrying
  amount of the asset is written down against the relevant service line(s) in the Comprehensive
  Income and Expenditure Statement.

The Revaluation Reserve contains revaluation gains recognised since 1 April 2007 only, the date of its formal implementation. Gains arising before that date have been consolidated into the Capital Adjustment Account.

#### Fair Value Measurement

The authority measures some of its non-financial assets such as surplus assets and investment properties and some of its financial instruments such as equity shareholdings at fair value at each reporting period. Fair value is the price that would be received to sell an asset in an orderly transaction between market participants at the measurement date. The fair value measurement assumes that the transaction to sell the asset or transfer the liability takes place either:

- in the principal market for the asset or liability, or
- in the absence of a principal market, in the most advantageous market for the asset or liability.

The authority measures the fair value of an asset or liability using the assumptions that market participants would use when pricing the asset or liability, assuming market assumptions act in their economic best interest.

### Impairment

Assets are assessed at each year-end as to whether there is any indication that an asset may be impaired. Where indications exist, and any possible differences are estimated to be material, the recoverable amount of the asset is estimated and, where this is less than the carrying amount of the asset, an impairment loss is recognised for the shortfall.

# Disposals

When it becomes probable that the carrying amount of an asset will be recovered principally through a sale transaction rather than through its continuing use, it is reclassified as an Asset Held for Sale. The asset is revalued immediately before reclassification and then carried at the lower of this amount and fair value less costs to sell. Where there is a subsequent decrease to fair value less costs to sell, the loss is posted to the Other Operating Expenditure line in the Comprehensive Income and Expenditure Statement. Gains in fair value are recognised only up to the amount of any previous losses recognised in the Surplus or Deficit on Provision of Services. Depreciation is not charged on Assets Held for Sale. Assets that are to be abandoned or scrapped are not reclassified as Assets Held for Sale.

When an asset is disposed of or decommissioned, the carrying amount of the asset in the Balance Sheet (whether Property, Plant and Equipment or Assets Held for Sale) is written off to the Other Operating Expenditure line in the Comprehensive Income and Expenditure Statement as part of the gain or loss on disposal. Receipts from disposals (if any) are credited to the same line in the Comprehensive Income and Expenditure Statement also as part of the gain or loss on disposal (i.e., netted off against the carrying value of the asset at the time of disposal). Any revaluation gains accumulated for the asset in the Revaluation Reserve are transferred to the Capital Adjustment Account.

### Depreciation

Depreciation is provided for on all Property, Plant and Equipment assets by the systematic allocation of their depreciable amounts over their useful lives. An exception is made for assets without a determinable finite useful life (i.e., freehold land and certain Community Assets), investment properties and assets that are not yet available for use (i.e., assets under construction).

Depreciation is charged in full in the year of acquisition and no charge made in the year of disposal. Depreciation is calculated on the following bases:

- dwellings and other buildings straight-line allocation over 10 years up to 100 years as estimated by the Council Valuer.
- vehicles, plant and equipment straight-line allocation over 3 years up to 30 years.
- infrastructure straight-line allocation over 40 years up to 80 years, with a few exceptions for longer lifespans in respect of stone-built piers.

General Fund services are charged with depreciation where appropriate for the use of assets no matter how they are financed.

Where a Property, Plant and Equipment asset has major components whose cost is significant in relation to the total cost of the item, the components are depreciated separately. Significance is determined by comparing a component's cost against the overall cost of an asset, and a component is deemed significant if its cost is 10% or more of the total asset cost. The de-minimis threshold for componentisation is £0.500M.

Revaluation gains are also depreciated, with an amount equal to the difference between current value depreciation charged on assets and the depreciation that would have been chargeable based on their historical cost being transferred each year from the Revaluation Reserve to the Capital Adjustment Account.

#### Heritage Assets

The Council's Heritage Assets are assets that are held by the Council principally for their contribution to knowledge and/or culture. They are recognised and measured, including treatment of revaluation gains and losses, in accordance with the Council's policies on Property, Plant and Equipment.

There is no depreciation charged on the Heritage Assets because it has been estimated that the assets have a useful life of such length that any depreciation charge on the asset will be negligible and can be ignored on the basis of materiality. The Council considers that the Heritage Assets held by the Council will have indeterminate lives and a high residual value; hence the Council does not consider it appropriate to charge depreciation for the assets. There will therefore be no change to the depreciation charged in the financial statements in relation to the Council's Heritage Assets.

#### Provisions, Contingent Liabilities & Contingent Assets

Provisions are made where an event has taken place that gives the Council a legal or constructive obligation that probably requires settlement by a transfer of economic benefits or service potential, and a reliable estimate can be made of the amount of the obligation. Provisions are charged as an expense to the appropriate service line in the Comprehensive Income and Expenditure Statement in the year that the Council becomes aware of the obligation and measured at the best estimate at the balance sheet date of the expenditure required to settle the obligation, taking into account relevant risks and uncertainties.

When payments are eventually made, they are charged to the provision carried in the Balance Sheet. Estimated settlements are reviewed at the end of each financial year – where it becomes less than probable that a transfer of economic benefits will now be required (or a lower settlement than anticipated is made), the provision is reversed and credited back to the relevant service. Where some or all of the payment required to settle a provision is expected to be recovered from another party (e.g., from an insurance claim), this is only recognised as income for the relevant service if it is virtually certain that reimbursement will be received if the Council settles the obligation.

The Council has made provision, based on past experience, for the loss of local taxation income arising from bad and doubtful debts, with all debts over two years old being fully provided for. Provision has also been made for bad and doubtful debts for all other items of income.

#### **Contingent Liabilities**

A contingent liability arises where an event has taken place that gives the authority a possible obligation whose existence will only be confirmed by the occurrence or otherwise of uncertain future events not wholly within the control of the authority. Contingent liabilities also arise in circumstances where a provision would otherwise be made but either it is not probable that an outflow of resources will be required, or the amount of the obligation cannot be measured reliably.

Contingent liabilities are not recognised in the Balance Sheet but disclosed in a note to the accounts.

### **Contingent Assets**

A contingent asset arises where an event has taken place that gives the authority a possible asset whose existence will only be confirmed by the occurrence or otherwise of uncertain future events not wholly within the control of the authority.

Contingent assets are not recognised in the Balance Sheet but disclosed in a note to the accounts where it is probable that there will be an inflow of economic benefits or service potential.

#### Reserves

Reserves are created by appropriating amounts out of the General Fund Balance in the Movement in Reserves Statement. When expenditure to be financed from a reserve is incurred, it is charged to the appropriate service in that year to score against the Surplus/Deficit on the Provision of Services in the Comprehensive Income and Expenditure Statement. The reserve is then appropriated back into the General Fund Balance in the Movement in Reserves Statement so that there is no net charge against council tax for the expenditure. The level of reserves held are subject to an annual review as part of the budget setting process.

Certain reserves are kept to manage the accounting processes for non-current assets, financial instruments and retirement benefits and that do not represent usable resources for the Authority – these reserves are explained in the relevant policies below.

The two capital reserves arising from the system of capital accounting are the Revaluation Reserve and the Capital Adjustment Account. The former of these represents the store of gains on revaluation of fixed assets not yet realised through sales and the latter relates to amounts set aside from capital resources to meet past expenditure.

The Financial Instruments Adjustment Account is a balancing account to allow for differences in statutory requirements and proper accounting practices for lending and borrowing by the Council, i.e., the restatement of "financial instruments" to "fair value".

The Pension Reserve arises from the IAS19 accounting disclosures for retirement benefits and recognises the Council's share of actuarial gains and losses in the Orkney Islands Council Pension Fund and the change in the Council's share of the Pension Fund net liability chargeable to the Comprehensive Income and Expenditure Statement.

#### **Revenue Expenditure Funded from Capital under Statute**

Expenditure incurred during the year that may be capitalised under statutory provisions but does not result in the creation of a non-current asset has been charged as expenditure to the relevant service in the Comprehensive Income and Expenditure Statement in the year. Where the Council has determined to meet the cost of this expenditure from existing capital resources or by borrowing, a transfer in the Movement in Reserves Statement from the General Fund Balance to the Capital Adjustment Account then reverses out the amounts charged so that there is no impact on the level of council tax.

#### VAT

VAT payable is included as an expense only to the extent that it is not recoverable from Her Majesty's Revenue and Customs. VAT receivable is excluded from income.

# Note 2 Accounting Standards Issued but not yet adopted

The Code requires the disclosure of information relating to the impact of an accounting change that will be required by a new standard that has been issued but not yet adopted. The Code required implementation from 1 April 2025, therefore there is no impact on the 2024/25 financial statements. This applies to the adoption of the following new or amended standards within the 2024-2025 Code:

- IAS 21 The Effects of Changes in Foreign Exchange Rate (Lack of Exchangeability) issued in August 2023. This amendment introduces requirements to assess whether a currency is exchangeable and how to determine a spot exchange rate if it is not.
- IFRS 17 Insurance Contracts issued in May 2017 but adopted in 25/26. This replaces IFRS 4 and sets out principles for recognition, measurement, presentation and disclosure of insurance contracts. This aims to make reporting more comparable between different entities.
- Changes to the measurement of non-investment assets within the 2025/26 Code include adaptations and interpretations of IAS 16 Property, Plant and Equipment and IAS 38 Intangible Assets.

The changes will be effective from 1 April 2025 and are not expected to have a material impact on the Council's financial statements.

# Note 3 Critical Judgements in Applying Accounting Policies

In applying accounting policies, the Council has had to make certain judgements about complex transactions or those involving uncertainty about future events. The critical judgements made in the Statement of Accounts are:

Public Sector Funding: There is a high degree of uncertainty about future funding levels for local government. However, the Council has determined that this uncertainty is not yet sufficient to provide an indication that the assets of the Council might be impaired as a result of a need to close facilities and reduce levels of service provision.

Asset Valuations: The Council's appointed valuer of property assets carries out regular reviews of the value of assets reported in the Balance Sheet and any significant changes in value are processed as asset revaluations or impairments. These values are based on their professional opinion using available market information at the time of assessment. There is no indication that the Council's investment properties have suffered a material valuation uncertainty or impact as a result of the recent market conditions and as a result, rental levels and renewals appear to have been unaffected to any material degree, allowing for normal vacancy rates at any given time.

# Note 4 Assumptions made about the Future

The Annual Accounts contain estimated figures that are based on assumptions made by the Council about the future or that are otherwise uncertain. Estimates are made taking into account historical experience, current trends and other relevant factors. However, because balances cannot be determined with certainty, actual results could be materially different from the assumptions and estimates.

The items in the Council's Balance Sheet as at 31 March 2025 for which there is significant risks of material adjustment in the forthcoming financial year are as follows:

Item	Uncertainties	Effect if results differ from assumption	
Property, Plant & Equipment	Assets are depreciated over useful lives that are dependent on assumptions about the level of repairs and maintenance that will be incurred in relation to individual assets. The current economic climate makes it uncertain that the Authority will be able to sustain its current spending on repairs and maintenance, bringing into doubt the useful lives assigned to assets. There is currently valuation uncertainty in relation to Property, Plant and Equipment due to the current turmoil in the economic markets which is affecting real estate markets and material prices globally.	If the useful life of assets is reduced, depreciation increases and the carrying amount of the assets falls. It is estimated that the annual depreciation charge for Property, Plant and Equipment would increase by £2.321M for every year that useful lives had to be reduced.	
Pensions Liability	Estimation of the net liability to pay pensions depends on a number of complex judgements relating to the discount rate used, the rate at which salaries are projected to increase, changes in retirement ages, mortality rates and expected returns on pension fund assets. A firm of consulting actuaries is engaged to provide the Council with expert advice about the assumptions to be applied.	The effects on the net pensions liability of changes in individual assumptions can be measured. For instance, a 0.1% decrease in the discount rate assumption would result in an increase in the pension liability of £5.627M. The impact of the change of various assumptions is shown in note 33.	
Debt Impairment	At 31 March 2025, the Council had a balance for trade debtors of £12.463M. A review of significant balances suggested that an impairment of doubtful debts of 22.77% (£2.838M) was appropriate. However, in the current economic climate it is not certain that such an allowance would be sufficient.	If collection rates were to deteriorate, an increase of 10% of the amount of the impairment of doubtful debts would require an additional £1.243M to be set aside as an allowance.	
Flotta Oil Terminal Decommissioning	At 31 March 2025, the Council has a recognised a contractual commitment in respect of the future decommissioning of the Flotta Oil Terminal as a provision of £41.341M	The provision is updated annually by RPI, as at 28 February, for the effects of inflation. A 1.0% increase in inflation in excess of the budgeted assumptions would require a further £0.413M to be provided for.	
Fair Value Measurement	When the fair value of financial assets and liabil prices in active markets (i.e, Level 1 inputs), thei techniques. Where possible, the inputs to these observable data, but where this is not possible j values. These judgements typically include cons However, changes in the assumptions used coul assets and liabilities.	ir fair value is measured using valuation valuation techniques are based on udgement is required in establishing fair ideration such as uncertainty and risk.	
Asset Valuation	The obsolescence rates used in the valuation process have been set through valuer judgement, using various data sources, for example, past experience, Scottish Assessors Association Practice Notes (Contractor's valuations), consideration of asset versus modern equivalent, and market comparison. The sensitivity of this assumption in the valuation process shows that where the building is relatively modern, and still close to the template for a modern replacement, the depreciation rates are starting low, and the impact is modest, but where the asset is more obsolete the change in value caused by variation in the depreciation rates are more pronounced. For example, a change of +/- 5% in the obsolescence rates used in the valuation Orkney's schools valued at DRC at £154,282,000 would result in a change in value of -£2,314,000 to £2,160,000, or -1.5% to 1.4%.		

# Note 5 Material Items of Income and Expenditure

All material items are disclosed on the face of the Comprehensive Income and Expenditure Statement.

# Note 6 Events after the Balance Sheet Date

The Section 95 Officer, being the officer responsible for the Council's financial affairs, signed the Draft Annual Accounts on 30 June 2025. Events taking place after this date are not reflected in the financial statements or notes. Where events taking place before this date provided information about conditions existing at 31 March 2025, the figures in the financial statements and notes have been adjusted in all material respects to reflect the impact of this information.

# Note 7 Expenditure and Funding Analysis

This note provides a reconciliation of the main adjustments to the Net Expenditure to Fund Balances to arrive at the amounts in the Comprehensive Income and Expenditure Statement.

The Expenditure and Funding Analysis is structured in accordance with the Council's Management structure and shows how the expenditure is allocated for decision making purposes between the Authority's Services. Income and Expenditure accounted for under generally accepted accounting practices is presented more fully in the Comprehensive Income and Expenditure Statement.

	Net Funerality of	Adjustment Between	
	Net Expenditure to Fund	Funding & Accounting	Net Expenditure in
2024-2025	Balances	Basis	CIES
	£000	£000	£000
Education	48,888	6,769	55,657
Cultural and Recreation	5,190	2,425	7,615
Orkney Health & Care	32,919	2,465	35,384
Roads and Transportation	12,748	1,364	14,112
Environmental Services	4,740	678	5,418
Other Services	11,707	4,432	16,139
Housing Revenue Account	221	818	1,039
Harbour Authority	(2,077)	(921)	(2,998)
Non-Distributed Costs	0	308	308
Cost of Service	114,336	18,338	132,674
Other Income and Expenditure	(99,264)	(13,924)	(113,188)
Deficit/(Surplus) For Year	15,072	4,414	19,486

#### Expenditure and Income Analysed by Nature

2024-2025	£000
Expenditure	
Staff Costs	96,948
Property Costs	20,332
Supplies & Services	12,031
Transport Costs	8,923
Administration Costs	2,170
Apportioned Costs	9,920
Third Party Payments	31,262
Transfer Payments	13,206
Miscellaneous Expenditure	40,494
Capital & Financing Charges	22,076
Income	
Government Grants	94,888
Other Grants, Reimbursements & Contributions	62,327
Rents & Lettings	7,578
Sales	1,512
Interest & Loans	11,144
Fees & Charges	46,582
Apportioned Income	12,711
Miscellaneous Income	1,134
(Surplus)/Deficit on provision of services	19,486

	General Fund	Housing Revenue Account	Harbour Authority	Total
	£000	£000	£000	£000
Balance as at 1 April 2024	(15,844)	(803)	(227,483)	(244,130)
Deficit/(Surplus) For Year	2,052	220	12,480	14,752
Balance as at 31 March 2025	(13,792)	(583)	(215,003)	(229,378)

This note provides a reconciliation of the main adjustments to Net Expenditure Chargeable to the General Fund, HRA and Harbour Balances to arrive at the amounts in the Comprehensive Income and Expenditure Statement.

The adjustments between funding and accounting basis totalling £5.160M includes transfers to/(from) the repairs and renewals fund and the Capital Statutory Fund of £2.688M as detailed in Note 9 to the Accounts.

After allowing for the transfer to the repairs and renewals fund, the remaining adjustments between Funding and Accounting Basis relate to the General Fund, Housing Revenue Account and the Harbour Authority and are explained in the Movement in Reserves Statement.

2023-2024	Net Expenditure to Fund Balances	Adjustment Between Funding & Accounting Basis	Net Expenditure in CIES
	£000	£000	£000
Education	43,856	6,005	49,861
Cultural and Recreation	5,464	2,177	7,641
Orkney Health & Care	30,885	2,450	33,335
Roads and Transportation	9,121	4,204	13,325
Environmental Services	4,526	657	5,183
Other Services	10,984	2,693	13,677
Housing Revenue Account	(300)	1,405	1,105
Harbour Authority	983	15	998
Non-Distributed Costs	0	0	0
Cost of Service	105,519	19,606	125,125
Other Income and Expenditure	(117,215)	(12,656)	(129,871)
Deficit/(Surplus) For Year	(11,696)	6,950	(4,746)

2023-2024	£000
Expenditure	
Staff Costs	88,277
Property Costs	19,557
Supplies & Services	10,835
Transport Costs	8,441
Administration Costs	2,262
Apportioned Costs	9,846
Third Party Payments	29,729
Transfer Payments	10,864
Miscellaneous Expenditure.	42,912
Capital & Financing Charges	10,219
Income	
Government Grants	88,857
Other Grants, Reimbursements & Contributions	58,847
Rents & Lettings	7,070
Sales	1,389
Interest & Loans	27,764
Fees & Charges	39,542
Apportioned Income	12,575
Miscellaneous Income	1,644
(Surplus)/Deficit on provision of services	(4,746)

	General Fund	Housing Revenue Account	Harbour Authority	Total
	£000	£000	£000	£000
Balance as at 1 April 2023	(28,490)	(503)	(211,678)	(240,671)
Deficit/(Surplus) For Year	12,646	(300)	(15,805)	(3,459)
Balance as at 31 March 2024	(15,844)	(803)	(227,483)	(244,130)

This note provides a reconciliation of the main adjustments to Net Expenditure Chargeable to the General Fund, HRA and Harbour Balances to arrive at the amounts in the Comprehensive Income and Expenditure Statement. The relevant transfer between reserves is explained in the Movement in Reserves Statement.

	Accounting for Capital Note 1	Accounting for Pensions Note 2	Other Adjustments Note 3	Transfer to/from Reserves	Total Adjustments
2024-2025	£000	£000	£000	£000	£000
Education	5,828	732	139	70	6,769
Cultural and Recreation	1,753	145	7	521	2,426
Orkney Health & Care	1,332	1,124	9	0	2,465
Roads and Transportation	4,242	289	1	(3,168)	1,364
Environmental Services	534	142	0	1	677
Other Services	(5,647)	(4,329)	18	14,390	4,432
Housing Revenue Account	(777)	(14)	0	1,609	818
Harbour Authority	1,276	(179)	(3)	(2,015)	(921)
Non-Distributed Costs	0	0	0	308	308
Cost of Service	8,541	(2,090)	171	11,716	18,338
Other Income and Expenditure	1,966	(73)	24	(15,841)	(13,924)
Deficit/(Surplus) For Year	10,507	(2,163)	195	(4,125)	4,414

	Accounting for Capital Note 1	Accounting for Pensions Note 2	Other Adjustments Note 3	Transfer to/from Reserves	Total Adjustments
2023-2024	£000	£000	£000	£000	£000
Education	5,814	472	(430)	148	6,004
Cultural and Recreation	1,692	94	1	390	2,177
Orkney Health & Care	1,347	747	25	331	2,450
Roads and Transportation	4,094	181	(1)	(70)	4,204
Environmental Services	538	93	0	26	657
Other Services	(6,243)	(4,705)	14	13,627	2,693
Housing Revenue Account	(360)	(23)	0	1,788	1,405
Harbour Authority	1,615	(308)	6	(1,298)	15
Non-Distributed Costs	0	0	0	0	0
Cost of Service	8,497	(3,449)	(385)	14,942	19,605
Other Income and Expenditure	(5,037)	(120)	(103)	(7,396)	(12,656)
Deficit/(Surplus) For Year	3,460	(3,569)	(488)	7,546	6,949

## **Adjustments for Capital Purposes**

Note 1. Adjustments for Capital Purposes adds in depreciation and impairment and revaluation gains and losses in the services line, and for:

- Other operating expenditure adjusts for capital disposals with a transfer of income on disposal of assets and the amounts written off for those assets.
- Financing and investment income and expenditure the statutory charges for capital financing and other revenue contributions are deducted from other income and expenditure as these are not chargeable under generally accepted accounting practices.
- Taxation and non-specific grant income and expenditure capital grants are adjusted for income not chargeable under generally accepted accounting practices. Revenue grants are adjusted from those receivable in the year, to those receivable without conditions, or for which conditions were satisfied throughout the year. The Taxation and Non-Specific Grant Income and Expenditure line is credited with capital grants receivable in the year without conditions or for conditions which were satisfied in the year.

# Net Change for the Pensions Adjustment

Note 2. Net change for the removal of pension contributions and the addition of IAS19 Employee Benefits pension related expenditure and income:

- For services this represents the removal of the employer pension contributions made by the authority as allowed by statute and the replacement with current service costs and past service costs.
- For Financing and investment income and expenditure the net interest on the defined benefit liability is charged to the Comprehensive Income and Expenditure Statement.

### **Other Differences**

Note 3. Other differences between the amounts debited/credited to the Comprehensive Income and Expenditure Statement and amounts payable/receivable to be recognised under statute:

- For services this represents the removal of the increase or decrease in the employee statutory adjustment account.
- For services this includes reclassification of costs as other income and expenditure.

# Note 8 Adjustment between Accounting Basis and Funding Basis

This note details the adjustments that are made to the total comprehensive income and expenditure recognised by the Council in the year in accordance with proper accounting practice to the resources that are specified by statutory provisions as being available to the Council to meet future capital and revenue expenditure:

2024-2025 Usable Reserves	General Fund Balance	Housing Revenue Account	Harbour Reserves	Capital Receipt Reserves	Movement in Unusable Reserves
	£000	£000	£000	£000	£000
Adjustments involving the Capital Adjustment Account:					
Reversal of items debited or credited to the Comprehensive Income and Expenditure Statement:					
Charges for depreciation and impairment of non-current assets	15,650	2,325	3,960	0	(21,935)
Amortisation of Intangible Assets	111	0	0	0	(111)
Revaluation losses on Property, Plant and Equipment	(1,109)	0	(29)	0	1,138
Movements in the Market Value of Investment Properties	0	0	1,851	0	(1,851)
Right of Use Assets to Capital Adjustment Account	81	0	0	0	(81)
Capital grants and contributions	(6,731)	(1,938)	(1,145)	0	9,814
Revenue expenditure funded from capital under statute	0	0	0	0	0
Carrying amount of non-current assets sold	234	83	241	0	(558)
Insertion of items not debited or credited to the Comprehensive Income and Expenditure Statement:					
Statutory Provision for the Financing of Capital Investment	(651)	(1,247)	(1,259)	0	3,157
Capital expenditure charged against the General Fund and HRA balances	0	0	(629)	0	629
Adjustments involving the Capital Receipts Reserve:					
Use of the Capital Receipts Reserve to finance new capital expenditure	0	0	0	(225)	225
Proceeds from sale of non-current assets	(223)	0	(185)	408	0
Adjustments involving the Financial Instruments Adjustment Account:	· · ·	<u>.</u>			
Amount by which finance costs charged to the Comprehensive Income and Expenditure Statement are	0	0	(8)	0	8
different from finance costs chargeable in the year in accordance with statutory requirements					
Adjustments involving the Pensions Reserve:					
Reversal of items relating to retirement benefits debited or credited to the Comprehensive Income and	6,309	45	575	0	(6,929)
Expenditure Statement					
Employer's pensions contributions and direct payments to pensioners payable in the year	(8,279)	(58)	(755)	0	9,092
Adjustment involving the Accumulating Compensated Absences Adjustment Account:					
Adjustment in relation to Short-term compensated absences	206	0	(3)	0	(203)
Total Adjustments	5,598	(790)	2,614	183	(7,605)

2023-2024 Usable Reserves	General Fund Balance	Housing Revenue Account	Harbour Reserves	Capital Receipt Reserves	Movement in Unusable Reserves
	£000	£000	£000	£000	£000
Adjustments involving the Capital Adjustment Account:					
Reversal of items debited or credited to the Comprehensive Income and Expenditure Statement:					
Charges for depreciation and impairment of non-current assets	13,577	2,477	3,166	0	(19,220)
Amortisation of Intangible Assets	50	0	0	0	(50)
Revaluation losses on Property, Plant and Equipment	(46)	0	0	0	46
Movements in the Market Value of Investment Properties	0	0	(5 <i>,</i> 354)	0	5,354
Right of Use Assets to Capital Adjustment Account	0	0	0	0	0
Capital grants and contributions	(7,007)	(1,992)	(83)	0	9,082
Revenue expenditure funded from capital under statute	0	0	0	0	0
Carrying amount of non-current assets sold	224	44	75	0	(343)
Insertion of items not debited or credited to the Comprehensive Income and Expenditure Statement:					
Statutory Provision for the Financing of Capital Investment	(473)	(851)	(1,254)	0	2,578
Capital expenditure charged against the General Fund and HRA balances	(31)	0	(350)	0	381
Adjustments involving the Capital Receipts Reserve:					
Use of the Capital Receipts Reserve to finance new capital expenditure	0	0	0	(236)	236
Proceeds from sale of non-current assets	(189)	(38)	(43)	270	0
Adjustments involving the Financial Instruments Adjustment Account:		·			
Amount by which finance costs charged to the Comprehensive Income and Expenditure Statement are	0	0	(10)	0	10
different from finance costs chargeable in the year in accordance with statutory requirements					
Adjustments involving the Pensions Reserve:					
Reversal of items relating to retirement benefits debited or credited to the Comprehensive Income and	5,350	37	509	0	(5,896)
Expenditure Statement					
Employer's pensions contributions and direct payments to pensioners payable in the year	(8,587)	(60)	(818)	0	9,465
Adjustment involving the Accumulating Compensated Absences Adjustment Account:					
Adjustment in relation to Short-term compensated absences	(483)	0	6	0	477
Total Adjustments	2,385	(383)	(4,156)	34	2,120

# Note 9 Transfer to or from General Fund Earmarked Balances and Other Reserves

This note sets out the amounts set aside from the General Fund Balance in statutory reserves established under Schedule 3 of the Local Government (Scotland) Act 1975 to provide financing for specific areas of expenditure, and the amounts transferred back from these funds to meet General Fund expenditure.

	Balance	Transfers	Transfers	Balance	Transfers	Transfers	Balance
	at 31	in 2023-	out	at <b>31</b>	in 2024-	out	at 31
	March	2024	2023-	March	2025	2024-	March
	2023		2024	2024		2025	2025
	£000	£000	£000	£000	£000	£000	£000
Repairs & Renewals Fund	6,804	127	(912)	6,019	3,300	(467)	8,852
Revenue statutory fund	6,804	127	(912)	6,019	3,300	(467)	8,852
Capital Fund	1,219	0	(81)	1,138	0	(145)	993
Capital Receipts Reserve	2,046	270	(236)	2,080	408	(225)	2,263
Capital Grants Unapplied	20	0	0	20	0	0	20
Capital statutory funds	3,285	270	(317)	3,238	408	(370)	3,276
Total	10,089	397	(1,229)	9,257	3,708	(837)	12,128

A Capital Fund is maintained for the replacement of property, plant and equipment in terms of Schedule 3 of the Local Government (Scotland) Act 1975 and includes unapplied capital receipts and grants.

Repairs and Renewals funds are maintained for the purpose of providing for the replacement of plant and vehicles held by the General Fund of Orkney Islands Council. In particular, funds in respect of general repairs and renewals and ferry replacement.

#### **Ring-fenced elements of the General Fund Balance**

This note sets out the amounts within the General Fund Balance which the Council has ring-fenced for future expenditure plans.

		2023	-24			2024-25	
	Balance at 31 March 2023 £000	Transfers in 2023-2024 £000	Transfers out 2023-2024 £000	Balance at 31 March 2024 £000	Transfers in 2024-2025 £000	Transfers out 2024-2025 £000	Balance at 31 March 2025 £000
General Fund:							
Covid Redeterminations Flexibility Fund	132	383	(87)	428	42	(95)	375
Business Support Fund	1,587	0	(1,381)	206	0	(35)	171
Orkney College	(139)	0	(416)	(555)	0	(860)	(1,415)
Local Works and Services Contingency Fund	25	0	(25)	0	0	0	0
Renewable Energy Fund	6,990	0	(1,493)	5,497	200	(1,553)	4,144
Development Grants Fund	1,247	122	(161)	1,208	333	(412)	1,129
Capital Project Appraisal Fund	723	0	(107)	616	33	0	649
Crown Estate Fund	2,558	881	(399)	3,040	989	(971)	3,058
Workforce Management Fund	1,245	0	(272)	973	0	(290)	683
Outwith Orkney Placements Fund	662	0	(662)	0	0	0	0
Sustainable and Green Transport Fund	56	70	0	126	230	(210)	146
Islands Deal Fund	1,765	0	(861)	904	0	(200)	704
Total General Fund Earmarked Reserves	16,851	1,456	(5,864)	12,443	1,827	(4,626)	9,644

A balance of £4.148M remains available for General Fund purposes.

# Note 10 Other Operating Expenditure

	2023-2024	2024-2025
	£000	£000
(Gains)/losses on the disposal of non-current assets	73	150
Total	73	150

# Note 11 Financing and Investment Income and Expenditure

	2023-2024	2024-2025
	£000	£000
Interest payable and similar charges	2,081	2,712
Pensions net interest cost	(6,198)	(6,697)
Interest receivable and similar income	(20,967)	(5,169)
Income and expenditure in relation to investment properties and changes in their fair value	(8,156)	989
Other investment income	832	1,472
Total	(32,408)	(6,693)

# Note 12 Taxation and Non-specific Grant Income

The Council credited the following taxation and non-specific grant income to the Comprehensive Income and Expenditure Statement during 2024/25.

	2023-2024	2024-2025
	£000	£000
Council Tax Income	11,834	12,461
NDR Redistribution	11,473	12,176
Non-ringfenced government grants	65,147	72,194
Capital Grants	9,082	9,814
Total Taxation and Non-Specific Grant Income	97,536	106,645

The Council credited the following grants to the Comprehensive Income and Expenditure Statement during 2024/25.

Grant Income 2024-2025	
Credited to Taxation and Non-Specific Grant Income:	£000
General Revenue Grant	72,194
Distribution of non-domestic rate pool	12,176
Council Tax	12,461
Capital Grants & contributions	9,814
Total	106,645
Revenue grants credited to Services:	£000
DWP - Housing Benefits Subsidy	2,874
DLUHC - Homes for Ukraine Scheme	1,038
DLUHC - UK Shared Prosperity Fund	1,296
DLUHC - Levelling Up Funding UK Shared Prosperity Fund	316
Historic Environment Scotland - North Isles Landscape Partnership	982
Heritage Lottery Fund - North Isles landscape partnership	319
Scottish Government - Community CYP Mental Health and Wellbeing	371
Scottish Government - Community Led Local Development (CLLD) Collaboration Challenge Fund	326
Scottish Government - Community Justice Social Work	147
Scottish Government - Early Learning and Childcare	1,650
Scottish Government - Energy Efficient Scotland	197
Scottish Government - General Capital Grant - Disabled Adaptions	155
Scottish Government - No-one Left Behind	114
Scottish Government - Scottish Attainment Challenge - Pupils Equity Funding	252
Scottish Government - Scottish Attainment Challenge - Strategic Equity Funding	110
Scottish Government - Scottish Crown Estate Net Revenue 2024-2025	989
Scottish Government – Other	689
Sports Scotland - Active Schools and Community Sports Hub	198
Transport Scotland - Orkney Islands Internal Ferry Services 2024-2025	15,829
Other	570
Total	28,422

# Note 13 Property, Plant and Equipment

Property, Plant & Equ	ipment (PP8	ιE)					
			Vehicles,				
	Council		Plant &	Community	PP&E Under	Surplus	Total
	Dwellings	Buildings	Equipment	Assets	Construction	Assets	PP&E
	£000	£000	£000	£000	£000	£000	£000
Cost or Valuation	1	1				I	
Balance as at 1 April 2024	74,832	277,179	53,017	6,363	14,369	526	426,286
Adjusted opening balance	74,832	277,179	53,017	6,363	14,369	526	426,286
Additions	2,401	2,103	2,722	168	7,268	0	14,662
Revaluation increases/(decreases) to Revaluation Reserve	20,486	(24)	6,606	2	0	0	27,070
Revaluation increases/(decreases) to Surplus or Deficit on the Provision of Services	1,290	(318)	(4,865)	0	0	0	(3,893)
Derecognition – Disposals	0	(123)	(1,334)	0	(282)	0	(1,739)
Reclassifications & Transfers	3,520	348	257	0	(4,418)	(325)	(618)
Balance as at 31 March 2025	102,529	279,165	56,403	6,533	16,937	201	461,768
Depreciation and Impairment Balance as at 1 April 2023	2,501	10,979	22,266	724	0	65	36,535
Balance as at 1 April 2023	2,501	10,979	22,266	/24	0	65	36,535
Adjusted opening balance	2,501	10,979	22,266	724	0	65	36,535
Annual Depreciation Charge	3,730	11,101	4,069	0	0	5	18,905
Depreciation written out on Revaluation taken to Surplus or Deficit on the Provision of Services	(118)	(13)	(4,865)	0	0	0	(4,996)
Impairment Losses/Reversals to Revaluation Reserve	(2,383)	0	0	0	0	0	(2,383)
Derecognition – Disposals	0	(6)	(1,299)	0	0	0	(1,305)
Reclassifications & Transfers	0	0	0	0	0	0	0
Balance as at 31 March 2025	3,730	22,061	20,171	724	0	70	46,756
Property, Plant and Equipment - Balance as at 31 March 2025	98,799	257,104	36,232	5,809	16,937	131	415,012
Infrastructure Assets - Balance as at 31 March 2025							76,071
Net Book Value as at 31 March 2025							491,083
Restated Property, Plant and Equipment- Balance as at 31 March 2024	72,331	266,200	30,751	5,639	14,369	461	389,751
Restated Infrastructure Assets- Balance as at 31 March 2024		· · · ·	· · · · ·		· · · · ·	•	77,723
Restated Net Book Value as at 31 March 2024							467,474

Property,	Plant & Equipr	ment (PP&E)					
	Council Dwellings	Buildings	Vehicles, Plant & Equipment	Community Assets	PP&E Under Construction	Surplus Assets	Total PP&E
	£000	£000	£000	£000	£000	£000	£000
Cost or Valuation							
Balance as at 1 April 2023	75,323	268,949	50,159	6,313	18,334	1,061	420,139
Adjusted opening balance	75,323	268,949	50,159	6,313	18,334	1,061	420,139
Additions	1	2,147	2,537	202	10,035	0	14,922
Revaluation increases/(decreases) to Revaluation Reserve	0	(895)	1,446	10	0	0	561
Revaluation increases/(decreases) to Surplus or Deficit on the Provision of Services	0	(8)	(7,965)	0	0	0	(7,973)
Derecognition – Disposals	(43)	(38)	(1,307)	(162)	0	0	(1,550)
Reclassifications & Transfers	(449)	7,024	8,147	0	(14,000)	(535)	187
Balance 31 March 2024	74,832	277,179	53,017	6,363	14,369	526	426,286
Depreciation and Impairment							
Balance as at 1 April 2023	0	0	27,974	724	0	237	28,935
Adjusted opening balance	0	0	27,974	724	0	237	28,935
Annual Depreciation Charge	2,501	10,979	3,424	0	0	4	16,908
Depreciation written out Revaluation taken to Surplus or Deficit on the Provision of Services	0	(176)	(7,978)	0	0	0	(8,154)
Derecognition – Disposals	0	0	(1,154)	0	0	0	(1,154)
Reclassifications & Transfers	0	176	0	0	0	(176)	0
Balance as at 31 March 2024	2,501	10,979	22,266	724	0	65	36,535
Property, Plant and Equipment - Balance as at 31 March 2024	72,331	266,200	30,751	5,639	14,369	461	389,751
Infrastructure Assets - Balance as at 31 March 2024							77,723
Net Book Value as at 31 March 2024							467,474
Restated Property, Plant and Equipment - Balance as at 31 March 2023	75,323	268,949	22,185	5,589	18,334	824	391,204
Restated Infrastructure Assets - Balance as at 31 March 2023							79,548
Restated Net Book Value as at 31 March 2023							470,752

### Statutory Override – Infrastructure Assets

The CIPFA/LASAAC Code of Practice for Local Authority Accounting in the United Kingdom (the Code) requires infrastructure assets to be measured using the historical cost measurement basis and carried at depreciated historical cost.

The Code requires that where a component of an asset is replaced, the carrying amount (net book value) of the old component shall be de-recognised to avoid double-counting.

Due to practical difficulties in applying component accounting for the recognition and derecognition of replaced components in infrastructure assets, largely due to limitations on the available data, most local authorities have been unable to comply with the requirement to assess the net book value of the replaced component and have therefore taken the approach that the replaced component has carrying value of zero.

Auditors have raised concerns that there may be a lack of evidence to support this assumption and without a resolution there is a significant risk that Local Authority financial statements could be subject to a qualified audit opinion.

CIPFA/LASAAC have yet been unable to find a way forward that will satisfy both audit concerns and the requirement for high quality financial reporting.

The Scottish Government put a statutory intervention in place to allow time for a permanent solution to be developed within the Code. A permanent solution has not yet been agreed, therefore the statutory guidance has been extended to 31 March 2025.

The Council has applied both statutory overrides for infrastructure assets, as follows:

- Statutory Override 1: For accounting periods commencing from 1 April 2021 until 31 March 2025, a local authority is not required to report the gross cost and accumulated depreciation for infrastructure assets.
- Statutory Override 2: For accounting periods commencing from 1 April 2021 until 31 March 2025 the carrying amount to be derecognised in respect of a replaced part of an infrastructure asset is to be taken to be and accounted for as a nil amount. No subsequent adjustment shall be made to the carrying amount of the asset with respect to that part.

The value of Infrastructure assets is as follows:

	2023-2024	2024-2025
	£000	£000
Net carrying amount as at 1 April	79,548	77,723
Add: Additions	1,903	2,490
Add: Revaluations	0	2
Add: Reclassifications & Transfers	141	0
Add: Derecognition – Disposals	6	0
Less: Derecognition – Disposals	(6)	0
Less: Depreciation	(3,869)	(4,144)
Balance as at 31 March	77,723	76,071

# **Note 14 Investment Properties**

The following items of income and expense have been accounted for in the "financing and investment income and expenditure" line in the Comprehensive Income and Expenditure Statement:

	2023-2024	2024-2025
	£000	£000
Rental income from investment property	(2,930)	(1,142)
Direct operating expenses arising from investment property	131	338
Net (Gain)/Loss included in Financing & Investment Income in the CIES	(2,799)	(804)
Changes in Fair Value of Investment Properties	(5,354)	1,851
	(8,153)	1,047

There are no restrictions on the Council's ability to realise the value inherent in its investment property or on the Council's right to the remittance of income and the proceeds of disposal. The Council has no contractual obligations to purchase, construct or develop investment property, nor does it have contractual obligations in relation to repairs, maintenance or enhancement. The movement on investment properties during the year is as follows:

	2023-2024	2024-2025
	£000	£000
Balance at start of the year	19,229	24,690
Additions:		
Purchases	407	0
Disposals	(37)	(124)
Net gains/losses from fair value adjustments	5,354	(1,851)
Transfers:		
To/from Property, Plant and Equipment	(263)	293
Other changes	0	0
Balance at end of the year	24,690	23,008

# Note 15 Financial Instruments

# Categories of financial instruments

A financial instrument is any contract that gives rise to a financial asset of one entity and a financial liability or equity instrument of another entity. The term 'financial instrument' covers both financial assets and financial liabilities and includes trade payables, borrowings (for example Public Works Loan Board debt and market debt), financial guarantees, bank overdraft, trade receivables, loans receivable, cash deposits with financial institutions (some on a fixed term basis and some which are immediately available) and longer-term investments. The following categories of financial instrument are carried in the Balance Sheet. (Those financial instruments that are classified as cash and cash equivalents are not included in this table – please see Note 18 for details of these.)

	Long-Term		Current		
	2023- 2024-		2023-	2024-	
	2024	2025	2024	2025	
	£000	£000	£000	£000	
Investments					
Financial assets at fair value other comprehensive income	5,886	4,313	0	0	
Financial assets at Cost	1,269	1,268	0	0	
Financial assets at fair value through profit and loss	0	0	259,979	251,894	
Total investments	7,155	5,581	259,979	251,894	
Debtors					
Financial assets carried at amortised cost	5,776	7,351	12,042	11,215	
Total Debtors	5,776	7,351	12,042	11,215	
Borrowings					
Financial liabilities at amortised cost	40,000	40,000	5,504	10,638	
Total borrowings	40,000	40,000	5,504	10,638	
Creditors					
Financial liabilities carried at amortised costs	0	0	23,720	25,405	
Total creditors	0	0	23,720	25,405	

Within financial year 2024/25 the Council sold Orkney Research and Innovation Campus.

The Debtors and Creditors figures above do not include Council Tax and Non-Domestic Rates as they are not considered to be Financial Instruments.

### Fair value of financial instruments

When financial instruments are initially recognised they are measured at fair value, fair value being the amount for which an asset could be exchanged, or a liability settled, between knowledgeable, willing parties in an arms-length transaction. Subsequent to initial recognition, the balance sheet measurement method for a financial instrument depends on its classification, and the fair value will, for some financial instruments, diverge from the balance sheet carrying amount:

- Subsequent to initial recognition, financial assets held principally for strategic purposes and not for trading continue to be carried in the Balance Sheet at Fair Value Other Comprehensive Income.
- Subsequent to initial recognition, loans and receivables and financial liabilities at amortised cost are carried in the Balance Sheet at amortised cost, using the effective interest rate method. The effective interest rate is the rate that exactly discounts estimated future cash payments or receipts through the expected life of the financial instrument to the net carrying amount of the financial asset or financial liability.
- Financial assets stated at Fair Value through Profit or Loss, are held for trading with any gains or losses recognised through the profit or loss account.

Financial instruments include the following investments held as part of the Strategic Reserve Fund on the Harbour Authority Account:

Investments	Market Value	Fair Value
	£000	%
Managed Funds	251,894	96.62%
Private Companies	4,512	1.73%
Fishing Quota	4,300	1.65%
Other	13	0.00%
Total	260,719	100%

As at the 31 March 2025, as part of the transitioning arrangements to the revised investment strategy, the Fund had remaining contractual commitments to invest up to £0.900M in the new mandate to Private Debt. The drawdown of this commitment will be funded from within the Fund's portfolio of investments.

Value as at 31 March 2025	Quoted Market Price Level 1 £000	Using Observabl e Inputs Level 2 £000	With Significant Unobservabl e Inputs Level 3 £000	Total £000
Financial assets at fair value through profit and loss	101,714	89,652	60,527	251,893
Financial assets at fair value other comprehensive income	0	4,300	13	4,313
Financial Assets at Cost	0	0	1,268	1,268
Loans and receivables at amortised cost	0	3,177	0	3,177
Total Financial Assets	101,714	97,129	61,808	260,651
Financial liabilities at fair value through profit and loss	0	0	0	0
Financial liabilities at amortised cost	0	50,000	0	50,000
Total Financial Liabilities	0	50,000	0	50,000
Total Financial Instruments	101,714	47,129	61,808	210,651
Net Investments Assets (Fair Value)	101,714	47,129	61,808	210,651

	Quoted Market Price Level 1	Using Observable Inputs Level 2	With Significant Unobservable Inputs Level 3	Total
Value as at 31 March 2024	£000	£000	£000	£000
Financial assets at fair value through profit and loss	102,883	94,586	62,510	259,979
Financial assets at fair value other comprehensive income	0	5,000	13	5,013
Financial Assets at Cost	0	0	1,268	1,268
Loans and receivables at amortised cost	0	3,357	0	3 <i>,</i> 357
Total Financial Assets	102,883	102,943	63,791	269,617
Financial liabilities at fair value through profit and loss	0	0	0	0
Financial liabilities at amortised cost	0	45,029	0	45,029
Total Financial Liabilities	0	45,029	0	45,029
Total Financial Instruments	102,883	57,914	63,791	224,588
Net Investments Assets (Fair Value)	102,883	57,914	63,791	224,588

Loans and receivables include both loans advanced to local developers on commercial terms as well as loans advanced in support of economic development initiatives on interest free terms, otherwise more commonly known as soft loans. Loans to local developers, include a loan to Orkney Islands Property Development Limited of £0.680M, and housing loans to individuals where a specific entitlement criteria has been met. The risk of default is considered to be low for these financial instruments on the basis that security has been taken over the underlying assets. As such, the expected credit loss associated with loans to developers on commercial terms is not material and no impairment has been applied.

A portfolio of historic loans issued on interest free or below commercial terms in support of economic development opportunities have been discounted to reflect the effective interest rate. With the interest free loan typically being advanced for 20 years and with repayment only due upon maturity these loans are viewed as moderate risk. As such, an impairment has been applied using the simplified lifetime expected credit loss methodology. The movement on the portfolio of soft loans has been summarised as follows:

	2023-2024	2024-2025
	£000	£000
Balance as at 1 April	298	259
Add: Advances in year	0	0
Less: Loans repaid	(44)	(210)
Less: Loans written off	0	0
Add: Expected credit loss movement	(8)	66
Add: Fair value movement	13	13
Balance as at 31 March	259	128

Financial liabilities at amortised cost are Public Works Loans Board debt and interest due.

Financial liabilities carried at contract amount are short term creditors (see Note 20).

#### Items of income, expense, gain and loss relating to financial instruments

The following items of income, expense, gain and loss relating to financial instruments are included within the lines "financing and investment income and expenditure".

			2024-2	025	
	Financial	F	inancial Assets		
	Liabilities		At Fair	At Fair	
	Measured		Value	Value	
	at	At	Other	through	
	Amortised	Amortised	Comprehen	Profit and	_
	Cost	Cost	sive Income	Loss	Total
	£000	£000	£000	£000	£000
Interest expense (including finance lease interest)	2,191	0	0	0	2,191
Losses on derecognition	0	0	0	(115)	(115)
Losses on revaluation	0	0	0	8,347	8,347
Impairment losses	0	66	0	0	66
Fee expense	106	15	0	990	1,111
Total expenses in (surplus) or deficit on the	2,297	81	0	9,222	11,600
Provision of Services					
Interest income	(841)	(335)	0	0	(1,176)
Interest income accrued on impaired financial	0	1	0	0	1
assets					
Gains on revaluation	0	0	0	(13,473)	(13,473)
	0	0	0	0	0
Dividend income	0	0	0	(2,945)	(2,945)
Other income	0	8	0	(3,160)	(3,152)
Gains on derecognition	0	0	0	57	57
Total income in (surplus) or deficit on the	(841)	(326)	0	(19,521)	(20,688)
Provision of Services					
Gains on revaluation	0	0	0	0	0
Losses on revaluation	0	0	700		700
(Surplus) or deficit on revaluation of available-for-	0	0	700	0	700
sale financial assets (in other comprehensive					
income and expenditure)					
Net (gain)/loss for the year (in the total	1,456	(245)	700	(10,299)	(8,388)
comprehensive income and expenditure)		· · ·			

# Fair Values of Assets and Liabilities

Financial liabilities, financial assets represented by loans and receivables and long-term debtors and creditors are carried in the Balance Sheet at amortised cost. Their fair value can be assessed by calculating the present value of the cash flows that will take place over the remaining term of the instruments, using the following assumptions:

- Estimated ranges of interest rates at 31 March 2025 of 1.28% to 5.48% for loans from the Public Works Loans Board and 5.5% for other loans receivable and payable, based on new lending rates for equivalent loans at that date
- No early repayment or impairment is recognised
- Where an instrument will mature in the next 12 months, carrying amount is assumed to approximate to fair value
- The fair value of trade and other receivables is taken to be the invoiced or billed amount.

The fair values calculated by our treasury advisors are based on a new loan discount rate, as follows:

	2023-2024		2024-2025	
	Carrying	Fair	Carrying	
	Amount	Value	Amount	Fair Value
	£000	£000	£000	£000
Financial liabilities	40,029	29,502	50,000	37,398
Total	40,029	29,502	50,000	37,398

The fair value of the financial liabilities is higher than the carrying amount because the Authority's portfolio of loans includes a number of fixed rate loans where the interest rate payable is higher than the prevailing rates at the Balance Sheet date. This shows a notional future loss (based on economic conditions at 31 March 2025) arising from a commitment to pay interest to lenders above current market rates.

	2023-2024		2024-2025	
	Carrying	Fair	Carrying	
	Amount	Value	Amount	Fair Value
	£000	£000	£000	£000
Long-term debtors less provision	3,292	3,328	3,113	3,135
Total	3,292	3,328	3,113	3,135

The fair value of assets exceeded the carrying amount because the Authority's portfolio of investments includes a number of fixed rate loans where the interest rate receivable is higher than the prevailing rates at the Balance Sheet date.

The nature and extent of risks arising from Financial Instruments are detailed in Note 35.

# **Note 16 Inventories**

	2023-2024	2024-2025
	£000	£000
Stocks and Stores	3,434	3,686
Total	3,434	3,686

# **Note 17 Short-term Debtors**

	2023-2024	2024-2025
	£000	£000
NDR & Council Tax	1,724	1,248
Rents	354	332
Value Added Tax	1,314	737
Trade Debtors	8,650	7,093
Total	12,042	9,410

# Note 18 Cash and Cash Equivalents

The balance of cash and cash equivalents is made up of the following components. With the exception of imprest accounts held at Council establishments, the balances in all of the categories listed below are used together to manage the Council's overall cash balances on a day-to-day basis.

	2023-2024	2024-2025
	£000	£000
Cash and Bank balances	135	150
Short Term Investments (considered to be Cash Equivalents)	1,000	500
Short Term Deposits (considered to be Cash Equivalents)	9,918	11,179
Total	11,053	11,829

# Note 19 Assets Held for Sale

The following table summarises the movement in the fair value of assets held for sale during the year:

	Curr	ent
	2023-2024	2024-2025
	£000	£000
Balance outstanding at start of year	380	270
Assets newly classified as held for sale:	0	0
Transferred from/(to) Non-Current Assets during year	(65)	325
Revaluation gains/(losses) taken to surplus or deficit on the provision of	(15)	35
services		
Revaluation gains/(losses) other	0	0
Assets sold cost	(30)	0
Other disposals	0	0
Balance outstanding at year-end	270	630

# **Note 20 Short-term Creditors**

The analysis below details the main short-term creditor balances.

	2023-2024	2024-2025
	£000	£000
Council Tax	0	0
HRA	50	0
Accumulated Absences	2,921	3,124
Receipts in Advance	366	3,005
Trade Creditors	17,613	16,068
Other	2,841	2,850
Total Short-Term Creditors	23,791	25,047

# Note 21 Provisions

Provisions are made where an event has taken place that gives the Council a legal or constructive obligation that probably requires settlement by a transfer of economic benefits or service potential, and a reliable estimate can be made of the amount of the obligation.

	Balance as at 1 April 2024 Restated £000	Increase in provision during year £000	Utilised during year £000	Unused Amounts Reversed £000	Interest earned £000	Balance as at 31 March 2025 £000
Long Term Provisions	0	0	0	0	0	0
Current Provisions	39,977	1,364	0	0	0	41,341
	39,977	1,364	0	0	0	41,341

A provision of £41.341M has been set aside to provide for the future cost that will be incurred by the Council in respect of the decommissioning of the Flotta Oil Terminal. The provision is updated annually by RPI for the effects of inflation.

# Note 22 Reserves

### Usable reserves

Useable reserves are those reserves the Council is able to apply to fund expenditure or reduce taxation and comprise both capital and revenue reserves. Movements in the useable reserves during the year are outlined in the Movement in Reserves statement.

2023-2024		2024-2025
£000		£000
15,844	General Fund Balance	13,792
803	Housing Revenue Account Balance	583
2,100	Capital Receipts Reserve	2,283
1,138	Other Statutory Funds	992
227,483	Harbours	215,003
6,019	Repairs and Renewals Fund	8,852
253,387	Total useable reserves	241,505

### **Unusable Reserves**

Unusable reserves are those reserves that the Council is not able to utilise to provide services, and comprise:

- Reserves that hold unrealised gains and losses, in relation to the revaluation of property, plant and equipment where amounts will only become available to provide services (or limit resources in the case of losses) once the gains or losses are realised as the assets are disposed of.
- Adjustment accounts that deal with situations where income and expenditure are recognised according to statutory regulations against the General Fund Balance and the Housing Revenue Account Balance on a different basis from that expected by generally accepted accounting practices. These adjustment accounts will carry either a debit balance (showing that the Council is required by statute to fund its expenditure more slowly than accounting standards would expect) or a credit balance (where the Council has set resources aside under statute earlier than accounting standards require). The adjustment accounts effectively offset the General Fund Balance and the Housing Revenue Account Balance to give the Council more or less spending power in the short term than proper accounting practices would allow. The adjustment accounts comprise the Capital Adjustment Account, the Financial Instruments Adjustment Account, the Revaluation Reserve, the Pension Reserve, Available for Sale Financial Instruments Reserve and the Employee Statutory Adjustment Account.

### Summary of Unusable Reserves

	2023-2024	2024-2025
	£000	£000
Capital Adjustment Account	265,268	266,011
Financial Instrument Adjustment Account	(14)	(5)
Revaluation Reserve	164,671	184,113
Pensions Reserve	141,853	174,258
Available for Sale Financial Instruments Reserve	3,522	2,822
Employee Statutory Adjustment Account	(2,921)	(3,124)
Total Unusable Reserves	572,379	624,075

The Pension Reserve total of £174,258k is made up of the Gross Pension Assets of £178,575k less the Unfunded Liabilities of £4,317k, as detailed in the IAS 19 report (for comparison the results in the prior year were a Funded Net Asset of £146,920k, with Unfunded Liabilities of £5,067k). No asset ceiling has been applied.

### 1. Movement in the year: Revaluation Reserve

The Revaluation Reserve contains the gains made by the Council arising from increases in the value of its non-current assets. The balance is reduced when assets with accumulated gains are (i) revalued downwards or impaired and the gains are lost, (ii) used in the provision of services and the gains are consumed through depreciation or (iii) disposed of and the gains are realised. The Revaluation Reserve contains only revaluation gains accumulated since 1 April 2007, which was the date that the Revaluation Reserve was created. Accumulated gains arising before that date are consolidated into the balance on the Capital Adjustment Account.

	2023-2024	2024-2025
	£000	£000
Balance at 1 April	172,076	164,671
Upward revaluation of assets	805	29,515
Downward revaluation of assets and impairment losses not charged to	0	0
the surplus/deficit on the Provision of Services		
Surplus or deficit on revaluation of non-current assets not posted to	805	29,515
the surplus or deficit on the provision of services		
Difference between fair value and historical cost depreciation	(8,131)	(10,047)
Revaluation balances on assets scrapped or disposed of	(79)	(26)
Balance at 31 March	164,671	184,113

### 2. Movement in the year: Capital Adjustment Account

The Capital Adjustment Account absorbs the timing differences arising from the different arrangements for accounting for the consumption of non-current assets and for financing the acquisition, construction or enhancement of those assets under statutory provisions or regulations. The Capital Adjustment Account is debited with the cost of acquisition, construction or enhancement as depreciation, impairment losses and amortisations are charged to the comprehensive income and expenditure statement (with reconciling postings from the Revaluation Reserve to convert fair value figures to a historical cost basis). The Capital Adjustment Account is credited with the amounts set aside by the Council as finance for the costs of acquisition, construction and enhancement.

The Capital Adjustment Account contains accumulated gains and losses on investment properties and gains recognised on donated assets that have yet to be consumed by the Council.

The Capital Adjustment Account also contains revaluation gains accumulated on Property, Plant and Equipment before 1 April 2007. The Revaluation Reserve was created to hold such gains arising from 1 April 2007 onwards.

Note 8 provides details of the source of all the transactions posted to the Capital Adjustment Account, apart from those involving the Revaluation Reserve.

	2023-2024		2024	-2025
	£000	£000	£000	£000
Balance at 1 April		258,293		265,268
Reversal of items relating to capital expenditure debited or				
credited to the Comprehensive Income and Expenditure				
Statement				
Charges for depreciation and impairment of non-current assets	(19,270)		(22,046)	
Revaluation losses on Property, Plant and Equipment	46		1,138	
Right of Use Assets – net movement on CAA	0		(81)	
Revenue expenditure funded from capital under statute	0		0	
Amounts of non-current assets written off on disposal or sale	(264)		(558)	
as part of the gain/loss on disposal to the Comprehensive Income and Expenditure Statement				
		(19,488)		(21,547)
Adjusting amounts written out of the Revaluation Reserve		8,832		10,316
Net written out amount of the cost of non-current assets		(10,656)		(11,231)
consumed in the year				
Capital financing applied in the year:				
Use of the Capital Receipts Reserve to finance new capital expenditure	236		225	
Use of the Major Repairs Reserve to finance new capital expenditure	0		0	
Loans Lease principal repayments	0		0	
Capital grants and contributions credited to the Comprehensive Income and Expenditure Statement that have	9,082		9,814	
been applied to capital financing				
Statutory provision for the financing of capital investment	2,578		3,157	
charged against the General Fund and HRA balances				
Capital expenditure charged against the General Fund and	381		629	
HRA balances				
		12,277		13,825
Movements in the market value of Investment Properties debited or credited to the Comprehensive Income and Expenditure Statement		5,354		(1,851)
Balance at 31 March		265,268		266,011

# 3. Movement in the year: Financial Instruments Adjustment Account

The Financial Instruments Adjustment Account absorbs the timing differences arising from the different arrangements for accounting for income and expenses relating to certain financial instruments, and for bearing losses or benefiting from gains in accordance with statutory provisions. The Council uses the Financial Instruments Adjustment Account to manage "soft loans" that were on the Council's Balance Sheet at 31 March 2007. Soft loans are loans advanced by the Council at nil or below prevailing interest rates. Generally accepted accounting practices require that the discounted interest rate is recognised as a reduction in the fair value of the loan, with the difference being debited to the Comprehensive Income and Expenditure Statement as service expenditure. However, statutory arrangements [or regulations] require that, for soft loans on the Council's Balance Sheet at 31 March 2025, the reduction in value and corresponding charge to be reversed, so that there is no impact on the General Fund Balance.

	2023-2024	2024-2025
	£000	£000
Balance at 1 April	(24)	(14)
Amount by which finance costs charged to the Comprehensive Income and	10	9
Expenditure Statement are different from finance costs chargeable in the year		
in accordance with statutory requirements		
Balance at 31 March	(14)	(5)

### 4. Movement in the year: Pension Reserve

The Pension Reserve absorbs the timing differences arising from the different arrangements for accounting for post-employment benefits and for funding benefits in accordance with statutory provisions or regulations. The Council accounts for post-employment benefits in the comprehensive income and expenditure statement as the benefits are earned by employees accruing years of service, updating the liabilities recognised to reflect inflation, changing assumptions and investment returns on any resources set aside to meet the costs. However, statutory arrangements require benefits earned to be financed as the Council makes employer's contributions to pension funds. The debit balance on the Pension Reserve shows a significant surplus in the benefits earned by past and current employees.

	2023-2024	2024-2025
	£000	£000£
Balance at 1 April	131,501	141,853
Remeasurement of the net Pension Fund liability/(asset)	6,783	30,242
Reversal of items relating to retirement benefits debited or credited to the	(5,896)	(6,929)
Surplus or Deficit on the Provision of Services in the Comprehensive Income and		
Expenditure Statement		
Employers Pensions contributions and direct payments to pensioners payable in	9,465	9,092
the year		
Balance at 31 March	141,853	174,258

# 5. Movement in the year: Employee Statutory Adjustment Account

The Employee Statutory Adjustment Account absorbs the differences that would otherwise arise on the General Fund Balance from accruing for short-term accumulating compensated absences at the end of the financial year. Generally accepted accounting practices require that all short-term employee benefits, including accumulating compensated absences, should be recognised as a cost in the accounts for the year to which they relate. This means that where employees' full holiday entitlement, time in lieu or credit flexi-time balance has not been taken by the financial year-end, the cost of the untaken days or time is calculated and recorded as an accrued expense. However, statutory arrangements require that the impact of such accrued expenditure on the General Fund Balance is neutralised by transfers to or from the Employee Statutory Adjustment Account.

	2023-2024	2024-2025
	£000	£000
Balance at 1 April	(3,398)	(2,921)
Amounts accrued at the end of the current year	477	(203)
Balance at 31 March	(2,921)	(3,124)

### 6. Movement in the year: Financial Instruments Revaluation Reserve

Formerly known as the Available for Sale Financial Instruments Reserve, this reserve has been reclassified as the Financial Instruments Revaluation Reserve in accordance with IFRS 9 with effect from 1 April 2018. The Financial Instruments Revaluation Reserve contains the gains made by the Authority arising from increases in the value of its investments held principally for strategic purposes and not held for trading, that have quoted market prices or otherwise do not have fixed or determinable payments. The balance is reduced when investments with accumulated gains are:

- Revalued downwards or impaired and the gains are lost
- Disposed of and gains are realised

	2023-2024	2024-2025
	£000	£000
Balance at 1 April	2,322	3,522
Upward revaluation of investments	0	0
Downward revaluation of investments not charged to the Surplus/Deficit on the	1,200	(700)
Provision of Services		
Balance at 31 March	3,522	2,822

# **Note 23 Trading Operations**

Following a review of the Council's trading operations it was reaffirmed that no significant trading operations existed which required the establishment of separate trading accounts.

	2023-2024				2024-2025	
			Net			Net
	Expenditure	Income	Expenditure			Expenditure
			/ (Income)	Expenditure	Income	/ (Income)
	£000	£000	£000	£000	£000	£000
Orkney College	7,011	(6,179)	832	7,764	(6,292)	1,472
Total	7,011	(6,179)	832	7,764	-6,292	1,472

# Note 24 Agency Services

The Council is required by legislation to provide a collection service for Scottish Water whereby it collects water and waste charges in conjunction with collection of Council Tax. The legislation stipulates the minimum amount Scottish Water must pay by way of commission for this service. For 2024/25 the value of this service amounted to £0.078M (2023/24 £0.075M).

The Council collects Non-Domestic Rates on behalf of the Scottish Government. For 2024/25  $\pm$ 12.176M was collected (2023/24  $\pm$ 11.473M).

# Note 25 External Audit Costs

Fees payable to Audit Scotland in respect of external audit services undertaken in accordance with Audit Scotland's Code of Audit Practice were as follows:

	2023-2024	2024-2025
	£000	£000
Orkney Islands Council	238	243
Charities	1	1
Total	239	244

# Note 26 Capital Grant Receipts in Advance

The Council has received no capital grants in advance of need during 2024/25.

# **Note 27 Related Parties**

The Council's related parties are those bodies or individuals that have the potential to control or significantly influence the Council, or to be controlled or significantly influenced by the council. The Council is required to disclose material transactions that have occurred with related parties and the amount of any material sums due to or from related parties. Related party relationships require to be disclosed where control exists, irrespective of whether there have been transactions between the related parties. Disclosure of this information allows readers to assess the extent to which the Council might have been constrained in its ability to operate independently or might have secured the ability to limit another party's ability to bargain freely with the Council.

Scottish Government	•The Scottish Government has effective control over the general operations of the Council, being responsible for providing the statutory framework within which the Council operates. The Scottish Government provides the majority of the Council's funding in the form of grants and prescribes the terms of many of the transactions that the Council has with other parties (such as Council Tax bills and housing benefits).
Companies and Joint Boards	•The Council is deemed to have significant influence or control over a number of wholly owned companies or Joint Boards, including the Orkney Integration Joint Board. Further details of which can be found in the group accounts which are set out within these statements.
Councillors and Officers	<ul> <li>The Council can on occasion transact with individuals or businesses that are owned by Elected Members or employees, but these are neither considered to be material by value or by nature.</li> <li>All Elected Members and senior officers are required to declare any related party interests in a formal Register of Interests, which is available for inspection upon request.</li> </ul>
Pension Fund	•The Council is the administering authority and scheduled body for the Orkney Islands Council Pension Fund. The related party transactions being payments of employer's contributions in respect of the membership of the Pension Fund by Council employees.

	2023-2024			5		
	Receipts £000	Payments £000	Debtor/ (Creditor) £000	Receipts £000	Payments £000	Debtor/ (Creditor) £000
Scottish Government						
Revenue Grants – being payments made in support of Revenue Expenditure	65,147	0	0	72,194	0	0
Capital Grants – being payments made in support of Capital Expenditure	9,045	0	0	9,795	0	0
Companies and Joint Boards						
Orkney Ferries Limited – being payments made in support of the Ferry Services	0	15,684	1,434	0	15,669	3,492
Pickaquoy Centre Trust – being payments for provision of Leisure Services	508	881	(50)	267	914	19
Orkney and Shetland Valuation Joint Board – being payments of annual requisition to Joint Boards	0	520	(11)	0	511	(11)
Orkney Integration Joint Board – being payments of the annual contribution into the Joint Board arrangement between OIC and NHS Orkney	0	30,885	0	0	32,919	0
Orkney Islands Pension Fund						
Being Payments of employers contributions in respect of employees	0	9,937	0	0	9,277	0

# Note 28 Capital Expenditure and Capital Financing

The total amount of capital expenditure incurred in the year is shown in the table below, together with the resources that have been used to finance it. Where capital expenditure is to be financed in future years by charges to revenue as assets are used by the Authority, the expenditure results in an increase in the Capital Financing Requirement (CFR), a measure of the capital expenditure incurred historically by the Authority that has yet to be financed. The CFR is analysed in the second part of this note.

Capital Expenditure and Capital Financing		2024-2025
		£000
Opening Capital Financing Requirement	46,011	49,469
Property, Plant and Equipment	16,825	17,152
Investment Properties	407	14
Intangible Assets	61	13
	17,293	17,179
Sources of Finance		
Capital receipts	(236)	(225)
Government grants and other contributions	(9,082)	(9,814)
Other Contributions	(1,558)	(1,383)
Sums set aside from revenue:		
Direct revenue contributions:		
General	(31)	0
HRA	0	0
Harbours	(350)	(629)
Loans fund principal	(2,578)	(3,157)
	(13,835)	(15,208)
Closing Capital Finance Requirement	49,469	51,440
Explanation of movements in year		
Increase in underlying need to borrow (unsupported by government financial	3,458	1,971
assistance)		
Increase/(decrease) in Capital Financing Requirement	3,458	1,971

At 31 March 2025 the Council had commitments on capital contracts for projects of £2,492M. This expenditure will be funded from a combination of government grants, external borrowing, income from the sale of assets and contributions from revenue budgets.

The following significant contracts for capital investment have been entered into by Orkney Islands Council and extend beyond 31 March 2025:

Project Name	Purpose	Approx. Value	Anticipated Completion
		£000	
New Kirkwall Care Facility	New Build	5,087	08 September 2025
Dounby Visitor Infrastructure Hub	New Build	1,929	15 July 2025
New Airfield Buildings - Stronsay	New Build	280	25 August 2025
New Airfield Buildings – Papa Westray	New Build	285	04 July 2025
Overall Total		7,581	

Similar commitments at 31 March 2024 were £7.296M.

# Note 29 Leases

# International Financial Reporting Standard 16 (IFRS 16)

In 2024/25, the Council has applied IFRS 16 Leases as adopted by the Code of Accounting Practice. IFRS 16 establishes a single model for lessee accounting, requiring the recognition of both assets and liabilities for most leases.

As a result, operating leases, previously accounted for under IAS17, have been recognised as rightof-use assets with a corresponding lease liability, representing the obligation to make the lease payments, in the balance sheet as at 1 April 2024.

IFRS 16 has been applied retrospectively, but with the cumulative effect recognised at 1 April 2024. This means that right-of-use assets and lease liabilities have been calculated as if IFRS 16 had always applied but recognised in 2024/25 and not by adjusting prior year figures. The details of the changes in accounting policies and transitional provisions are disclosed below.

#### Definition of a lease

On transition to IFRS 16, the Council elected to apply the practical expedient not to reassess whether a contract is, or contains, a lease at 1 April 2024, except in relation to leases for nil consideration and housing tenancies. It has applied IFRS 16 only to contracts that were previously identified as leases under IAS 17 and IFRIC 4.

#### As a lessee

As a lessee, the Council previously classified leases as operating or finance leases based on its assessment of whether the lease transferred significantly all of the risks and rewards incidental to ownership of the underlying asset to the Council. Under IFRS 16, the Council recognises right-of-use assets and lease liabilities for most leases, i.e. these leases are on-balance sheet.

The Council decided to apply recognition exemptions to short-term leases and has elected not to recognise right-of-use assets and lease liabilities for short-term leases that have a term of 12 months or less and leases of low value assets. The Council recognises the lease payments associated with these leases as an expense on a straight-line basis over the lease term.

### Leases classified as operating leases under IAS 17

The Council used the following practical expedients when applying IFRS 16 to leases previously classified as operating leases under IAS 17.

- Lease liabilities are measured at the present value of the remaining lease payments at 1 April 2024, discounted by the Council's incremental borrowing rate at that date.
- A single discount rate has been applied to portfolios of leases with reasonably similar characteristics.
- The weighted average of the incremental borrowing rates used to discount liabilities was 5.02%.
- Right-of use assets are measured at the amount of the lease liability, adjusted for any prepaid or accrued lease payments that were in the balance sheet on 31 March 2024 any initial direct costs have been excluded.
- All leases were assessed as to whether they were onerous at 31 March 2024, so right-of-use assets have not been subject to an impairment review carrying amounts have been reduced by any provisions for onerous contracts that were in the 31 March 2024 balance sheet.
- For right-of-use assets for peppercorn or nominal lease payments a right-of use asset has been recognised at fair value on 1 April 2024 with the between that fair value and the lease liability credited as a gain in the surplus/deficit on the provision of services.

Application of the Code's adaptation of IFRS16 has resulted in the following additions to the balance sheet at 1 April 2024:

- £639,675.82 Property, plant and equipment land and buildings (right-of-use assets).
- £536,743.90 Non-current creditors (lease liabilities).
- £69,033.86 Current creditors (lease liabilities).

The newly recognised leases liabilities of £0.606M compare with the operating lease commitments of  $\pounds 2.576M$  at 31 March 2024, disclosed in the notes to the 31 March 2024 financial statements. When these are discounted to their present value of  $\pounds 0.606M$  (using the incremental borrowing rate at 1 April 2024 of 5.02%), there is a difference of  $\pounds 1.970M$  from the newly recognised lease liabilities. This is explained by the fact that the lease liabilities exclude amounts for leases of low value items, leases that will expire before 31 March 2025 and variable leases that fall outside the scope of IFRS 16.

#### As a lessor

The Council is not required to make any adjustment on transition to IFRS 16 for leases in which it acts as a lessor, except for councils acting as an intermediate lessor (subletting an asset it has acquired under a lease), or where the Council is party to a lease for nil consideration.

The Council was not party to any sublease arrangements as lessor as at 1 April 2024.

As at 1 April 2024 the Council was not party to as lessor to lease for nil consideration.

#### Sale-and-leaseback

The Council did not have any Sale and Leaseback transactions as at 1 April 2024.

#### **Orkney Islands Council as Lessee**

#### **Right of Use Assets**

The table below shows the change in the value of right-of-use assets held under leases by the Council:

	Land and Buildings £000	Vehicles, Plant and Equipment £000	Total £000
Balance as at 1 April 2024	34	606	640
Additions	0	0	0
Revaluations	0	0	0
Depreciation and Amortisation	(3)	(51)	(54)
Disposals	0	0	0
Balance as at 31 March 2025	31	555	586

The table below shows the Lease Liability in respect of Right of Use Assets:

	Statutory Charge for Repayment of Debt £000	Current Creditors £000	Non- Current Creditors £000
Balance as at 1 April 2024	0	69	537
Balance as at 31 March 2025	97	35	501

The table below shows the impact of the recognition of Right of Use Assets on the Council's Unusable Reserves:

	Capital Adjustment Account £000	Revaluation Reserve £000	Total Unusable Reserves £000
Balance as at 1 April 2024	0	0	0
Balance as at 31 March 2025	82	(34)	48

#### **Transactions under leases**

The Council incurred the following expenses and cash flows in relation to leases:

	2024-2025 £000	
Comprehensive Income and Expenditure Statement		
Interest expense on lease liabilities	28	
Expense relating to short-term leases	0	
Variable lease commitments not included in the measurement of lease liabilities	73	
Cash Flow Statement		
Total cashflow for leases	97	
Cash payment for interest portion of lease liabilities	0	
Movement in Reserves During Year		
Total comprehensive income and expenditure	48	
Reversal of entries included in the surplus or deficit on the provision of services in relation	(82)	
to capital expenditure		
Statutory provision for the repayment of debt (MRP)	34	

#### Maturity analysis of lease liabilities

The lease liabilities are due to be settled over the following time bands (measured at the undiscounted amounts of expected payments):

	2024-2025
	£000
No later than 1 year	61
Later than 1 year and no later than 5 years	210
Later than 5 years	798
Total Undiscounted Liabilities	1,069

The Council is exposed to future cash outflows that are not reflected in the measurement of lease liabilities, arising from lease payments that fall outside the scope of IFRS 16 because of the variable nature of the lease payments.

The future minimum payments for leases that fall outside the scope of IFRS 16 are set out below:

	2023-2024	2024-2025
	Land and	Land and
	Buildings	Buildings
	£000	£000
Minimum lease rentals payable:		
No later than 1 year	73	72
Later than 1 year and no later than 5 years	285	283
Later than 5 years	1,143	1,072
	1,501	1,427

### **Orkney Islands Council as Lessor**

### **Operating Leases**

The Council leases out property under operating leases for the following purposes:

- for the provision of community services, such as sports facilities, tourism services and community centres; or
- for economic development purposes to provide suitable affordable accommodation for local businesses.

	2023-2024	2024-2025
	Land and	Land and
	Buildings	Buildings
	£000	£000
Minimum lease rentals receivable:		
No later than 1 year	1,343	1,132
Later than 1 year and no later than 5 years	2,719	2,515
Later than 5 years	11,603	11,217
	15,665	14,864

# Note 30 Impairment Losses

The Code requires disclosure by class of assets of the amounts for impairment losses and impairment reversals charged to the Surplus or Deficit on the Provision of Services and to Other Comprehensive Income and Expenditure. These disclosures are consolidated in Notes 13 and 19 reconciling the movement over the year in the Property, Plant and Equipment, Intangible, Heritage and Assets Held for Sale balances.

# Note 31 Capitalisation of Borrowing Costs

The Council does not capitalise its borrowing costs.

# Note 32 Pension Schemes Accounted as Defined Contribution Schemes

There are currently two occupational pension schemes for teachers in Scotland, the Scottish Teachers' Superannuation Scheme (STSS) and the Scottish Teachers' Pension Scheme 2015 (STPS 2015). These schemes are administered by the Scottish Public Pensions Agency on behalf of Scottish Ministers. Both are defined benefit schemes, but, as it is not possible to identify each participating Council's share of the underlying liabilities on a consistent and reasonable basis both schemes are accounted for as if they were defined contribution schemes. Employer contributions are set on the basis of periodic reviews by the Government Actuary. The Council's rate of contribution as an employer increased to 23% from 17.2% on 1 September 2019. The employee rate is tiered and ranges from 7.2% to 11.9%. The Council paid £4.607M (£3.893M in 2023/24) of employer contributions to the Scottish Public Pensions Agency during 2024-25. £0.277M of expenditure (£0.268M in 2023/24) was charged to service revenue accounts during 2024/25 in respect of "added years" pension enhancement termination benefits, representing 1.56% of employees' pensionable pay (1.58% in 2023/24).

# Note 33 Defined Benefit Pension Schemes

# Participation in pension schemes

As part of the terms and conditions of employment of its employees, the Council makes contributions towards the cost of post-employment benefits. Although these benefits are not actually payable until employees retire, the Council has a commitment to make the payments, and this commitment needs to be disclosed at the time that employees earn their future entitlement.

The Council participates in two pension schemes:

- The Local Government Pension Scheme, administered locally by Orkney Islands Council this is a funded defined benefit scheme, meaning that the Authority and employees pay contributions into a fund, calculated at a level intended to balance the pension's liabilities with investment assets.
- Arrangements for the award of discretionary post-retirement benefits upon early retirement this is an unfunded defined benefit arrangement, under which liabilities are recognised when awards are made. However, there are no investment assets built up to meet these liabilities, and cash has to be generated to meet actual pension payments as they eventually fall due.

The principal risks to the Authority of the scheme are the longevity assumptions, statutory changes to the scheme, structural changes to the scheme (i.e., large-scale withdrawals from the scheme), changes to inflation, bond yields and the performance of the equity investments held by the scheme. These are mitigated to a certain extent by the statutory requirements to charge to the General Fund and Housing Revenue Account the amounts required by statute as described in the accounting policies note.

### Transactions relating to post-employment benefits

The Council recognises the cost of retirement benefits in the reported cost of service when they are earned by employees, rather than when the benefits are eventually paid as pensions.

However, the charge the Council is required to make against Council Tax is based on the cash payable in the year, so the real cost of post-employment/retirement benefits is reversed out of the General Fund via the Movement on Reserves Statement. The following transactions have been made in the Comprehensive Income and Expenditure Statement and the General Fund balance via the Movement in Reserves Statement during the year:

2023-2024		2024-2025
£000		£000£
	Comprehensive Income and Expenditure Statement	
Cost of Serv	ices:	
12,094	Current service cost	13,318
0	Past service cost including curtailments	308
Included wit	hin financing and investment income and expenditure	
(6,198)	Net Interest Expense	(6,697)
	Total of LGPS post-employment benefits charged to the surplus or deficit	6,929
5,896	on the provision of services	
Included wit	hin other comprehensive income and expenditure:	
(442)	Changes in demographic assumptions	(576)
(12,885)	Changes in financial assumptions	(57,903)
32,639	Other experience	(3,601)
(26,095)	Return on assets excluding amounts included in net interest	31,838
(6,783)	Remeasurement of the net Pension Fund Liability/(Assets)	(30,242)
	Movement in reserves statement:	
Adjustment	between accounting and funding basis under regulations:	
(5,896)	Reversal of net changes made to surplus or deficit on the provision of	(6,929)
	services for post-employment benefits in accordance with code	
6,783	Reversal of re-measurement of net defined benefit liability	30,242
	Actual amounts charged against the General Fund balance for per	nsions in the year:
9,465	Employer contributions and direct payments in the year	9,092
10,352	Net charge to the general Fund Summary	32,405

# Pension Assets and Liabilities recognised in the Balance Sheet

	2023-2024	2024-2025
	£000	£000
Fair Value of scheme assets	(491,107)	(483,994)
Fair value of liabilities	349,254	309,736
Council's share of deficit or (surplus) in the scheme	(141,853)	(174,258)

# Asset and Liabilities in Relation to Post-Employment Benefits

Reconciliation of Movements in the Fair Value of Scheme Assets:

2023-2024		2024-2025
£000		£000
(442,913)	Opening balance at 1 April	(491,107)
(21,106)	Interest Income	(23,584)
Cashflows:		
(3,167)	Member contributions	(3,349)
(8,978)	Employer contributions	(8,591)
(487)	Contributions in respect of unfunded benefits	(501)
11,152	Benefits paid: other	10,799
487	Benefits paid: unfunded	501
Remeasureme	ents:	
(26,095)	Return on Plan Assets, excl. net interest expense	31,838
(491,107)	Closing balance at 31 March	(483,994)

Reconciliation of Present Value of the Scheme Liabilities:

2023-2024		2024-2025
£000		£000
306,044	Present Value of Funded Liabilities	344,187
5,368	Present Value of Unfunded Liabilities	5,067
311,412	Opening balance at 1 April	349,254
12,094	Current service cost	13,318
0	Past service cost including curtailments	308
14,908	Interest Cost	16,887
	Cashflows:	
3,167	Member contributions	3,349
(11,152)	Estimated benefits paid: other	(10,799)
(487)	Estimated benefits paid: unfunded	(501)
	Remeasurements:	
(442)	Changes in demographic assumptions	(576)
(12,885)	Changes in financial assumptions	(57,903)
32,639	Other experience	(3,601)
349,254		309,736
344,187	Present Value of Funded Liabilities	305,419
5,067	Present Value of Unfunded Liabilities	4,317
349,254	Closing balance at 31 March	309,736

# Analysis of Pension Fund's Assets

202	3-2024		2024-2025	
£000			£000	
		Equities:		
59,471	12%	Consumer	63,499	13%
24,967	5%	Manufacturing	15,747	3%
6,934	1%	Energy and Utilities	4,897	1%
37,960	8%	Financial Institutions	40,040	8%
31,377	7%	Health and Care	26,215	6%
45,925	9%	Information Technology	48,225	10%
74,386	15%	Other	69,631	14%
		Debt Security		
0	0%	Corporate Bonds (Investment Grade)	34,021	7%
29,674	6%	UK Government	88,111	18%
0	0%	Other	43,580	9%
48,831	10%	Private Equity:	0	0%
		Investment Funds and Unit Trusts:		
81,832	17%	Equities	0	0%
40,659	8%	Infrastructure	42,179	9%
9,091	2%	Cash and Cash Equivalents:	7,849	2%
491,107	100%	Total Assets	483,994	100%

The below asset values are at bid value as required by IAS19.

# **Basis for Estimating Assets and Liabilities**

Liabilities have been assessed on an actuarial basis using the projected unit method, an estimate of the pensions that will be payable in the future years dependent on assumptions about mortality rates, salary levels, etc. The estimates are based on the latest full valuation of the Fund at 31 March 2023, projected forward to 31 March 2026. The following table shows the principal assumptions used by Hymans Robertson LLP, the Fund's independent actuaries, to estimate the Council's post-employment benefits transactions, and the Council's share of the Pension Fund's defined benefit obligation (scheme liabilities) and scheme assets. The mortality assumptions are based on lives aged 45 and 65 at the latest Fund valuation date and not the balance sheet date:

2023-2024		2024-2025
4.80%	Discount rate for defined benefit obligation	5.80%
3.30%	Rate of increase in salaries	3.30%
2.80%	Rate of increase in pensions	2.80%
	Mortality assumptions:	
	Longevity at age 65 for current pensioners	
21.0	Men	20.9
23.7	Women	23.6
	Longevity at age 65 for future pensioners	
22.1	Men	22.1
25.6	Women	25.6
	Commutation assumptions – percentage of the maximum additional tax- free cash (per HM Revenue & Customs limits) converted from annual pensions into retirement lump sum:	
50%	For pre- April 2009 service	50%

The estimation of the defined benefit obligation is sensitive to the actuarial assumptions set out in the table above. The sensitivity analyses below have been determined based on reasonably possible changes to the assumptions occurring at the end of the reporting period and assumes for each change that the assumption analysed changes while all the other assumptions remain constant. In practice this is unlikely to occur, and changes in some of the assumptions may be interrelated. The estimations

in the sensitivity analysis have followed the accounting policies for the scheme, i.e., on an actuarial basis using the projected unit credit method.

Changes in assumptions as at 31 March 2025:	Approximate increase to Employer	Approximate Monetary Amount
	%	£000
0.1% decrease in Real Discount Rate	2%	5,627
1 year increase in member life expectancy	4%	12,389
0.1% increase in the Salary Increase Rate	0%	322
0.1% increase in the Pension Increase Rate	2%	5,457

Orkney Islands Council Pension Fund does not have an asset and liability matching strategy.

### Impact on the Authority's Cash Flows

The objectives of the scheme are to keep employers' contributions at as constant a rate as possible. The Council has agreed a strategy with the scheme's actuary to maintain a funding level of 100% over the next 20 years. Funding levels are monitored on an annual basis. The next triennial valuation is due to be completed as at 31 March 2026.

The Fund is taking account of recent national changes to the Local Government Pension Scheme in Scotland such as the move from 1 April 2015 to a new Career Average Revalued Earning Scheme (CARE) for future accruals.

The Authority anticipates paying £8.324M in contributions to the scheme in 2025/26.

#### **Statutory Accounts**

It is a statutory requirement to publish a separate Annual Report and Accounts for the Orkney Islands Council Pension Fund. A copy of the annual report and accounts is available on the Council website: <u>Pension Fund Annual Accounts</u>.

# **Note 34 Contingent Liabilities**

Contingent liabilities are possible obligations that arise from past events whose existence will only be confirmed by the occurrence or non-occurrence of one or more uncertain future events.

#### Former Landfill and Quarry Sites Re-instatement

The Council is responsible under environmental and planning legislation for the ongoing monitoring, and if required maintenance and reinstatement of current and former landfill and quarry sites. The Quarries Working Group meets on a regular basis to discuss the former landfill and quarry sites, with a view to making decisions on how best to proceed with maintenance, reinstatement or disposal. The working group is made up of officers from Neighbourhood Services, Planning and Community Services, Property Asset Management and Facilities and Finance.

As at 31 March 2025, no financial provision has been made however the Council recognises that a contingent liability in respect of future reinstatement of current and former landfill and quarry sites operated by the Council may arise as a result of this work however the timing of liabilities in respect of current and former landfill and quarry sites is uncertain and the associated costs cannot be reliably estimated at this time.

### **Grant Funding Conditions**

The Council receives grant income from a number of external agencies and public bodies in support of the delivery of a range of projects being undertaken. The standard conditions for grants received apply for a number of years after the end of the financial year in which the final instalment of the grant is paid. This means that the funding body, as the Grantor, can reclaim grant payments should the standard conditions of the grant be breached during this period.

### Merchant Navy Officers Pension Fund (MNOPF)

The MNOPF is closed to new members and to future accrual from 31 March 2016, when contributing members were transferred to the Ensign Retirement Plan (for the MNOPF). The MNOPF is a multi-employer defined-benefit scheme and the Council cannot identify its share of the underlying assets and liabilities.

A full triennial actuarial valuation as at 31 March 2024 was finalised on 27 March 2025 (mnopf.co.uk). Key results were:

	31 March 2024	31 March 2025
	£000	£000
Technical Provisions Funding Level	99%	102%
Surplus/(deficit)	(11,000)	58,000

The Trustee and the Participating Employers agreed no deficit-repair contributions will be levied, as the shortfall is expected to be recovered from investment returns under the 2025 Recovery Plan. The next full valuation is due as at 31 March 2027; in the interim, annual funding updates will continue (next due 31 March 2026).

### **Orkney Islands Council Pension Fund**

Following recent legal judgements, the funding valuation position as at 31 March 2021 includes an allowance for full Guaranteed Minimum Pension equalisation (indexation) treatment. A further ruling on Guaranteed Minimum Pension historical transfers is unlikely to be significant in terms of impact on the pension obligations. An allowance for the estimated impact of the McCloud judgement is also included within the funding valuation positions noted above. Whilst there is still uncertainty surrounding the potential remedy to the Goodwin judgement the approximate impact is likely to be minimal, therefore there has been no adjustment applied to the valuation.

The results of the 2017 cost cap were finalised in 2021/22 and suggest no changes to employer contribution rates recently certified and put in place by the LGPS administering authority from 1 April 2024.

# Note 35 Nature and Extent of Risks Arising from Financial Instruments

The Authority's activities expose it to a variety of financial risks:



The Council's management of treasury risks actively works to minimise the Council's exposure to the unpredictability of financial markets and to protect the financial resources available to fund services. The Council has fully adopted CIPFA's Code of Treasury Management Practices and has written principles for overall risk management as well as written policies and procedures covering specific areas such as credit risk, liquidity risk and market risk.

### **Credit Risk**

Credit risk arises from the short-term lending of surplus funds to financial institutions and local authorities, as well as credit exposures to the council's customers.

The risk is minimised through the Annual Investment Strategy, which can be found at the following link: <u>Annual Investment Strategy 2024-25</u>

#### **Credit Risk Management Practices**

The Council's credit risk management practices are set out on pages 58 to 63 of the Annual Investment Strategy. It is the policy of the council to place deposits only with a limited number of high-quality banks, building societies and money market funds whose credit rating is independently assessed as sufficiently secure by the Council's treasury advisers and to restrict lending to a prudent maximum amount for each entity.

Deposits are not made with banks and financial institutions unless they are rated independently with minimum score of A1/P1/F1 short term debt ratings with Moodys, Standard & Poors or Fitch. During the year the authority has a policy of not lending more than 25% of its surplus balances to individual institutions at any one time.

The following analysis summarises the Council's potential maximum exposure to credit risk, based on past experience and current market conditions. No credit limits were exceeded during the financial year and the Council expects full repayment on the due date of deposits placed with its counterparties.

2024-2025	Amount at 31 March 2025 £000	Adjustment for Market Conditions at 31 March 2025 %	Estimated maximum exposure to default and uncollectability at 31 March 2025 £000
Deposits with financial institutions and local authorities	11,679	70	1000
Customers (sundry income)	5,890	48.20	2,839
Total	17,569		2,839

The following significant inputs, assumptions and estimation techniques have been used in calculating impairment loss allowances:

The Authority has assessed each category of financial asset in order to determine if an impairment loss is required. Impairment losses are calculated to reflect the expectation that the future cash flows might not take place because the borrowers could default on their obligation. The authority has used reasonable and supportable information available for each financial instrument in order to determine the loss allowance model. Considered in this determination is also the credit status of the instrument on initial recognition, if available, together with an assessment of general economic conditions and whether the credit risk has increased significantly since initial recognition. Forward-looking information has been incorporated into the determination of any movement in fair value.

During the reporting period changes were made to the estimation technique in respect of the provision for bad debt, with the previous aged analysis provision replaced by a risk-based approach to assess the probability of default by debtor.

No credit limits were exceeded during the reporting period and the authority does not expect any losses from non-performance by any of its counterparties in relation to deposits and bonds.

The Authority does not allow credit for customers such that of the  $\pounds 5.890M$  debtors balance,  $\pounds 2.916M$  is less than one month old, leaving a balance of  $\pounds 1.548M$  that is past its due date for payment. The past due but not impaired amounts can be analysed by age as follows:

2023-2024		2024-2025
£000		£000
600	Less than three months	677
145	Three to six months	111
150	Six months to one year	199
431	More than one year	561
1,326	Sundry income debtors balance	1,548

During the year the impairment loss allowance on overdue sundry income debtors increased by  $\pm 0.250M$ , being an increase from  $\pm 1.193M$  to  $\pm 1.443M$ .

### **Amounts Arising from Expected Credit Losses**

The Authority has adopted the simplified approach for expected credit losses allowances. There have been no loss allowances recognised during the year and no expected credit losses realised.

### Collateral

Orkney Islands Council acts as the lender of last resort for housing loans. In such cases the Council takes a standard security over the property. As at 31 March 2025 the outstanding value of loans advanced by the Council was £2.056M (£2.207M as at 31 March 2024).

### Liquidity risk

The authority has a cash flow management system that seeks to ensure that cash is available as needed. If unexpected movements happen, the authority has ready access to borrowings from the money markets and the Public Works Loans Board. There is no significant risk that it will be unable to raise finance to meet its commitments under financial instruments. Instead, the risk is that the authority will be bound to replenish a significant proportion of its borrowings at a time of unfavourable interest rates. The authority sets limits on the proportion of its fixed rate borrowing during specified periods.

The maturity analysis of the principal element of borrowing is as follows:

	2023-2024	2024-2025	
	£000	£000	
Less than one year	15,029	10,000	
Between one and two years	0	10,000	
Between two and five years	0	0	
More than five years	30,000	30,000	
	45,029	50,000	

As the authority also maintains a temporary loans portfolio, with lending of surplus funds on the money markets as an integral part of its day-to-day cash flow management activities, there is no significant risk that it will be unable to raise finance to meet its commitments under financial instruments.

# Market risk: interest rate risk

The Authority is exposed to risk in terms of its exposure to interest rate movements on its borrowings and investments. Movements in interest rates have a complex impact on the authority. For instance, a rise in interest rates would have the following effects:

Borrowings at variable rates – the interest expense charged to the Surplus or Deficit on the Provision of Services will rise.	Borrowings at fixed rates – the fair value of the liabilities borrowings will fall.
Investments at variable rates – the interest income credited to the Surplus or Deficit on the Provision of Services will rise.	Investments at fixed rates – the fair value of the assets will fall.

Borrowings are not carried at fair value, so nominal gains and losses on fixed rate borrowings would not impact on the Surplus or Deficit on the Provision of Services or Other Comprehensive Income and Expenditure. However, changes in interest payable and receivable on variable rate borrowings and investments will be posted to the Surplus or Deficit on the Provision of Services and affect the General Fund Balance pound for pound. Movements in the fair value of fixed rate investments that have a quoted market price will be reflected in Other Comprehensive Income and Expenditure. The authority's investment strategy aims to manage interest rate risk by maintaining a number of discrete investment portfolios which are managed by external fund managers. The separation of equities, multi-asset and bond investments in this way effectively minimises the Council's exposure to interest rate movements. The risk of loss remains with the authority. In the longer term, the Scottish Government regularly reviews the level of grant support it provides to local authorities, which may result in additional support being provided to recognise the impact of changes in interest rates on the local authority's finances.

To illustrate the notional impact of changes in interest rates upon the Council, the following table shows the financial effect if rates had been 1% higher, with all other variables held constant.

	2023-2024	2024-2025
	£000	£000
Increase in interest receivable on variable rate investments	109	117
Impact on Surplus or Deficit on the Provision of Services	109	117
Decrease in fair value of variable rate investment assets	416	427
Decrease in fair value of fixed rate borrowings liabilities (no impact on the	3,179	2,633
Surplus or Deficit on the Provision of Services or Other Comprehensive Income		
and Expenditure)		

The impact of a 1% fall in interest rates would be as above but with the changes being reversed.

#### Market risk: price risk

The authority held £260.718M of investments as at 31 March 2025 in the form of equities, multi-asset and bonds. The authority is consequently exposed to losses arising from movement in the price of the shares.

The authority's investment strategy limits its exposure to price movements by diversifying its investment portfolio through the use of external fund managers, investment guidelines, benchmarks and targets.

These clearly defined shares are mainly classified as Fair Value through Profit or Loss with the investment in the local wind energy company and fishing quota classified as Fair Value Other Comprehensive Income, meaning that all movements in price will impact directly on the income and expenditure statement. A general shift of 5% in the general price of shares (positive or negative) would have resulted in a £13.036M gain or loss being recognised in the income and expenditure statement.

#### Market risk: foreign exchange risk

As part of the portfolio of £260.718M of investments, the authority held £74.228M of investments in the form of global equities and multi-assets pooled funds.

The authority's investment strategy limits its exposure to price movements by diversifying its investment portfolio through the use of external fund managers, investment guidelines, benchmarks and targets.

These clearly defined shares are all classified as Fair Value through Profit or Loss, meaning that all movements in price will impact directly on the income and expenditure statement. A general shift of 5% in the general price of shares (positive or negative) would have resulted in a £3.714M gain or loss being recognised in the income and expenditure statement.

# Note 36 Charitable and Non-Charitable Trust Funds

This section of the Annual Accounts shows the summary of transactions relating to the Charitable and Non-Charitable Trust Funds administered by Orkney Islands Council as sole trustee. A summary of the balances held at 31 March 2025 and how these balances were invested is also detailed. Orkney Islands Council administers these Funds and separately accounts for them. They do not form part of the Council's single entity balance sheet, although under s222 of the Local Government (Scotland)

Act 1973, the property of the Trust Funds "vest[s] in" the relevant local authority. However, they are included in the Annual Accounts of the Council as a note to the core financial statements.

Many of the sundry trusts are registered with the Office of the Scottish Charity Regulator (OSCR) as charities. Details of these are shown in Note 1 below.

### Summary Income and Expenditure Statement

2023-2024		2024-2025		
		Registered Charitable Trusts	Non- Registered Trusts	Total
£000		£000	£000	£000
	Income			
(496)	Interest on Investments etc.	(2)	(146)	(148)
	Expenditure			
29	General expense	15	300	315
(467)	(Surplus)/ Deficit for the Year	13	154	167

31 March 2024			31 March 2025			
		Note	Registered Charitable Trusts	Non- Registered Trusts	Total	
£000			£000	£000	£000	
1,177	Short-term Deposits with Orkney Islands Council		29	986	1,015	
(1)	Current Liabilities		(1)		(1)	
1,176	Total Assets less Liabilities		28	986	1,014	
	Represented by					
1,176	Trust Fund Balances		28	986	1,014	
1,176	Total Net Worth		28	986	1,014	

# 1. Registered as Charities

The table below details the names and Scottish Charity number of each of the charitable trust funds which are registered with the Office of the Scottish Charity Regulator (OSCR). The Council has prepared Charities Statement of Recommended Practice (SORP) compliant financial statements on a receipts and payments basis for submission to OSCR.

Orkney Educational Trust (OET)	SC044607
William Orkney Reid's Bursary Fund	SC044607

# 2. Trust Fund Balances

The funds registered with OSCR and administered by the Council, and their purposes are as follows:

	£000
Orkney Educational Trust	
Various bursary awards to promote further education opportunities, sports, visual arts,	23
music and drama	
William Orkney Reid's Bursary Fund	
To assist the education of any promising pupils at Kirkwall Grammar School	6
Total	29

Copies of the annual accounts of the Charitable Funds are available on the Council website.

# Note 37 Common Good Fund

Common Good Funds were inherited from the former Burgh Councils at reorganisation of local government in 1975. Common Good Funds are held for the benefit of residents of the former Burghs of Stromness and Kirkwall.

The assets of the Fund are the properties of these former Burghs and monies are invested with the Council's Loans Fund. The Fund's main expenditure is incurred in respect of the maintenance of properties and the provision of grants to local organisations, while the Fund's income is derived from property rentals and interest generated on investments.

2023-2024		2024-2025
£000		£000
	Income	
(55)	Interest on Investments etc.	(64)
0	Transfer to revaluation	0
	Expenditure	
32	General Expenditure	17
(23)	(Surplus)/ Deficit for the Year	(47)

31 March 2024		31 March 2025		
Total	Balance Sheet	Stromness	Kirkwall	Total
£000		£000	£000	£000
Investments				
305	Property	36	266	302
169	Heritage Assets	0	169	169
225	Capital Deposits	50	175	225
699	Total Long-Term Assets	86	610	696
473	Loans Fund Deposits	158	367	525
473	Current Assets	158	367	525
0	Less Current Liabilities	0	0	0
473	Net Current Assets	158	367	525
1,172	Net Assets	244	977	1,221
Represented by:				
224	Capital Reserve	54	176	230
500	Revenue Reserve	151	371	522
448	Revaluation Reserve	39	430	469
1,172	Accumulated Funds	244	977	1,221

## **Housing Revenue Account**

#### Housing Revenue Account income and expenditure statement

The Housing Revenue Account (HRA) reflects a statutory obligation to maintain a revenue account for local authority housing provision in accordance with the Housing (Scotland) Act 1987. The Housing Revenue Account income and expenditure statement shows the economic cost in the year of providing housing services in accordance with generally accepted accounting practices, rather than the amount to be funded from rents and government grants. Councils charge rents to cover expenditure in accordance with regulations; this may be different from the accounting cost. The increase or decrease in the year, on the basis on which rents are raised, is shown in the movement on the Housing Revenue Account statement.

2023-2024		2024-2	2025
£000		£000	£000
	Expenditure:		
2,226	Repairs and maintenance	2,485	
979	Supervision and management	989	
2,477	Depreciation and impairment of non-current assets	2,325	
9	Increase or (decrease) in the allowance for bad debts	42	
5,691			5,841
	Income:		
(4,468)	Dwelling rents	(4,698)	
(118)	Other income	(104)	
(4,586)			(4,802)
1,105	Net cost of HRA services as included in the comprehensive income		1,039
	and expenditure statement		
	HRA share of the operating income and expenditure included in the		
	comprehensive income and expenditure statement		
(1,992)	Capital grants	(1,938)	
6	(Gain) or loss on sale of HRA non-current assets	83	
413	Interest payable and similar charges	529	
(39)	Pensions interest cost and expected return on pensions assets	(41)	
(1,612)			(1 <i>,</i> 367)
(507)	(Surplus) or deficit for the year on HRA services		(328)

#### Movement on the Housing Revenue Account statement

This statement shows the movement in the year on the Housing Revenue Account (HRA) Balance. The surplus or deficit for the year on the HRA income and expenditure statement represents the true economic cost of providing the Council's HRA services, more details of which are shown in the HRA income and expenditure statement itself. The adjustments between accounting basis and funding basis under regulations detail the adjustments that are made to the HRA income and expenditure, as recognised by the Council in the year in accordance with proper accounting practice, to the statutory amounts required to be charged to the HRA Balance for dwellings rent setting purposes.

2023-2024			2024-20	)25	
£000		£000	£000	£000	£000
(503)	Balance on the HRA at the end of the previous year				(803)
(507)	(Surplus) or deficit for the year on the HRA income and expenditure statement			(328)	
	Adjustments between accounting basis and funding basis under regulations:				
(6)	Reverse out gain or (loss) on sale of HRA non-current assets		(83)		
	HRA share of contributions to or (from) the Pension Reserve:				
(37)	Reverse out net charges made for post-employment benefits in accordance with IAS19	(45)			
60	Pensions cost chargeable for the year in accordance with statutory provisions: employer's contributions payable to Orkney Islands Council Pension Fund	58			
	HRA share of contributions to or (from) the Pension Reserve				
0	Capital expenditure funded by the HRA				
	<i>Transfer to or (from) the Capital Adjustment</i> <i>Account:</i>				
(2,477)	Reverse out depreciation and impairment gains on non-current assets	(2,325)			
1,992	Reverse out credits made for capital grants	1,938			
851	Loans fund principal contribution from the HRA	1,247			
366	Transfer to or (from) the Capital Adjustment Account		0		
383	Total of adjustments between accounting basis and funding basis under regulations			790	
(124)	Net (increase) or decrease before transfers to or from reserves			462	
(176)	Transfers to or (from) reserves			(242)	
(300)	(Increase) or decrease in the year on the HRA				220
(803)	Balance on the HRA at the end of the current year				(583)

#### Notes to the Housing Revenue Account income and expenditure statement

#### 1. The number and types of dwelling in the Council's housing stock

The Council was responsible for managing 1,024 dwellings during 2024/25 (993 in 2023/24). The following shows an analysis of these dwellings by type.

Number at 31 March 2024 (Restated)	Type of dwelling	Number at 31 March 2025
28	One-apartment	28
383	Two-apartment	394
321	Three-apartment	328
242	Four-apartment	256
16	Five-apartment	15
3	Six-apartment	3
993	Total	1,024

#### 2. The amount of rent arrears

At 31 March 2025 total rent arrears amounted to £0.575M (£0.559M at 31 March 2024). This is 12.24% of the total value of rental income at 31 March 2025.

#### 3. The provision considered to be necessary in respect of uncollectable rent arrears

In the financial year 2024/25 the rental bad debt provision has increased by  $\pounds 0.020M$  ( $\pounds 0.005M$  increase during 2023/24). The provision to cover the potential loss of income stands at  $\pounds 0.207M$  at 31 March 2025. This is 4.40% of the total value of rents at that date.

#### 4. The total value of uncollectable void rents

The total value of uncollectable void rents for Council dwellings that were not let during the year was  $\pm 0.067M$  ( $\pm 0.062M$  during 2023/24).

## Council Tax Income Account

Councils raise taxes from residents by way of a property tax – the council tax – which is based on property values. Each dwelling house in a local authority area is placed into one of eight valuation bands, "A" to "H". The Council declares an annual charge for band D properties and all other properties are charged a proportion of this – lower valued properties pay less; higher valued properties pay more. The Council Tax Income Account shows the gross income raised from Council Taxes levied and deductions made under statute. The resultant net income is transferred to the Council's comprehensive income and expenditure statement.

2023-2024		2024-2025
£000		£000
14,817	Gross council tax levied	14,960
(997)	Council Tax Reduction Scheme	(990)
(1,806)	Other discounts and reductions	(1,296)
(110)	Write-off of uncollectable debts and allowance for impairment	(145)
(70)	Adjustment to previous years' council tax	(68)
11,834	Transfer to the General Fund	12,461

#### Calculation of the council tax

Dwellings are valued by the Assessor and placed within valuation bands ranging from the lowest "A" to the highest "H". The Council Tax base is the number of chargeable dwellings across all valuation bands (adjusted for dwellings where discounts apply), after providing for non-payment, expressed as an equivalent number of band D dwellings. The band D Council Tax charge is calculated using the Council Tax base and this in turn fixes the charge for each of the other bands, which are based on pre-determined proportions relative to the band D charge. The band D charge for 2024/25 was  $\pounds1,369.21$  ( $\pounds1,369.21$  in 2023/24).

A discount of 25% on the Council Tax is made where there are fewer than two residents in a property. Discounts of 50% are made for unoccupied property for a period of up to six months. Certain persons are disregarded for Council Tax purposes, including people who are in detention, students and people who are severely mentally impaired. Reductions in Council Tax payable are also available for people with disabilities.

Charges for water and sewerage services are the responsibility of Scottish Water. Orkney Islands Council collects total monies and makes a precept payment to Scottish Water on the basis of collection levels based on a pre-determined formula. The figures below exclude the water and sewerage charges.

#### Annual council tax charges

2024-2025								
Band A	Band B	Band C	Band D	Band E	Band F	Band G	Band H	
£912.81	£1,064.94	£1,217.08	£1,369.21	£1,798.99	£2,224.97	£2,681.37	£3,354.57	

#### Calculation of the council tax base

2024-2025	Number of dwellings	Number of exemptions	Disabled relief	Discounts of 25%	Discounts of 50%	Council Tax Reduction	Total equivalent dwellings	Ratio to Band D	Band D equivalents
@	0	0	7	(1)	0	(2)	4	200/360	2
Band A	2,371	(289)	5	(270)	(27)	(308)	1,482	240/360	988
Band B	2,947	(147)	10	(333)	(20)	(348)	2,109	280/360	1,640
Band C	2,508	(91)	(1)	(221)	(10)	(177)	2,008	320/360	1,785
Band D	1,937	(38)	0	(133)	(8)	(73)	1,685	360/360	1,685
Band E	1,598	(13)	(13)	(74)	(7)	(14)	1,477	473/360	1,941
Band F	387	(5)	0	(14)	(2)	(4)	362	585/360	588
Band G	25	0	0	(1)	0	0	24	705/360	47
Band H	6	(1)	0	0	0	0	5	882/360	12
Total	11,779	(584)	8	(1,047)	(74)	(926)	9,156		8,688

Class 17 and 24 dwellings	0
Sub-total	8,688
Provision for non-payment and future award of discounts and reliefs	(99)
Council tax base	8,589

@ denotes additional relief for disabled persons occupying Band A properties

## **Non-Domestic Rates Account**

This account is an agent's statement that reflects the statutory obligation for those councils who issue bills to non-domestic rate payers to maintain a separate non-domestic rate account. The account shows the rates collected from non-domestic rate payers during the year. Any difference between the rates collected and the amount the Council is guaranteed to receive under the national pooling arrangements is adjusted via the Scottish Government's general revenue grant to the Council. Non-domestic rate income is redistributed from the national non-domestic rate pool in proportion to the resident population of each council area, and therefore bears no direct relationship with the amount charged or collected by those councils.

2023-2024		2024-2025
£000		£000
16,853	Gross rates levied	17,511
(4 <i>,</i> 854)	Reliefs and other deductions	(5,139)
(162)	Write-offs of uncollectable debts and allowance for impairment	(97)
11,837	Net non-domestic rate income	12,275
(70)	Adjustment to previous years' non-domestic rates	46
(294)	Contribution (to) or from the national non-domestic rate pool	(145)
11,473	Transfer to comprehensive income and expenditure statement	12,176

#### The nature and amount of each rate fixed

The non-domestic rates charge for each subject is determined by the rateable value placed upon it by the Assessor, multiplied by the rate per pound (the "rate poundage"). The national non-domestic rates poundage is set each year by the Scottish Ministers. For 2024/25 the charge was 49.8 pence in the pound. From 1 April 2017 the Scottish Government amended the existing Small Business Bonus Scheme (SBBS). Under the SBBS properties with a rateable value up to and including £12,000 are entitled to a 100% reduction in their business rates. Properties with a rateable value of between £12,001 and £15,000 receive a 25% reduction. Additionally, a business with two or more properties with a combined rateable value of £35,000 are eligible to qualify for relief of 25% on individual properties with a rateable value of £15,000 or less.

For properties with a rateable value over £51,000 but less than £100,000 a supplement of 1.3 pence in the pound was added as per the Non-Domestic Rates (Levying) (Scotland) Regulations 2020. For properties with a rateable value over £100,001 the supplement was 2.6 pence in the pound.

Analysis of Orkney Islands Council's rateable values:

2024-2025		£000	£000
Rateable value at 1 April 2024:	Commercial	9,854	
	Industrial and Freight Transport	5,215	
	Others	18,463	
			33,532
Running roll (full-year rateable value)			(21)
Rateable value at 31 March 2025			33,511
Wholly exempt subjects			(521)
Net rateable value at 31 March 2025			32,990

## Harbour Authority Account

#### Harbour Authority Revenue Account income and expenditure statement

The Orkney Council Act 1974 permits the Council to establish and operate a Harbour Authority Account. The trading position from harbour operations is reflected within the Council's Cost of Services, with surpluses carried to a Strategic Reserve Fund within the Harbour Authority Account.

The purpose of the Strategic Reserve Fund is to provide for the benefit of Orkney and its inhabitants including the development of one-off strategic capital projects. The Strategic Reserve Fund is also supporting the level of General Fund Services as part of an agreed Medium Term Financial Strategy at a time when support from Central Government is forecast to decline.

As surplus balances have accumulated over the years, the range of asset classes that the Strategic Reserve Fund holds has expanded to include an extensive portfolio of equities, bonds, diversified growth and UK property funds that are all managed by external fund managers. In addition to this, the Council also holds a range of local investments, including a portfolio of investment properties, shares in companies, fishing quota and loans to business.

The prime objective for the managed fund investments is to maintain or increase their value in real terms over time, after allowing for disbursements or spending commitments on the Strategic Reserve Fund. To achieve this, external fund managers are incentivised to outperform the financial markets for their respective mandates, in order to meet the targets set by the Council.

2023-2024		20	24-2025	
£000		£000	£000	£000
Net		Expenditure	Income	Net
(842)	Scapa Flow Oil Port	7,901	(10,139)	(2,238)
1,839	Miscellaneous Piers and Harbours	15,592	(16,353)	(761)
997		23,493	(26,492)	(2,999)
997	Net cost of Harbour Services as included in the			(2,999)
	comprehensive income and expenditure statement			
	Harbours share of the operating income and expenditure inc comprehensive income and expenditure statemen			
(83)	Capital Grants			(1,145)
32	(Gain) or loss on sale of Harbour Authority assets			56
1,246	Interest payable and similar charges			1,477
(27,311)	Harbours Investment (Gain)/loss			(2,400)
(536)	Pensions interest cost and expected return on pensions assets			(530)
(25,655)	(Surplus) or deficit for the year on Harbour Authority			(5,541)

#### Movement on the Harbour Authority Revenue Account Statement

This statement shows the movement in the year on the Harbour Authority Revenue Account Balance. The surplus or deficit for the year on the Harbour income and expenditure statement represents the true economic cost of providing the Council's Harbour Authority, more details of which are shown in the Harbour income and expenditure statement itself. The adjustments between accounting basis and funding basis under regulations detail the adjustments that are made to the Harbour income and expenditure, as recognised by the Council in the year in accordance with proper accounting practice, to the statutory amounts required to be charged to the Harbour Balance.

2023-2024			2024-2025			
£000		£000	£000	£000		
(211,678)	Balance on the Harbour Authority at the end of the previous year			(227,483)		
(25,655)	(Surplus) or deficit for the year on the Harbour income and expenditure statement			(5,541)		
	Adjustments between accounting basis and funding basis under regulations:		8			
10	Difference between any other item of income and expenditure determined in accordance with the Code and determined in accordance with statutory Harbour requirements		(56)			
(32)	Reverse out gain or (loss) on sale of Harbour non-current assets		29			
	Harbour share of contributions to or (from) the Pension Reserve:					
(509)	Reverse out net charges made for post-employment benefits in accordance with IAS19	(575)				
818	Pensions cost chargeable for the year in accordance with statutory provisions: employer's contributions payable to Orkney Islands Council Pension Fund	755				
309	Harbour share of contributions to or (from) the Pension Reserve		180			
(6)	Harbour share of contributions to or (from) the Employee Statutory Adjustment Account		3			
350	Capital expenditure funded by the Harbour Authority		629			
	Transfer to or (from) the Capital Adjustment Account:	•				
2,188	Reverse out depreciation and impairment losses on non-current assets	(5,811)				
83	Reverse out credits made for capital grants	1,145				
1,254	Loans fund principal contribution from the Harbour Authority	1,259				
3,525	Transfer to or (from) the Capital Adjustment Account		(3,407)			
4,156	Total of adjustments between accounting basis and funding basis under regulations			(2,614)		
(21,499)	Net (increase) or decrease before transfers to or from reserves			(8,155)		
E COA	Contributions to //from) Constal Fund Societas		20 625			
5,694	Contributions to/(from) General Fund Services Contributions to/(from) Housing Revenue Account House Build		20,635			
U	Programme					
5,694	Transfers to or (from) reserves:			20,635		
(15,805)	(Increase) or decrease in the year on the Harbour Authority			12,480		
(227,483)	Balance on the Harbour authority at the end of the current year			(215,003)		

The Harbour Authority fund balance is represented by the following earmarked funds:

		2023-2024				2024-2025	
Harbour Balances	Balance as at 1 April 2023 £000	Transfers in 2023- 2024 £000	Transfers out 2023- 2024 £000	Balance as at 31 March 2024 £000	Transfers in 2024- 2025 £000	Transfers out 2024- 2025 £000	Balance as at 31 March 2025 £000
Strategic Reserve Fund	188,445	25,846	(9 <i>,</i> 404)	204,887	6,585	(21,168)	190,304
Flotta Terminal Decline & Decommissioning Fund	5,574	1,731	(1,731)	5,574	1,364	(1,364)	5,574
Conservation Fund	198	10	0	208	10	0	218
Talented Performers Fund	63	3	(1)	65	3	0	68
Travel Fund	107	6	0	113	6	0	119
Fisheries Fund	0	0	0	0	0	0	0
Orkney Memorial Fund	434	22	(7)	449	22	(15)	456
Talented Young Persons Fund	9	1	(2)	8	0	0	8
Miscellaneous Piers Reserve Fund	7,365	0	(983)	6,382	2,077	0	8,459
Renewable Energy Fund	9,483	314	0	9,797	0	0	9,797
Harbour Fund Balances	211,678	27,933	(12,128)	227,483	10,067	(22,547)	215,003

## **UHI Orkney Account**

#### UHI Orkney Revenue Account income and expenditure statement

Orkney Islands Council provides further and higher education provision through UHI Orkney which is funded by direct grants from the Scottish Funding Council (SFC). The trading position from these activities is reflected within the Council's Comprehensive Income and Expenditure Statement as part of financing and investment expenditure.

2023-2024		2024	-2025
£000		£000	£000
	Expenditure:		
4,780	Staff Costs	5,608	
547	Property Costs	554	
764	Supplies & Services	789	
96	Transport Costs	84	
158	Administration Costs	120	
173	Apportioned Costs	131	
480	Depreciation and impairment of non-current assets	494	
13	Provision for Bad Debts	(16)	
7,011			7,764
	Income:	-	
(4,366)	Grants	(4,302)	
(1,584)	Fees & Charges	(1,769)	
(229)	Other income	(221)	
(6,179)			(6,292)
832	Net cost of UHI Orkney services as included in the comprehensive		1,472
	income and expenditure statement		
	UHI Orkney share of the operating income and expenditure included in the comprehensive income and expenditure statement:		
0	Capital Grants		0
(1)	Gains (Cr)/Loss on Sale of UHI Orkney Fixed Assets		0
(208)	Pensions interest cost and expected return on pensions assets		(216)
623	(Surplus) or deficit for the year on UHI Orkney		1,256

#### Movement on the UHI Orkney Revenue Account Statement

This statement shows the movement in the year on UHI Orkney Revenue Account Balance. The surplus or deficit for the year on UHI Orkney income and expenditure statement represents the true economic cost of providing the Council's Further and Higher Education services, more details of which are shown in UHI Orkney income and expenditure statement itself. The adjustments between accounting basis and funding basis under regulations detail the adjustments that are made to UHI Orkney income and expenditure, as recognised by the Council in the year in accordance with proper accounting practice, to the statutory amounts required to be charged to UHI Orkney Balance.

2023-2024			2025		
£000		£000	£000	£000	£000
139	Balance on UHI Orkney at the end of the previous year				555
623	(Surplus) or deficit for the year on UHI Orkney income and expenditure statement			1,256	
	Adjustments between accounting basis and funding basis under regulations:				
	UHI Orkney share of contributions to or (from) the Pension Reserve:				
(198)	Reverse out net charges made for post-employment benefits in accordance with IAS19	(234)			
318	Pensions cost chargeable for the year in accordance with statutory provisions: employer's contributions payable to Orkney Islands Council Pension Fund	307			
120	UHI Orkney share of contributions to or (from) the Pension Reserve		73		
93	UHI Orkney share of contributions to or (from) the Employee Statutory Adjustment Account		(32)		
31	Capital expenditure funded by UHI Orkney		0		
1	Gain or loss on sale of UHI Orkney fixed assets		0		
	Transfer to or (from) the Capital Adjustment Account:				
0	Reverse out credits made for capital grants	0			
(452)	Reverse out depreciation and impairment losses on non-current assets	(437)			
(452)	Transfer to or (from) the Capital Adjustment Account		(437)		
(207)	Total of adjustments between accounting basis and funding basis under regulations			(396)	
416	Net (increase) or decrease before transfers to or from reserves			860	
0	Transfers to or (from) reserves			0	
416	(Increase) or decrease in the year on UHI Orkney				860
555	Balance on UHI Orkney at the end of the current year				1,415

## **Group Accounts**

#### **Statement of Group Accounting Policies**

The Code of Practice on Local Authority Accounting in the United Kingdom 2010-2011 (the Code) placed a requirement on authorities to consider all their interests in external organisations including limited companies and other statutory organisations. This includes other local authorities or similar bodies defined in section 106 of the Local Government (Scotland) Act 1973 e.g., statutory bodies such as Valuation Boards.

Authorities are required to prepare a full set of group accounts in addition to their own Council's accounts where they have a material interest in such entities. The group Financial Statements to 31 March 2025 represents the consolidation of the balances and transactions of the Council, its subsidiaries, associate and joint ventures.

The group accounting policies are those specified for the single entity financial statements. The financial reporting framework that has been applied in the preparation of the group members is FRS 102 "The Financial Reporting Standard applicable in the UK and Republic of Ireland" ("FRS 102)" and the requirements of the Companies Act 2006.

#### **Combining Entities**

A full set of group accounts, in addition to the Council's accounts, has been prepared which incorporates material balances from identified subsidiaries, associate and joint ventures. The Group Accounts consolidate the results of the Council with five other entities.

Name of Combining Entity	Method of Accounting
Orkney Ferries Limited	Subsidiary
Pickaquoy Centre Trust	Subsidiary
Hammars Hill Energy Ltd	Associate
Orkney Integration Joint Board	Joint Venture

To comply with the Code, the Council has identified one company, Orkney Ferries Limited, where the Council holds 100% of the shares and has a "controlling interest" – this is termed a "subsidiary". In accordance with the definition of 'control', the Council has included the results of the Pickaquoy Centre Trust which are reported as a "subsidiary" on the basis that the Council has power over the investee; exposure, or rights, to variable returns from its involvement with the investee; and the ability to use its power over the investee to affect the amount of the investor's returns.

The Council is also required to include the results of organisations termed as "associates", or "joint ventures" if it has a "joint control of", or "significant influence" over financial and operating policies.

The Council has included the results of Hammars Hill Energy Ltd as an "associate" within the Group Accounts, as the Council holds 28% of voting rights which is considered "significant influence". The Council's policy is to account for shareholdings in an associate to a round percentage calculation of the number of shares it holds in the entity. The Council holds 1,103,200 shares in the Company.

The Council has included the Orkney Integration Joint Board (OIJB) as a "joint venture" within the Group Accounts on the basis that the Council and the National Health Service (NHS), as the parties participating in the arrangement, have joint equal rights to the net assets of the OIJB.

The associate organisation and joint ventures were consolidated on the following basis:

		2023-2024	2024-2025
Name of Combining Entity	Method of Accounting	%	%
Hammars Hill Energy Ltd	Equity Method	28	28
Orkney Integration Joint Board	Equity Method	50	50
Orkney Research and Innovation Campus	Equity Method	50	0

Further details for each entity are provided in the notes to the Group Accounts.

#### Basis of Consolidation and Going Concern

In line with the principles contained within the Code, the Group Financial Statement for the year ended 31 March 2025 has been prepared on the basis of a full consolidation of the financial transactions and balances of the Council and its subsidiaries.

"Subsidiaries" have been accounted for under the accounting convention of the "acquisition basis". The "associate" and the "joint ventures" have been included using the equity method, where the Council's share of the net assets or liabilities of the "associate" is incorporated and adjusted each year by the Council's share of the entity's results (recognised in the Group Income & Expenditure Statement), and its share of other gains and losses.

The effect of inclusion of the above bodies on the Group Balance Sheet is to increase both Reserves and Net Assets by £9.490M representing the Council's share of the net liabilities in these entities.

The above subsidiary, associate and joint ventures consider it appropriate that their Annual Accounts should follow the "going concern" basis of accounting.

#### **Group Movement in Reserves**

#### For the Year Ended 31 March 2025

This statement shows the movement in the year on the different reserves held by the group, analysed into 'usable reserves' (i.e., those that can be applied to fund expenditure or reduce local taxation), unusable reserves and the group share of subsidiaries and associate reserves. The Surplus or (Deficit) on the Provision of Services line shows the true economic cost of providing the group's services, more details of which are shown in the Group Comprehensive Income and Expenditure Statement.

	General Fund Balance £000	HRA Balance £000	Other Reserves £000	Harbour Reserves £000	Total Usable Reserves £000	Unusable Reserves £000	Reserves £000	Authority's share of subsidiaries & associates £000	Total Group Reserves £000
Balance as at 1 April 2024	(15,844)	(803)	(9,257)	(227,483)	(253,387)	(572,379)	(825,766)	(2,433)	(828,199)
(Surplus) or deficit on provision of services	134,634	1,039	0	(2,999)	132,674		132,674	797	133,471
Other Comprehensive Expenditure and Income	(109,279)	(1,367)	0	(2,541)	(113,187)	(59,301)	(172,488)	(4,955)	(177,443)
Total Comprehensive Expenditure and	25,355	(328)	0	(5,540)	19,487	(59,301)	(39,814)	(4,158)	(43,972)
Income									
Net (Increase)/Decrease before Transfers	25,355	(328)	0	(5,540)	19,487	(59,301)	(39,814)	(4,158)	(43,972)
Adjustments between accounting basis and funding basis under regulations	(5,598)	790	(183)	(2,614)	(7,605)	7,605	0	0	0
Net (Increase)/Decrease before Transfers to Earmarked Reserves	19,757	462	(183)	(8,154)	11,882	(51,696)	(39,814)	(4,158)	(43,972)
Transfers (to) / from Earmarked Reserves	(17,705)	(242)	(2,687)	20,634	0	0	0	0	0
(Increase) / Decrease in Year	2,052	220	(2,870)	12,480	11,882	(51,696)	(39,814)	(4,158)	(43,972)
Derecognition of ORIC - discontinued operation							0	(2,900)	(2,900)
Balance as at 31 March 2025	(13,792)	(583)	(12,127)	(215,003)	(241,505)	(624,075)	(865,580)	(9,491)	(875,071)

	General Fund Balance £000	HRA Balance £000	Other Reserves £000	Harbour Reserves £000	Total Usable Reserves £000	Unusable Reserves £000	Total Authority Reserves £000	Authority's share of subsidiaries & associates £000	Total Group Reserves £000
Balance as at 1 April 2023	(28,491)	(503)	(10,089)	(211,678)	(250,761)	(561,550)	(812,311)	(3,778)	(816,089)
(Surplus) or deficit on provision of services	123,023	1,105	0	997	125,125	0	125,125	222	125,347
Other Comprehensive Expenditure and Income	(101,607)	(1,612)	0	(26,652)	(129,871)	(8,709)	(138,580)	1,123	(137,457)
Total Comprehensive Expenditure and Income	21,416	(507)	0	(25,655)	(4,746)	(8,709)	(13,455)	1,345	(12,110)
Net (Increase)/Decrease before Transfers	21,416	(507)	0	(25,655)	(4,746)	(8,709)	(13,455)	1,345	(12,110)
Adjustments between accounting basis and funding basis under regulations	(2,385)	383	(34)	4,156	(2,120)	(2,120)	0	0	0
Net (Increase)/Decrease before Transfers to Earmarked Reserves	19,031	(124)	(34)	(21,499)	(2,626)	(10,829)	(13,455)	1,345	(12,110)
Transfers (to) / from Earmarked Reserves	(10,793)	(176)	5,275	5,694	0	0	0	0	0
(Increase) / Decrease in Year	8,238	(300)	5,241	(15,805)	(2,626)	(10,829)	(13,455)	1,345	(12,110)
Balance as at 31 March 2024	(20,253)	(803)	(4,848)	(227,483)	(253,387)	(572,379)	(825,766)	(2,433)	(828,199)

## Group Comprehensive Income and Expenditure Statement for the year ended 31 March 2025

This statement shows the accounting cost in the year of providing services and managing the group in accordance with generally accepted accounting practices, rather than the amount to be funded from taxation. Authorities raise taxation to cover expenditure in accordance with regulations; this may be different from the accounting cost. The taxation position is shown in the Movement in Reserves Statement.

			2023-2024				
		£000	£000	£000	£000	£000	£000
	Notes	Expenditure	Income	Net	Expenditure	Income	Net
Cultural and Recreation		12,116	(4,341)	7,775	12,822	(5,161)	7,661
Education		53,860	(3,999)	49,861	57,365	(1,708)	55,657
Roads and Transportation		32,739	(19,326)	13,413	35,081	(20,217)	14,864
Housing Revenue Account		5,690	(4,585)	1,105	5,843	(4,804)	1,039
Harbour Authority		20,665	(19,667)	998	23,494	(26,493)	(2,999)
		7,550	(5,030)	2,520	7,381	(5,336)	2,045
Housing Services		71,836	(38,501)	33,335	76,148	(40,763)	35,385
Orkney Health & Care							
Planning and Development		6,436	(2,516)	3,920	9,227	(4,086)	5,141
Environmental Services		6,718	(1,535)	5,183	7,214	(1,796)	5,418
Other Services		11,294	(4,057)	7,237	13,362	(4,410)	8,952
Non-Distributed Costs		0	0	0	308	0	308
(Surplus)/Deficit on Continuing Operations		228,904	(103,557)	125,347	248,245	(114,774)	133,471
Other Operating Expenditure				(49)			96
Financing and Investment				(32,482)			(6,732)
Income and Expenditure				(//			
(Surplus) or Deficit on				0			(2,483)
Discontinued Operations Taxation and Non-Specific				(07 526)			(106,645)
Grant Income: Other				(97,536)			(100,045)
Associates and Joint				2,715			(960)
Ventures accounted for on	6						
an equity basis				(2.005)			46 747
Group (Surplus) or Deficit (Surplus) or deficit on				(2,005)			16,747
revaluation of non-current assets				(726)			(29,756)
(Surplus)/Deficit on revaluation of available for sale financial assets at fair value through Other Comprehensive Income and Expenditure				(1,200)			700
Actuarial gains/losses on pension assets/liabilities				(8,179)			(31,660)
Other Comprehensive Income and Expenditure				(10,105)			(60,716)
Total Comprehensive Income and Expenditure (Surplus)/Deficit				(12,110)			(43,969)

#### Group Balance Sheet as at 31 March 2025

The Balance Sheet shows the value as at the Balance Sheet date of the assets and liabilities recognised by the group. The net assets of the group (assets less liabilities) are matched by the reserves held by the group. Group Reserves have three categories of underlying other reserves. The first category is usable reserves, the second category is those that the authority is not able to use to provide services and the final category is the group's share in the reserves of its consolidated subsidiaries and associate. Further details relating to these categories can be found within the Council's notes to the core financial statements.

Property, Plant & Equipment Heritage Assets Investment Property Intangible Assets	£000           467,843           957           24,690           355	£000 491,631 970
Heritage Assets Investment Property	957 24,690	970
Investment Property	24,690	
		22,000
Intangible Assets	355	23,008
✓		258
Right of Use Assets	0	586
Long Term Investments	3,800	7,352
Long Term Debtors	5,776	184,602
Other Long Term Assets	151,242	5,581
Investments in associates and joint ventures	1,963	1,213
Long Term Assets	656,626	715,201
Short Term Investments	256,669	249,136
Inventories	3,667	3,920
Short Term Debtors	17,443	25,234
Cash and Cash Equivalents	12,425	12,952
Assets held for sale	270	630
Current Assets	290,474	291,872
Short Term Borrowing	5,504	10,638
Short Term Creditors	32,920	39,390
Right of Use Assets – Lease Liability	0	132
Current Liabilities	38,424	50,160
Provisions	40,477	41,341
Long Term Borrowing	40,000	40,000
Right of Use Assets – Lease Liability	0	501
Long Term Liabilities	80,477	81,842
Net Assets	828,199	875,071
Group Reserves	828,199	875,071
Total Reserves	828,199	875,071

The unaudited accounts were issued on 30 June 2025.

#### Gareth Waterson, BAcc., CA

Corporate Director of Enterprise and Sustainable Regeneration 30 June 2025

## Group Cash Flow Statement at 31 March 2025

The Cash Flow Statement shows the changes in cash and cash equivalents of the group during the reporting period. The statement shows how the group generates and uses cash and cash equivalents by classifying cash flows as operating, investing and financing activities. The amount of net cash flows arising from operating activities is a key indicator of the extent to which the operations of the group are funded by way of taxation and grant income or from the recipients of services provided by the group. Investing activities represent the extent to which cash outflows have been made for resources which are intended to contribute to the group's future service delivery. Cash flows arising from financing activities are useful in predicting claims on future cash flows by providers of capital (i.e., borrowing) to the group.

	2023-2024	2024-2025
	£000	£000
Net surplus or (deficit) on the provision of services	2,005	(16,747)
Adjustment to surplus or deficit on the provision of services for non-cash	(19,534)	11,788
movements		
Adjust for items included in the net surplus or deficit on the provision of services	2,793	3,299
that are investing and financing activities		
Net Cash flows from Operating activities	(14,736)	(1,660)
Net Cash flows from Investing Activities	3,993	600
Net Cash flows from Financing Activities	11,261	1,587
Net Cash flows from Taxation	0	0
Net increase or decrease in cash and cash equivalents	518	528
Cash and cash equivalents at the beginning of the reporting period	11,907	12,425
Cash and cash equivalents at the end of the reporting period	12,425	12,952

#### Analysis of Adjustments to Surplus/Deficit on the Provision of Services

	2023-2024	2024-2025
	£000	£000£
Adjustment to surplus or deficit on the provision of services for non-cash movem	ents	
Depreciation	19,342	22,123
Impairment & downward revaluation (& non-sale de-recognition)	(46)	(1,138)
(Increase)/Decrease in Stock	(421)	(254)
(Increase)/Decrease in Debtors	(10,786)	(4,592)
(Increase)/Decrease in Creditors	(902)	5,197
Payments to Pension Fund	(3,630)	(2,197)
Carrying amount of non-current assets sold	340	558
Investment Income not involving movement of cash	(6,518)	4,480
Contributions to Other Reserves/Provisions	(11,570)	(14,240)
Movement in value of investment properties-included above in Impairment &	(5,354)	1,851
downward revaluations (& non-sale de-recognition)		
Tax refund	11	0
	(19,534)	11,788
Adjust for items included in the net surplus or deficit on the provision of		
services that are investing and financing activities		
Purchase of short-term (not considered to be cash equivalents) and long-term	15,894	6,890
investments (includes investments in associates, joint ventures and subsidiaries)		
Proceeds from short-term (not considered to be cash equivalents) and long-term	(13,101)	(3,591)
investments (includes investments in associates, joint ventures and subsidiaries)		
	2,793	3,299

#### **Cash Flow from Investing Activities**

	2023-2024	2024-2025
	£000	£000
Purchase of PP&E, investment property and intangible assets	19,191	17,570
Purchase of Short-Term Investments (not considered to be cash equivalents)	0	0
Purchase of Long-Term Investments	(6,091)	(12,766)
Other Payments for Investing Activities	(338)	2,837
Proceeds from the sale of PP&E, investment property and intangible assets	(281)	(408)
Proceeds from Short Term Investments (considered to be cash equivalents)	(5,346)	761
Proceeds from Long Term Investments	(2,750)	3,441
Capital Grants and Contribution Received	(8,528)	(13,565)
Other Receipts from Investing Activities	150	1,529
Net Cash flows from Investing Activities	(3,993)	(601)

#### **Cash Flow from Financing Activities**

	2023-2024	2024-2025
	£000	£000
Cash receipts from Short- and Long-Term borrowing	0	0
Other Receipts from Financing Activities	(675)	(814)
Repayment of Short- and Long-Term borrowing	(14,972)	(4,971)
Other payments for Financing Activities	4,386	4,198
Net Cash flows from Financing Activities	(11,261)	(1,587)

### Notes to the Financial Statements

#### For the Year Ended 31 March 2025

The notes required for the accounts of Orkney Islands Council itself are disclosed separately in the preceding pages. The following notes provide material additional amounts and details in relation to the other combining entities. The accounting regulations require specific disclosures about the combining entities and the nature of their business.

#### 1. Disclosure of Differences with Main Statement of Accounting Policies

The financial statements in the Group Accounts of Orkney Islands Council are prepared in accordance with the accounting policies set out in the Council's Financial Statement Notes section with the additions and exceptions shown in the following section.

#### Group Income and Expenditure Statement

#### **Retirement Benefits**

In common with Orkney Islands Council, the subsidiaries participate in the Council's Pension Scheme. This is explained within the Council's Financial Statements Notes 32 and 33. The subsidiaries have accounting policies for pensions accounting that are consistent with those of the Council.

#### Value Added Tax

VAT paid by the Pickaquoy Centre Trust is accounted for within "net cost of service" to the extent that it is irrecoverable from H.M. Revenue and Customs.

#### Proceeds from Disposals of Fixed Assets

Profits and losses on the disposal of non-current assets are credited or debited to the Group Income & Expenditure Statement in a separate line. In the case of proceeds for the Council's assets, these are taken to the Usable Capital Receipts Reserve. Amounts in respect of Council assets are appropriated to the Capital Adjustment Account. For the share of proceeds for associates, these are taken instead to the Group.

#### Group Balance Sheet

#### Valuation of Fixed Assets

The basis of valuation across the combining entities is in accordance with International Financial Reporting Standards (IFRS). Operational assets are shown at the lower of net replacement cost or net realisable value in existing use. There are no material inconsistencies with the policies adopted by Orkney Islands Council

#### Stock

Stock is valued at the lower of cost or net realisable value. The difference in valuation methods does not have a material effect on the Group given the levels of stockholdings.

#### 2. Combining Entities

The Subsidiaries have been consolidated on a line-by-line basis. To permit consolidation, the Profit and Loss Accounts of the subsidiary entities have been presented in accordance with the Code of Practice on Local Authority Accounting in the United Kingdom. The following section provides some additional information on the relationship between the Council and each subsidiary. The Council would ensure an orderly winding up of each subsidiary should the businesses cease.

#### **Orkney Ferries Limited**

Orkney Ferries Ltd is a company incorporated in 1961 under the terms of the Companies Acts to provide sea transport to the North and South Isles of Orkney. The Council is the principle shareholder in the company holding all 7,500,000 £1 ordinary shares, representing 100% of the issued share capital. Under accounting standards, the Council has a controlling interest in this company, and it is therefore included in the group accounts as a subsidiary. Councillors hold all 5 seats on the board, with each director entitled to one vote.

The net assets of the company at 31 March 2025 were £8.800M compared to net assets of £7.389M at 31 March 2024. There was a loss of £0.723M before taxation for the period to 31 March 2025 compared to a loss of £0.043M to 31 March 2024. In 2024/25, Orkney Islands Council contributed £15.669M or 82.2% of the company's income. Orkney Ferries is deficit funded, whereby, any surpluses or deficits earned by the Company will be repaid to or recovered from the Council. No dividend payments were due to, or received by, the Council in respect of its investment.

The latest set of audited accounts is for the year to 31 March 2025. Copies of these accounts can be obtained from Orkney Islands Council, School Place, Kirkwall, Orkney, KW15 1NY.

#### Pickaquoy Centre Trust

The Pickaquoy Centre Trust is a charitable trust formed in 1999 and is registered in Scotland. Its principal place of business is The Pickaquoy Centre, Muddisdale Loan, Kirkwall KW15 1LR. The Trust provides leisure facilities within Orkney Islands Council's area to the general public. The objectives of the Trust are to provide facilities for recreation, sport, cultural and other leisure activities for the benefit of the community in Orkney. Any surplus generated by the charity is applied solely to its continuation and development. Councillors hold 5 of the 12 seats on the board, with each trustee entitled to one vote.

In 2024/25, Orkney Islands Council contributed £0.792M or 23.8% of the company's income and its share of the year-end net assets of  $\pounds$ 0.511M (2023/24 net assets of  $\pounds$ 1.288M) is included in the Group Balance Sheet.

The latest set of audited accounts is for the year to 31 March 2025. When available, copies of these accounts can be obtained from The Pickaquoy Centre, Muddisdale Loan, Kirkwall KW15 1LR.

#### Hammars Hill Energy Ltd

Hammars Hill Energy Ltd is a private limited company incorporated in 2006. Its principal activity is that of wind farm developer and electricity generator.

Hammars Hill Energy Ltd is included in the Council's Group Accounts as, although no Council Member sits on the Board of Directors, the Council hold 28% of shares in the company and is therefore classed as "exerting a dominant or significant influence".

The latest set of audited accounts is for the year to 31 December 2024. Copies of these accounts can be obtained from Hammars Hill Energy Ltd, Savisgarth, Evie KW17 2PQ.

The following additional disclosures are required under accounting regulations for Hammars Hill Energy Ltd as the Council's share of the net assets of the Company exceeds 25%.

Council's Share of Hammars Hill Energy Ltd	2023-2024 28.00%	2024-2025 28.00%
	£000	£000
Turnover	749	595
Profit/(Loss) before tax	399	155
Taxation	(128)	(43)
Profit/(Loss) after tax	271	112
Fixed Assets	713	648
Current Assets	731	903
Liabilities due within one year	(221)	(221)
Liabilities due after one year or more	(132)	(132)
Net Assets/Liabilities	1,091	1,198
Contingent Liabilities	None	None
Capital Commitments	None	None

#### Orkney Integration Joint Board

The Orkney Integration Joint Board was established as a body corporate by order of Scottish Ministers with effect from 6 February 2016. The main purpose of the OIJB is to plan, resource and oversee the delivery of high-quality health and social care services for and with the people of Orkney. The Council and the NHS are jointly accountable for the delivery of services by the OIJB; however, there is no role for either Party to independently sanction or veto decisions of the OIJB. The OIJB has therefore been included in the Group Accounts using the equity method.

The OIJB Financial Statements have been prepared to show transactions occurring between 1 April 2024 to 31 March 2025. The expenditure was £81.707M and the income was £82.278M resulting in net surplus of £0.571M. The balance sheet consisted of short-term debtors of £3.286M and short-term creditors of £Nil, with total reserves of £3.286M. This surplus has been classed as earmarked balances and accounted for on a 50% equity basis by OIC. This means a total of £1.643M has been included in the total reserves of the Group Accounts.

The latest set of audited accounts is for the year to 31 March 2025. Copies of these accounts can be obtained from Orkney Islands Council, School Place, Kirkwall, Orkney, KW15 1NY.

#### **Orkney Research and Innovation Campus**

Orkney Islands Council entered into a Limited Liability Partnership with Highlands and Islands Enterprise to establish the Orkney Research and Innovation Campus (ORIC). The partnership was established on 26 March 2018 and is included in the Group Accounts as at 31 March 2024 as a "joint venture" under IFRS11. IFRS11 defines a joint venture as "a business arrangement in which two or more parties agree to pool their resources for the purpose of accomplishing a specific task".

The net assets included in the Group Accounts as at 31 March 2024 were £1.745M. The total investment in ORIC up to 31 March 2024 £4.171M.

During 2024/25 the Council agreed to divest its interest in ORIC to enable Highlands and Islands Enterprise to take full control of the venture. At the point of sale the Council had invested  $\pounds4.371M$  in the joint venture. The sale resulted in a cash receipt of  $\pounds0.842M$  and a loss on disposal of  $\pounds3.529M$ . However, it should be noted that  $\pounds3.298M$  of the investment had previously been provided for in the Council's financial statements.

#### 3. Financial Impact of Consolidation

The effect of inclusion of the above bodies on the Group Balance Sheet is to increase both Reserves and Net Assets by £9.491M representing the Council's share of the net liabilities in these entities.

#### 4. Non-Material Interest in Subsidiaries, Associates and Joint Committees

The following bodies have not been consolidated into the group accounts as they are considered immaterial to the understanding of the accounts or where the Council does not exert a dominant or significant influence on the Company.

Name of considered entity	Reason for exclusion from Group Accounts	
Orknow Chaosa Company Limited	The Council does not exert a dominant or significant influence on	
Orkney Cheese Company Limited	the Company.	
Orkney Islands Property Development	The Council does not exert a dominant or significant influence on	
Limited	the Company.	
Orkney and Shetland Valuation Joint	Not material to Group Accounts	
Board		
Common Good Fund	Not material to Group Accounts	
Weyland Farms Limited	Not material to Group Accounts	
HiTrans	Not material to Group Accounts	
Charitable Trusts	Not material to Group Accounts	
SEEMIS Limited Liability Partnership	Not material to Group Accounts	
Community Co-ops	Not material to Group Accounts	

#### 5. Surplus/Deficit on Continuing Operations of Subsidiaries

The inclusion of Orkney Ferries Limited and the Pickaquoy Centre Trust had the following effect on the Authority's Services income and expenditure, accounted for under generally accepted accounting practices is presented more fully in the Comprehensive Income and Expenditure Statement.

	2023-2024			2024-2025		
	£000	£000	£000	£000	£000	£000
				Expend		
	Expenditure	Income	Net	iture	Income	Net
Roads and Transportation	2,957	(2,869)	88	4,155	(3,403)	752
Cultural, environmental, regulatory and	2,973	(2,839)	134	3,330	(3,285)	45
planning services						
Total	5,930	(5,708)	222	7,485	(6,688)	797

#### 6. Share of Operating Results of Associates and Joint Ventures

	2023-2024	2024-2025
	Net (Income) / Expenditure £000	Net (Income) / Expenditure £000
Associate and Joint Venture accounted for on an equity basis	2,715	(960)
Total	2,715	(960)

#### 7. Financing and Investment Income and Expenditure Attributable to Group Entities

The inclusion of Orkney Ferries Limited and the Pickaquoy Centre Trust had the following effect on the service analysis as set out in the single entity Comprehensive Income and Expenditure Statement.

	2023-2024	2024-2025
Subsidiaries	£000	£000
Interest Expense	0	0
Interest Income	(45)	(28)
Pension Interest	(29)	(11)
Total Group Entities	(74)	(39)

# 8. Reconciliation of the Deficit / (Surplus) on the Authority's single entity Income and Expenditure Statement to the Group Income and Expenditure Statement deficit / (surplus).

	2023-2024	2024-2025
	£000	£000
Deficit/(Surplus) for the year on the Authority Income and	(13,455)	(39,812)
Expenditure Statement		
Deficit/(Surplus) for the year attributable to group entities	1,345	(4,157)
Deficit/(Surplus) for the year on the Group Income and Expenditure	(12,110)	(43,969)
Statement		

#### 9. Pension Costs

Orkney Islands Council, Orkney Ferries Limited and the Pickaquoy Centre Trust are members of the Local Government Pension Scheme – a defined benefit scheme that offers retirement benefits to employees under the terms and conditions of employment. Although these benefits will not actually be payable until employees retire, the group has a commitment to make the payments that need to be disclosed at the time employees earn their future entitlement. The net liability of the Council and its subsidiaries is detailed below.

	2023-2024			2024-2025
	Total	Council	<b>Group Entities</b>	Total
	£000	£000	£000	£000
Fair Value of Employer Assets	(526,715)	(483,994)	(37,368)	(521,362)
Present value of funded liabilities	375,473	309,736	27,024	336,760
Net (under)/overfunding in Funded Plans	(151,242)	(174,258)	(10,344)	(184,602)
Present value of unfunded liabilities	0	0	0	0
Net (asset)/liability	(151,242)	(174,258)	(10,344)	(184,602)

#### **10. Other Pension Costs**

A number of employees of Orkney Islands Council and Orkney Ferries Limited are not members of the Council's pension scheme. Most of them participate in one of the Merchant Navy Pension Funds.

#### **Ensign Retirement Plan**

Some employees of Orkney Ferries Ltd and of the Council contribute to this defined contribution pension plan. Contribution rates of 10% and 20% of pensionable salary are payable by employees and employers, respectively. Contributions payable in the year amounted to  $\pounds 56,223$  (2023-24:  $\pounds 48,567$ ).

#### Merchant Navy Officers Pension Fund (MNOPF)

The MNOPF is closed to new members and closed to future accrual from 31 March 2016 when contributing members were transferred to the Ensign Retirement Plan (for the MNOPF). The MNOPF is a multi-employer defined-benefit scheme and the Council is unable to identify its share of the underlying assets and liabilities. As at the last full valuation March 2024 the Fund had a deficit of £11M which was a decline from the 2021 surplus position of £58M. The Trustees and the Participating Employers agreed no deficit-repair contributions will be levied, as the shortfall is expected to be recovered from investment returns under the 2025 Recovery Plan.

The Trustee must carry out a full actuarial valuation at least every three years to assess the scheme's funding level. The next MNOPF Actuarial Valuation will refer to the three-year period ending 31 March 2027; in the interim, annual funding updates will continue (next due 31 March 2026).

#### Merchant Navy Rating Pension Fund (MNRPF)

Certain employees may qualify for membership of the MNRPF, a defined-benefit scheme that closed to future accrual on 31 May 2001. Employers continue to pay 2 % of pensionable salary to fund revaluation of deferred benefits. It is a multiple employer scheme and the group is unable to identify its share of the underlying assets and liabilities. As at the last full valuation in March 2023, the MNRPF had a deficit of £152M, and this has been updated on 10 June 2024 to a deficit of £24M. The Trustees of the fund have requested additional deficit contributions to be made.

The next formal valuation will be as at 31 March 2026. Annual progress reports will continue to be obtained each spring.

## **Glossary of Terms**

#### **AAA Fitch Rating**

Highest credit quality - 'AAA' ratings denote the lowest expectation of credit risk. They are assigned only in case of exceptionally strong capacity for timely payment of financial commitments. This capacity is highly unlikely to be adversely affected by foreseeable events.

#### AA Fitch Rating

Very high credit quality - 'AA' ratings denote a very low expectation of credit risk. They indicate very strong capacity for timely payment of financial commitments. This capacity is not significantly vulnerable to foreseeable events.

#### A Fitch Rating

High credit quality - 'A' ratings denote a low expectation of credit risk. The capacity for timely payment of financial commitments is considered strong. This capacity may, nevertheless, be more vulnerable to changes in circumstances or in economic conditions than is the case for higher ratings.

#### Accounting Period

The period of time covered by the accounts, normally a period of twelve months commencing on 1 April. The end of the accounting period is the Balance Sheet date.

#### Accruals

Sums included in the final accounts to recognise revenue and capital income and expenditure earned or incurred in the financial year, but for which actual payment had not been received or made as at 31 March.

#### **Actuarial Gains and Losses**

For a defined benefit pension scheme, the changes in actuarial surpluses or deficits that arise because:

- Events have not coincided with the actuarial assumptions made for the last valuation (experience gains and losses); or
- The actuarial assumptions have changed.

#### Asset

An item having value to the authority in monetary terms. Assets are categorised as either current or non-current.

- A current asset will be consumed or cease to have material value within the next financial year (e.g., cash and stock).
- A non-current asset provides benefits to the Authority and to the services it provides for a period of more than one year and may be tangible e.g., a community centre, or intangible, e.g., computer software licences.

#### Audit of Accounts

An independent examination of the Authority's financial affairs.

#### Balance Sheet

A statement of the recorded assets, liabilities and other balances at the end of the accounting period.

#### Borrowing

Using cash provided by another party to pay for expenditure, on the basis of an agreement to repay the cash at a future point, usually incurring additional interest charges over and above the original amount.

#### Budget

The forecast of net revenue and capital expenditure over the accounting period.

#### Capital Expenditure

Expenditure on the acquisition of a fixed asset, which will be used in providing services beyond the current accounting period, or expenditure which adds to and not merely maintains the value of an existing fixed asset.

#### Capital Financing

Funds raised to pay for capital expenditure. There are various methods of financing capital expenditure including borrowing, leasing, direct revenue financing, usable capital receipts, capital grants, capital contributions, revenue reserves and earmarked balances.

#### **Capital Programme**

The capital schemes the Authority intends to carry out over a specific period of time.

#### **Capital Receipt**

The proceeds from the disposal of land or other fixed assets. Proportions of capital receipts can be used to finance new capital expenditure, within rules set down by the government but they cannot be used to finance revenue expenditure.

#### Claw-Back

Where average council house rents are set higher than the government's prescribed average limit rent, used in the calculation of rent rebates, the percentage difference reduces the amount of rent rebate subsidy due to the authority, i.e., it is "clawed-back" by the government.

#### CIPFA

The Chartered Institute of Public Finance and Accountancy

#### **Collection Fund**

A separate fund that records the income and expenditure relating to Council Tax and non-domestic rates.

#### Community Assets

Assets that the Authority intends to hold in perpetuity, that have no determinable useful life and that may have restrictions on their disposal. Examples of community assets are parks and historical buildings.

#### **Comprehensive Income and Expenditure Statement**

The account of the Authority that reports the net cost for the year of the functions for which it is responsible and demonstrates how that cost has been financed from precepts, grants and other income.

#### Consistency

The concept that the accounting treatment of like items within an accounting period and from one period to the next are the same.

#### **Contingent Asset**

A contingent asset is a possible asset arising from past events whose existence will be confirmed only by the occurrence of one or more uncertain future events not wholly within the Authority's accounts.

#### Contingent Liability

A contingent liability is either:

- A possible obligation arising from past events whose existence will be confirmed only by the
  occurrence of one or more uncertain future events not wholly within the Authority's control; or
- A present obligation arising from past events where it is not probable that a transfer of economic benefits will be required, or the amount of the obligation cannot be measured with sufficient reliability.

#### **Corporate and Democratic Core**

The corporate and democratic core comprises all activities that local authorities engage in specifically because they are elected, multi-purpose authorities. The cost of these activities is thus over and above those which would be incurred by a series of independent single purpose, nominated bodies managing the same services. There is therefore no logical basis for apportioning these costs to services.

#### Creditor

Amount owed by the Authority for work done, goods received, or services rendered within the accounting period, but for which payment has not been made by the end of that accounting period.

#### **Current Service Cost (Pensions)**

The increase in the present value of a defined benefits pension scheme's liabilities, expected to arise from employee service in the current period.

#### Debtor

Amount owed to the Authority for works done, goods received, or services rendered within the accounting period, but for which payment has not been received by the end of that accounting period.

#### **Defined Benefit Pension Scheme**

Pension schemes in which the benefits received by the participants are independent of the contributions paid and are not directly related to the investments of the scheme.

#### Depreciation

The measure of the cost of wearing out, consumption or other reduction in the useful economic life of the Authority's fixed assets during the accounting period, whether from use, the passage of time or obsolescence through technical or other changes.

#### **Discretionary Benefits (Pensions)**

Retirement benefits, which the employer has no legal, contractual or constructive obligation to award and are awarded under the Authority's discretionary powers such as the Local Government (Discretionary Payments) Regulations 1996.

#### Equity

The Authority's value of total assets less total liabilities.

#### **Events after the Balance Sheet Date**

Events after the Balance Sheet date are those events, favourable or unfavourable, that occur between the Balance Sheet date and the date when the Statement of Accounts is authorised for issue.

#### Expected Return on Pension Assets

For a funded defined benefit scheme, this is the average rate of return, including both income and changes in fair value but net of scheme expenses, which is expected over the remaining life of the related obligation on the actual assets held by the scheme.

#### Fair Value

The fair value of an asset is the price at which it could be exchanged in an arm's length transaction.

#### Finance Lease

A lease that transfers substantially all of the risks and rewards of ownership of a fixed asset to the lessee.

#### **Going Concern**

The concept that the Annual Accounts is prepared on the assumption that the Authority will continue in operational existence for the foreseeable future.

#### **Government Grants**

Grants made by the government towards either revenue or capital expenditure in return for past or future compliance with certain conditions relating to the activities of the Authority. These grants may be specific to a particular scheme or may support the revenue spend of the Authority in general.

#### Housing Benefits

A system of financial assistance to individuals towards certain housing costs administered by authorities and subsidised by central government.

#### Housing Revenue Account (HRA)

A separate account to the General Fund, which includes the income and expenditure arising from the provision of housing accommodation by the Authority.

#### Impairment

A reduction in the value of a fixed asset to below its recoverable amount, the higher of the asset's fair value less costs to sell and its value in use.

#### Infrastructure Assets

Fixed assets belonging to the Authority that cannot be transferred or sold, on which expenditure is only recoverable by the continued use of the asset created. Examples are highways, footpaths and bridges.

#### Intangible Assets

An intangible (non-physical) item may be defined as an asset when access to the future economic benefits it represents is controlled by the reporting entity. This Authority's intangible assets comprise computer software licences.

#### Interest Cost (Pensions)

For a defined benefit scheme, the expected increase during the period of the present value of the scheme liabilities because the benefits are one period closer to settlement.

#### Investments (Pension Fund)

The investments of the Pension Fund will be accounted for in the statements of that fund. However, authorities are also required to disclose, as part of the disclosure requirements relating to retirement benefits, the attributable share of the pension scheme assets associated with their underlying obligations.

#### Liability

A liability is where the Authority owes payment to an individual or another organisation.

- A current liability is an amount which will become payable or could be called in within the next accounting period, e.g., creditors or cash overdrawn.
- A deferred liability is an amount which by arrangement is payable beyond the next year at some point in the future or to be paid off by an annual sum over a period of time.

#### Liquid Resources

Current asset investments that are readily disposable by the Authority without disrupting its business and are either:

- Readily convertible to known amounts of cash at or close to the carrying amount; or
- Traded in an active market

#### Long-Term Contract

A contract entered into for the design, manufacture or construction of a single substantial asset or the provision of a service (or a combination of assets or services which together constitute a single project), where the time taken to substantially complete the contract is such that the contract activity falls into more than one accounting period.

#### Materiality

The concept that the Annual Accounts should include all amounts which, if omitted, or mis-stated, could be expected to lead to a distortion of the financial statements and ultimately mislead a user of the accounts.

#### Minimum Revenue Provision (MRP)

The minimum amount which must be charged to the revenue account each year in order to provide for the repayment of loans and other amounts borrowed by the Authority.

#### Net Book Value

The amount at which fixed assets are included in the Balance Sheet, i.e., their historical costs or current value less the cumulative amounts provided for depreciation.

#### Net Debt

The Authority's borrowings less cash and liquid resources.

#### **Non-Distributed Costs**

These are overheads for which no user now benefits and as such are not apportioned to services.

#### Non-Domestic Rates (NDR)

The Non-Domestic Rate is a levy on businesses, based on a national rate in the pound set by central government and multiplied by the assessed rateable value of the premises they occupy. In England it is collected by the Authority on behalf of itself, central government and major preceptors. In Scotland it is collected by the Authority on behalf of central government and then redistributed back to support the cost of services.

#### **Non-Operational Assets**

Fixed assets held by the Authority but not directly occupied, used or consumed in the delivery of services. Examples are investment properties, assets under construction or assets surplus to requirements pending sale or redevelopment.

#### **Operating Lease**

A lease where the ownership of the fixed asset remains with the lessor.

#### **Operational Assets**

Fixed assets held and occupied, used or consumed by the Authority in the pursuit of its strategy and in the direct delivery of those services for which it has either a statutory or discretionary responsibility.

#### Past Service Cost (Pensions)

For a defined benefit pension scheme, the increase in the present value of the scheme liabilities related to employee service in prior periods arising in the current period as a result of the introduction of, or improvement to retirement benefits.

#### Pension Scheme Liabilities

The liabilities of a defined benefit pension scheme for outgoings due after the valuation date. Scheme liabilities measured during the projected unit method reflect the benefits that the employer is committed to provide for service up to the valuation date.

#### Precept

The levy made by precepting authorities by billing authorities, requiring the latter to collect income from Council Tax on their behalf.

#### **Prior Year Adjustment**

Material adjustments applicable to previous years arising from changes in accounting policies or from the correction of fundamental errors. This does not include normal recurring corrections or adjustments of accounting estimates made in prior years.

#### Provision

An amount put aside in the accounts for future liabilities or losses which are certain or very likely to occur but the amounts or dates of when they will arise are uncertain.

#### Public Works Loan Board (PWLB)

A Central Government Agency, which provides loans for one year and above to authorities at interest rates only slightly higher than those at which the government can borrow itself.

#### **Rateable Value**

The annual assumed rental of a hereditament, which is used for National Non-Domestic Rate purposes.

#### **Related Parties**

There is a detailed definition of related parties in FRS 8. For the Council's purposes related parties are deemed to include the Authority's members, the Chief Executive, its Directors and their close family and household members.

#### **Related Party Transactions**

The Statement of Recommended Practice requires the disclosure of any material transactions between the Authority and related parties to ensure that stakeholders are aware when these transactions occur and the amount and implications of such.

#### Remuneration

All sums paid to or receivable by an employee and sums due by way of expenses allowances (as far as those sums are chargeable to UK income tax) and the money value of any other benefits received, other than in cash. Pension contributions payable by the employer are excluded.

#### Reserves

The accumulation of surpluses, deficits and appropriations over past years. Reserves of a revenue nature are available and can be spent or earmarked at the discretion of the Authority. Some capital reserves such as the fixed asset restatement account cannot be used to meet current expenditure.

#### **Residual Value**

The net realisable value of an asset at the end of its useful life.

#### **Retirement Benefits**

All forms of consideration given by an employer in exchange for services rendered by employees that are payable after the completion of employment.

#### **Revenue Expenditure**

The day-to-day expenses of providing services.

#### Revenue Expenditure Capitalised Under Statute (REFCUS)

Expenditure which ordinarily would be revenue but is statutorily defined as capital. Examples of REFCUS include grants of a capital nature to voluntary organisations and back pay expenditure capitalised under Secretary of State Direction.

#### **Revenue Support Grant**

A grant paid by Central Government to authorities, contributing towards the general cost of their services.

#### Stocks

Items of raw materials and stores an authority has procured and holds in expectation of future use. Examples are consumable stores, raw materials and products and services in intermediate stages of completion.

#### **Temporary Borrowing**

Money borrowed for a period of less than one year.

#### **Trust Funds**

Funds administered by the Authority for such purposes as prizes, charities, specific projects and on behalf of minors.

#### Useful Economic Life (UEL)

The period over which the Authority will derive benefits from the use of a fixed asset.



Finance Services, School Place, Kirkwall, Orkney, KW15 1NY Telephone: 01856 873535 Fax: 01856 876158 www.orkney.gov.uk